CUSTOMER SERVICE IS OUR GOAL



Partnering with you in the dairy industry.

888-880-3933

3772 East Newport Road, Gordonville, PA 17529 OPEN: Monday - Friday 7:30am - 4:30pm est

Phone: 717-768-7560

www.ezmilking.com

Fax: 877-204-7628

Milking Equipment



Partnering with you in the dairy industry.

PRODUCT DISCLAIMER - 2024

This catalog is a listing of E-Zee's NEW, and some REBUILT, items. NOTICE: The majority of new items are replacements or copies of original products. In most cases they will be identified with the word "replacement." Some rebuilt items use some of our replacement parts. These replacements are not original to the manufacturer and have not been licensed by, recommended by, or endorsed by the manufacturer. All trademarks and service marks are the property of their respective owners.

E-Zee Milking Equipment, LLC is not an authorized dealer or representative for DeLaval®, Conewango®, Universal®, Germania®, Westfalia®, Surge®, IBA®, Bou-Matic®, Thomsen® and Mueller®. *DeLaval®, Universal®, and Germania® are registered trademarks of DeLaval Inc.

** Surge® and Westfalia® are registered trademarks of GEA Westfalia-Surge Inc.
***Bou-Matic® is a registered trademark of Bou-Matic LLC. IBA® is a registered trademark of IBA, Inc. Thomsen® a registered trademark of Thomsen. Mueller® is a registered trademark of Paul Mueller Company.

RETURNED GOODS

All returned items need to have a copy of the invoice, from when the items were originally purchased, and a completed RMA form, *see page 146*. Items returned *within 2 months* from the invoice date and in new condition, will not have a restocking charge applied. Anything returned from *2-6 months there is a 10%* restocking charge, *6 months - 1 year 20%, over 1 year 50%*. E-Zee will not be responsible for any shipping costs on incorrect orders that were placed *without* our part number.

TERMS

Our terms are net 30 days with approved credit. If you cannot supply us with a good credit history, your order will either have to be sent COD, or paid with a credit card before it is shipped. Credit card fees may apply.

WARRANTIES

E-Zee's warranty covers all material and workmanship defects at the time of the sale. A 1 year warranty applies to most new products, 18 months on all new circuit boards, from date of sale, and 30 days on used equipment, unless otherwise noted DISCLAIMER OF WARRANTIES: THE PRODUCTS ARE SOLD WITH NO WARRANTY OF FITNESS FOR A PARTICULAR PURPOSE AND NO WARRANTY OF MERCHANTABILITY - THERE ARE NO OTHER WARRANTIES (WHETHER EXPRESS OR IMPLIED) OF ANY KIND other than E-Zee's obligation to either replace the defective product(s), or issue a full credit for any defective product that is received by E-Zee Milking Equipment, LLC at 3772 East Newport Road, Gordonville, PA 17529 or any of our E-Zee locations, and accompanied by a copy of the original invoice. If any product is not capable of replacement (as E-Zee in its sole discretion may determine), E-Zee will issue a full credit for that product's actual purchase price (not including shipping and handling costs, if any) to the purchasing customer. E-Zee is not responsible for any extra labor charges, that you may incur, on any warranty work. We will not be responsible for any damages, loss, expenses incurred or any other consequential damages, of any kind, that arise from misuse or the inability to use or install any of our products correctly. All products are sold with the understanding that the end user will test these products in actual use and determine the adaptability of their intended use.

ORDERING/SHIPPING/PRICING

We will try to ship all orders the same day we receive them, providing we receive them by 12:00 Noon (EST), or if it requires air shipping, or if you ask us to prioritize an order that is urgent. Any special orders or orders without part numbers may need at least one extra day to process. *See page 145 for our order form.*

NOTE: Prices are subject to change without notice.

PLEASE NOTE:

Regular orders that are under \$35.00 are subject to a \$5.00 handling charge. Drop shipped orders that are under \$50.00 are subject to a \$5.00 handling charge

Watch for the little *blue ovals* that will direct you to an illustration in the back.



And look for our "E-ZEE Milking Logo" throughout the catalog, for the items we are making in-house.

Main Sales Division / Takeoff Division	888-880-3933
Pump Division – <i>John Lapp</i>	888-304-6276
Circuit Board Repairs – <i>Omar Esh</i>	888-768-3928
Receivers & Stainless Welding - Dustin Snyder	800-768-0887

Replacement Claws & Parts for Flo Star®

Illust

Complete Flo Star® Claws Vented – Udel

14391	5⁄8″ ID	Standard claw	with valve
14392	5⁄8″ ID	Standard claw	without valve
14393	5⁄8″ ID	Classic claw	with valve
14394	5⁄8″ ID	Classic claw	without valve

Complete Flo Star® Claws Non-Vented – Udel

14395	5⁄%″ ID	Standard claw	with valve
14396	5⁄8″ ID	Standard claw	without valve
14397	5⁄8″ ID	Classic claw	with valve
14398	5⁄8″ ID	Classic claw	without valve

Udel Claw Tops

14429	Standard top, <u>vented</u>
14430	Standard top, <u>non vented</u>
14451	Classic top, <u>vented</u>
14450	Classic top, <u>non vented</u>

Flo Star[®] Bases

14425	Claw base with valve hole
14426	Claw base without valve hole

Original Flo Star® Claw Parts

04048	Claw top, MAX, <i>non vent, (BM #8512527)</i>
04049	Claw top, MAX, <i>vented, (BM #8512527)</i>

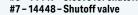
Rubber Parts

14440	Bowl gasket	
14431	Top seal for <u>Standard</u> claw	
14437	Top seal for <u><i>Classic</i></u> claw	The second
14448	Shutoff valve	
14445	Shutoff clip	14414
14405	N/S small center seal, with insert	
14406	Small o-ring for bumper shaft	
14414	Bumper for <u>Classic</u> claw	
14415	Bumper for <u>Standard</u> claw	

Miscellaneous Claw Parts

14402	Nut, <i>for valve</i>	(9)
14449	Valve handle	14412
14403	Washer, <i>for claw valve</i>	14412
14409	Spring, <i>for valve</i>	0
14410	Stainless top knob	
14411	Star lock washer, for top knob	
14412	Stainless L hanger	
14447	Sleeve	14435
14435	Stainless CIP hanger, L bracket	14400
		- U

Valve Kit 14443 Valve kit for Flo-Star® #6 **INCLUDES:** #1 - 14449 - Valve handle #2 – 14402 – Nut #1 #3 - 14403 - Washer #4 - 14409 - Spring #5 – 14445 – Shut off clip #6 – 14447 – Sleeve for shutoff





tratio	on pg. 149	Co	mplete Flo Sta	r® Claws Vented – Radel
	14381	5⁄8″ ID	Standard claw	with valve
	14382	%″ ID	Standard claw	without valve
	14383	%″ ID	Classic claw	with valve
	14384	5⁄%″ ID	Classic claw	without valve
Complete Flo Star® Claws Non-Vented – Radel				
	14385	5⁄%″ ID	Standard claw	with valve

14385	%" ID	Standard claw	with valve
14386	%″ ID	Standard claw	without valve
14387	%″ ID	Classic claw	with valve
14388	5%" ID	Classic claw	without valve

Radel Claw Tops

14463	Standard top, vented
14461	Standard top, non vented
14467	Classic top, vented
14465	Classic top, non vented



New Style Claw Kits

N/S Kits include rubber seal & Insert Kits will work for both Classic and the Standard claws

14421 6 Piece N/S claw kit, for claw without valve and All Flo Star® Max claws

	INCLUDES: #1 - 14405 - Rubber seal with insert #2 - 14440 - Bowl gasket #3 - 14431 - Top seal for standard #4 - 14437 - Top seal for classic #5 - 14406 - Silicone o-ring #6 - 14411 - Star washer for hanger	#2 #1 © © 0	
14420	9 Piece N/S claw kit, for claw with valve	#6 #5	
	INCLUDES: #1 - 14405 - Rubber seal with insert #2 - 14440 - Bowl gasket		0
	#3 – 14431 – Top seal for standard #4 – 14437 – Top seal for classic	#4 #8	l
	#5 – 14406 – Silicone o-ring #6 – 14449 – Star washer for hanger		
	#7 - 14445 - Shut off clip #8 - 14409 - Spring #9 - 14448 - Shutoff valve		

Phone: 888-880-3933

				3000	c Claws with Rade	Bow	/			Illustration pg. 148
Comple	ete Clav	vs ve	ented, (without valves		Con	iplete C	law	s vente	d, with valves
	Twin	x	Air	Stainless Air Chamber			Twin	x	Air	Stainless Air Chamber
13304	⁹ /32"	Х	⁹ /32"	Side to side		14326	%32 "	Х	⁹ /32"	Side to side
13305	⁹ /32"	Х	⁹ /32"	Back to front		14327	%32 "	Х	⁹ /32"	Back to front
13306	3/8"	х	1/4"	Back to front		14328	3⁄8"	х	1⁄4"	Back to front
13307	3/8"	х	9/32"	Back to front	- Inn	14329	3⁄8"	х	%2 [°]	Back to front
13314	1/4"	х	1/4"	Back to front		14333	1⁄4"	х	1⁄4"	Back to front
	Twin	x	Air	Plastic Air Chamber			Twin	x	Air	Plastic Air Chamber
13300	⁹ /32 ["]	Х	⁹ /32″	Side to side		14300	⁹ /32"	Х	%32 ["]	Side to side
13312	%32"	х	9⁄32″	Back to front		14331	⁹ /32"	х	%2 [°]	Back to front

To order a claw with a non-vented top, just add **-NV** to the part # – for example: **13304-NV**

300e Claws with Radel Bowl

Complete Claws vented, without valves

	Twin	X	Air	Stainless Air Chamber
14201	9/ ₃₂ "	х	⁹ /32"	Side to side
14202	9/ ₃₂ "	х	⁹ /32"	Back to front
14203	3⁄8"	х	1⁄4"	Back to front
14204	3⁄8"	х	⁹ /32"	Back to front
14206	1⁄4"	Х	1⁄4"	Back to front
	Twin	x	Air	Plastic Air Chamber
14200	9/ ₃₂ "	х	⁹ /32"	Side to side
14205	9/32"	x	9/32"	Back to front



Complete Claws vented, with valves

	Twin	X	Air	Stainless Air Chamber
14254	9⁄32"	Х	9⁄32"	Side to side
14259	9⁄32"	Х	9⁄32"	Back to front
14255	3⁄8"	Х	1/4"	Back to front
14256	3⁄8"	Х	9⁄32"	Back to front
14258	1⁄4"	х	1⁄4"	Back to front
	Twin	x	Air	Plastic Air Chamber
14253	9⁄32"	х	%2 [°]	Side to side
14257	9/32"	х	9/32"	Back to front

To order a claw with a non-vented top, just add **-NV** to the part # – for example: **14201-NV**

Air Chambers, ONLY For 300cc & 300e

	Twin	X	Air	Stainless Air Chamber
14320	⁹ /32"	х	⁹ /32"	Side to side
14324	⁹ /32"	х	⁹ /32"	Back to front
14321	3⁄8"	х	⁹ /32"	Back to front
14323	3⁄8"	х	1⁄4"	Back to front
14336	1⁄4"	х	1⁄4"	Back to front
14337	⁹ /32"	Х	1⁄4" *air tu	Back to front* bes parallel with milk nipples

	Twin	X	Air	Plastic Air Chamber
14309	⁹ /32"	х	⁹ /32"	Side to side
14335	⁹ /32"	х	⁹ /32"	Back to front



Bowls, ONLY - For 300cc & 300e

13350	Bowl,	(Radel),	without valve
-------	-------	----------	---------------

14350 Bowl, (Radel), with valve

Bowl Kits - For 300cc & 300e

Kit, without valve
INCLUDES: Radel bowl, bowl gasket, small center seal, & rubber bumper
Kit, with valve
INCLUDES: Radel bowl, bowl gasket, small center seal, rubber bumper, shutoff valve & shutoff clip

Stainless Top Hanger with Hook

The Kleen Flo® claws are also available with the Surge® style hooks. To order claws with the hooks use the

regular part # plus **#14347.**

Also add \$14 to the cost of the claw.

If ordering separately order part 14346



CLAWS & ACCESSORIES

Phone: 888-880-3933

CLAWS & ACCESSORIES Replacement Parts for 300cc & 300e Claws

Claw Top Kits – For 300cc



with Plastic Air Chamber – specify size and style needed

13319 Top kit, for claw without valve14319 Top kit, for claw with valve

with <u>Stainless</u> Air Chamber – specify size and style needed

13320 Top kit, for claw without valve

14349 Top kit, for claw with valve



13319-1Top kit, for claw without valve14319-1Top kit, for claw with valve

with <u>Stainless</u> Air Chamber – specify size and style needed

13320-1	Top kit, for claw without valve	
14349-1	Top kit, for claw with valve	

Claw Bowl Kits – For 300cc & 300e



with PlasticAir Chamberspecify size and style needed13374Bowl kit, for claw without valve hole14372Bowl kit, for claw with valve hole

with <u>Stainless</u> Air Chamber specify size and style needed

13370 Bowl kit, for claw without valve **14370** Bowl kit, for claw with valve

Rubber Parts Kits – For 300cc & 300e



Miscellaneous Parts For 300cc & 300e

14315 Stainless top vented, for 300cc
14340 Stainless top non vented, for 300cc
14316 Stainless top vented, for 300E
14314 Stainless top non vented, for 300E
14346 Stainless top hanger, with hook, for 300cc
14312 Stainless top bracket, with loop, for 300cc
14313 Black plastic nut
14304 Bolt holder, for shut off
13308 Bolt, for claw without valve
14308 Bolt. for claw with valve



14318	Stainless flat tab, <i>for bolt holder</i>
14302	Shut off clip
14306	Rubber bumper
14307	Small aray center aasket

- **14307** Small gray center gasket
- **14325** Stainless top bracket w/o loop, shorter profile, *for 300cc*
- **14352** Black rubber shut off valve
- **14351** Gray shut off valve
- **14322** Light weight claw hanger, *for 300cc*
- 14343 Lock washer, for 300cc claw
- 14344 Stainless CIP bracket



Phone: 888-880-3933

Replacement Claws and Parts for DeLaval[®] CLAWS & ACCESSORIES





10862



Super Lite Claws

10876 Complete claw <u>with valve</u> & with 10895 bowl

10875 Complete claw *without valve* & with 10894 bowl

10887 Claw top kit – *less bowl (air chamber, gaskets, hanger and screws*

Parts For Original Super & Super Lite Claws

10873	Bowl gasket, for original Super claw
10881	Bumper, for Super claw
10884	Air chamber, for Super Lite claw
10899	Gasket, for Super Lite air chamber
10885	Top stainless hanger with loop, for Super Lite
10883	Screw, for Super Lite claw top
10882	Clear plastic vent, for Super claw (larger vent)
10864	Shutoff clip
10862	White shutoff
23105	Rubber Y, to convert to single pulsation
23106	Plastic insert, for rubber Y

Super Bowl, ONLY

10894	Super bowl,	without va	alve hole
-------	-------------	------------	-----------

10895 Super bowl, with valve hole (interchanges with the white shutoff)

Super Bowl Kit

10896	Kit, <u>without valve hole</u> (Bowl, gasket and bumper)
10897	Kit <u>with valve hole (</u> Bowl, gasket, bumper & shutoff)
	(interchanges with the white shutoff)

Replacement Parts for New Style Harmony®

10840	Complete New Style Claw, with valve and used base	
10845 Complete claw kit, (top, liner support, gasket shutoff, shutoff clip and vent)		
10850	Replacement tops	
10825	Top, <u>with valve hole plugged</u> (Not Pictured)	
10828	28 Kit, <u>without valve hole</u> , (support, both gaskets, and top	
10864	Shutoff clip	
10856	Inner gasket	
10853	Outer gasket	
10848	Linersupport	
10839	Vent (w/ plastic bubble – can interchange w/OS)	
10858	Shutoff for bowl	
10835	835 Center milk tube	
112860	0 Used original stainless base	
10851	Takeoff loop (Not Pictured)	
10829	Plug, to convert claw with shutoff hole to without hole (Not Pictured)	

Replacement Parts for Old Style Harmony®

10857	Thick shutoff clip
10854	Outer gasket for bowl
112855	<u>USED</u> liner support
10837	Vent (w/flat round plate w/hole)
10852	Side clip

Parts for E-Zee's Super Claw Only These parts DO NOT interchange with the original

10878	Complete Super bowl kit		
10890	Super bowl, only, <u>with valve hole</u>		
10891	Thicker gasket with lip		
10861	Shutoff		

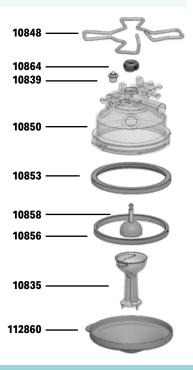
Complete Alternating Flow-View Style Claws

10867 Flow-View claw, with 10860 bowl

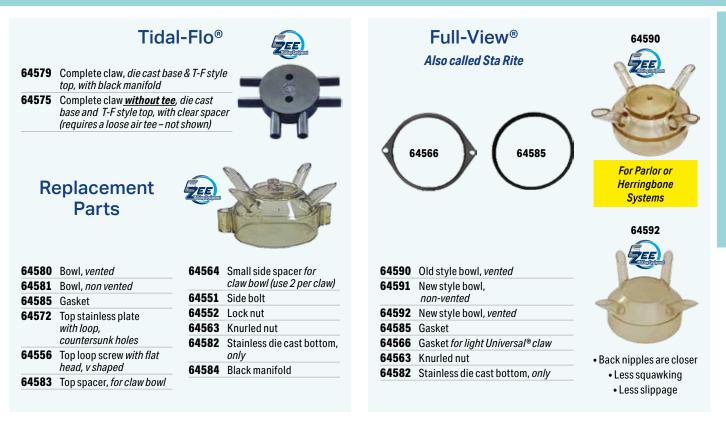
23106

Replacement and Original Parts For Flow-View Claws

10869	Stainless top, <i>only</i>		
10863	Complete Flow-View bowl kit, 180cc (bowl gasket, bumper, shutoff and shutoff clip)		
10860	Bowl only, for DL style Flow-View claw, 180cc		
10865	Bowl gasket, for replacement Flow-View bowl, only		
10871	Bowl, with bumper		
10866	Bowl gasket, for Original bowl		
10861			
10864	Shut off clip		
10870	Bumper, for Flow-View claw, not for original claw		
10888	White vent, for original O/S, (smaller vent)		



Replacement Claws and Parts



Replacement Parts for Germania® and California Claws

10041	Lathe cut window		
10042	Molded window		
10044	White gaskets		
10046	Window clips		
10048	White plugs, for Germania®, 5%"		
10049	White plugs, for Germania®, ¾"		
10052	052 Stainless CIP U-hook, to weld onto		
	GM style claw 1" x 1%" ID		

Replacement Claw Parts for BouMatic[®] and/or IBA[®]

10021	Window, <i>for BM or IBA</i> ®		
10023	Gray window gasket, for BM or IBA®		
10031	131 Rubber pad, for bottom unload BM style claws (<i>Currently only available for standard/herringbone body claws</i>)		
21917	O-Ring for ss shutoff on 10495 claw		
21919	Tab gasket for ss shutoff on 10495 claw		
21912	O-ring, for valve on %" BM barrel claw (2 needed)		
10034	Tab gasket, for valve on %16" BM barrel claw (1 needed)		
10027	Window clip, for BM or IBA®		
10028	White top plug, for 5%" BM or IBA®		
10049			



Replacement Parts For Westfalia[®] Barrel Claws

SEE PAGE 8 for our full line of air tees, including the wider ³/₄" version.

Window		
Window gasket		
Bumper, for standard claw with smooth sides		
Bumper, for back flush with grooves to hold glass		
Stainless valve (replaces the plastic)		
O-ring, for stainless or plastic valve		

Replacement Parts For Beco[®] Claws

10066Window10068Window gasket

10019 Window removal tool for barrel claw



Replacement Parts for Surge® Claws

10447 Flat window clip for Oval claw

64601 Repair kit for valve (see Orbit® below)

10448 CIP hook for Eclipse claw

10442	Window for Oval and Eclipse ~ Molded style	
-------	--	--

- 10449 Black window gasket for Oval claw (standard size)
- 10441 White window gasket for Oval claw (thicker than original)

Replacement Claw Parts For Orbit[®]

64587	Top only, with nuts		
64588	Complete kit (Includes: top, nuts, screws, gasket, and the rubber grommet)		
64589	Gasket		
64605	Rubber grommet for top		
64603	Tabbed o-ring for shutoff		
64604	Silicone o-ring for valve		
64601	Repair kit for valve (Includes: 1-64603 and 2-64604)		
64610	Insert nut for top		
64612	Screw for top		



CLAWS & ACCESSORIES

NuPulse® Original Claws and Parts



u Pale

10001NP Standard claw, without valve

Original one-line system milker uses a milk hose and no pulsation hose The unique vacuum balancing claw equalizes vacuum on both sides of the liner to ensure stress free healthy milking.

10067NP MLX claw, without valve

MLX (multiple line system) uses both a milk hose and pulsation hose. A solid rubber diaphragm separates the middle and base where an air bleed hole is located on the side under the claw hook.



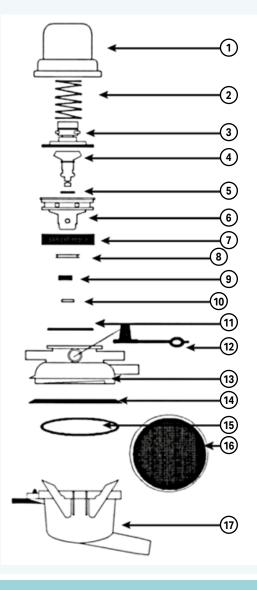
10107NP Repair Kit for MLX Claw

CLAWS & ACCESSORIES

10019NP Repair Kit for standard claw

Standard claws consist of one milk line with NO vent. MLX claws consist of two lines and have a bleed hole vent.

1	MZ10006NP	Dome
2	MZ10007NP	Pulsator spring
3	MZ10005NP	Diaphragm complete
4	MZ10022NP	Bobbin only
5	MZ10009NP	Bobbin o-ring
6	MZ10010NP	Bobbin housing
7	MZ10028NP	Air filter
8	MZ10015NP	Bobbin housing seal
9	MZ10011NP	Bobbin valve
10	MZ10012NP	Bobbin clip
	10008NP	Pulsator bobbin complete <i>Includes: #4-#10</i>
11	MZ10014NP	Middle o-ring
12	MZ10002NP	Wash plug with Strap
13	MZ10016NP	Standard middle
13	MZ10068NP	MLX middle shown
14	MZ10030NP	Claw protector seal
15	MZ10017NP	Square base o-ring
16	MZ10069NP	MLX Diaphragm
17	MZ10013NP	Standard claw base
17	MZ10070NP	MLX standard bowl



NuPulse® FulFlo Claws and Parts

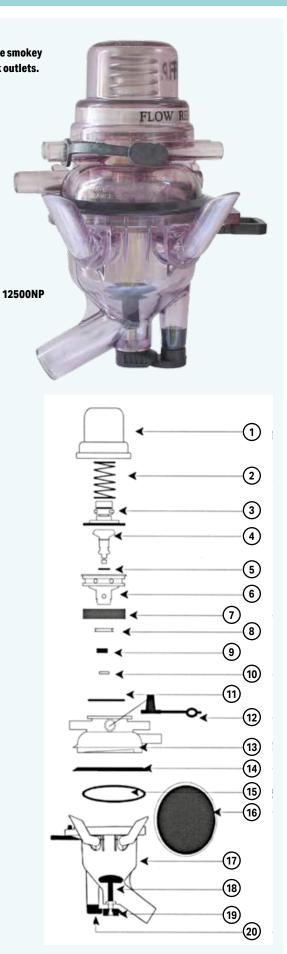
CLAWS & ACCESSORIES

The FulFlo claws are much like our original claw but are smokey blue/gray in color and have a deeper base with 34" milk outlets.

Standard claws consist of one milk line with NO vent. MLX claws consist of two lines and have a bleed hole vent.

12000NP	P Standard claw without valve	
12100NP	12100NP Standard claw with valve	
12300NP	Standard claw with ShutOff for Parallel Parlor	
12500NP	MLX claw with valve	

		-
1	MZ10006NP	Dome
2	MZ10007NP	Pulsator spring
3	MZ10005NP	Diaphragm complete
4	MZ10022NP	Bobbin only
5	MZ10009NP	Bobbin o-ring
6	MZ10010NP	Bobbin housing
7	MZ10028NP	Air filter
8	MZ10015NP	Bobbin housing seal
9	MZ10011NP	Bobbin valve
10	MZ10012NP	Bobbin clip
11	MZ10014NP	Middle o-ring
12	MZ10002NP	Wash plug with Strap
13	MZ12005NP	Standard middle
13	MZ12405NP	MLX middle (shown)
14	MZ10030NP	Claw protector seal
15	MZ10017NP	Square base o-ring
16	MZ10069NP	MLX diaphragm
17	MZ12010NP	Standard bowl
17	MZ12110NP	Standard bowl with Shutoff (shown)
17	MZ12210NP	Parallel bowl
17	MZ12310NP	Parallel bowl with Shutoff
17	MZ12410NP	MLX bowl
17	MZ12510NP	MLX bowl with Shutoff
17	MZ12610NP	MLX parallel bowl
17	MZ12710NP	MLX parallel bowl with Shutoff
18	MZ12016NP	Shutoff valve
19	MZ12017NP	Shutoff button
20	MZ12015NP	Rubber foot
	MZ10031NP	Rubber hook





10010

Replacement Shells

10010 Rolled edge 06 style 10013 for WF 10009 for BM 10015 Surge® "C" style 64533 Plastic shell	
10015Surge® "C" style64533Plastic shell	
64533 Plastic shell	
64529 Stainless weight for plastic s	shell
10017 Jet-Flo shell	
MZ10047NP Light – 7.9 oz	
MZ20705NP Heavy – 10.9 oz	

Replacement Air Tubes

1	-	-			Contract of the local division of the
					25150
2					25155
25150	9"	x	⁹ /32"	ID	fits DL
25151	-		9/32"	ID	fits DL
25153	8"	х	³ /16"	ID	fits Surge®
25154	71⁄2"	х	1⁄4"	ID	fits BM
25155	9"	х	⁹ /32"	Cle	ear air tube

Easy Inflation Changers

61799	Air Operated for larger dairies
61776	Inline exhaust valve
61780	1½" x 5 Spring return cylinder
61782	¹ ¹ /16" x 1 Spring return cylinder
61783	1½" x 1 Spring return cylinder
61786	3 Way foot switch
61791	2" x 2" Clamp A, 1" black UHMW
61792	1½" x 2" Clamp B, 1" black UHMW

Significantly speeds up and simplifies inflation changing and therefore a big labor saver. Proven track record – over 60,000 inflations pulled on prototype over a 2 year period.

61799



For SS BM Shell

25086 IB-LB Compatible with: Milk Rite BM 400M

Conewango® 25087 IB-LB-V – vented Compatible with: Milk Rite BM 400M-V Phthalate Free

25003 01 *Compatible with:* DL 01, DL 01M, DL WC-01, Conewango ID-01D



Other Inflations

18101 Plastic inflation plug

Genuine NuPulse[®] Long Life Inflations 3000 MILKINGS

MZ10055NP	FulFlo Super – designed to fit larger %6" OD milk inlet of the FulFlo bowl
MZ10058NP	FulFlo Short Inflations – <i>Same as MZ10055NP but stem is ¾" shorter than the other NP liners</i>
MZ10057NP	NuPulse Super Inflations – fits bowls with milk inlets ½" OD
MZ10050NP	Smith 16 Inflations – Small Bore – Designed to fit milk inlets 7/16" OD – Also for NP goat claws

Conewango®

25081 IS-S3 Compatible with: 25054, TLC-2000, IBA Pro Square-S, IBA ProSquare-SPX 25082 IS-S3 Vented Compatible with: 25054, TLC-2000, IBA Pro Square-S, **IBA ProSquare-SPX** 25083 IS-S4 Compatible with: 25055, TLC-SB2000, IBA Pro Square-B, **IBA ProSquare-BPX** 25084 IS-S4 Vented Compatible with: TLC-SB2000, IBA Pro Square-B, **IBA ProSquare-BPX**

Tubing

CLAWS & ACCESSORIES

NOTE: We Have Special Pricing on Rolls of Tubing When ordering please specify if you want by the "roll" or by the "foot" quantity (foot price is 20% more)

Clear Plastic (Blue Tinted) Glitex Tubing – Phthalate Free

For Milk and Vacuum Lines

Part #	ID	Туре	Available In
25230	9⁄32"	single	100' roll
25229	3⁄8"	single	100' roll
25232	1⁄2"	single	100' roll and 500' reel
25234	^{9/} 16"	single	100' roll and 500' reel
25235	5⁄8"	single	100' roll and 500' reel
25236	3/4"	single	100' roll and 400' reel
25239	7⁄8"	single	50' roll and 300' reel
25237	1"	single	50' roll
25238	1½"	single	50' roll
25241	2"	single	50' roll
25226	1⁄4"	twin	100' roll
25227	9/ ₃₂ "	twin	100' roll and 500' reel
25228	3⁄8"	twin	100' roll



Pre-Cut Tubing

25143	37"	х	⁹ /32"	Rubber twin pulsation hose
25141	6'	Х	1⁄2"	Rubber vacuum hose
25147	32"	х	^{9/} 16"	Clear milk hose
25145	32"	х	5⁄8"	Clear milk hose
25144	32"	х	3/4"	Clear milk hose
25149	32"	х	5⁄8"	Rubber milk hose
25148	32"	Х	5⁄8"	Silicone milk hose
25146	32"	Х	3/4"	Silicone milk hose

Miscellaneous Tubing

20161 ³/16" Plastic tubing -³/16" ID x ⁵/16" OD x ¹/16" Wall sold by the foot

Rubber Blue Stripe – Phthalate Free

For Milk and Vacuum Lines

50' ROLL

Part #	D	Туре	Wall
25123	1⁄4"	single	
25112	1⁄2"	single	13/64
25114	^{9/} 16"	single	7/32
25115	⁵ /8"	single	7/32
25117	3/4"	single	1/4
25118	7⁄8"	single	1/4
25121	⁹ /32"	single	
25120	⁹ /32 ["]	twin	

Blue Silicone Tubing



%" Blue Silicone tubing – 5MM sidewall – 100' roll
%" Blue Silicone tubing – HD 6MM sidewall – 100' roll
¾" Blue Silicone tubing – 6MM sidewall
¾" Blue Silicone tubing – HD 7MM sidewall

Silicone Tubing



25102	7/16" – 5MM sidewall – 100' roll
25105	‰" – 5MM sidewall – 100' roll
25105-1	%" – HD 6MM sidewall – 100' roll
25106	3/4" – 6MM sidewall – 100' roll
25106-1	3/4" – HD 7MM sidewall – 100' roll
25107	‰" – 6MM sidewall – 100' roll

Replacement Milk Tubes



25180	MT-80	5½"	fits BIO®	
25190	MT-90	7"	fits BIO®	
25183	1020U	5¼"	fits BM	
25187	04TS	5"	fits WF	

Kleen Flo® Ultra Tubing



25124-1	Kleen Flo® Ultra tubing – ‰" ID X 1" OD – 65' roll
25125-1	Kleen Flo® Ultra tubing – ¾" ID X 1.25" OD – 65' roll

NOTE: Has black lining instead of white

Tubing Accessories and Shutoffs

Hose Reinforcement Springs Stainle

DOES NOT FIT RUBBER OR ULTRACLEAN TUBING



17574 Hose Reinforcement Spring for %" tubing17575 Hose Reinforcement Spring for ¾" tubing



99890 2½" x 5%" id 34" od 99892 2" x 34" id 76" od 54630 4" x 5%" id 34" od 54631 4" x 34" id 76" od 54632 4" x 7%" id 7%" od

Custom Sizes Are Available

		2
		6
00	205/0	1
100	6.50	
1		

Squeeze Clamps

21904 Stainless for %16" hose	
21905	Stainless for %" hose
21906	Stainless for ¾" hose
21900	Black Plastic for 5%" and 34" hose





5%" Plastic Shutoff

21910	Plastic shutoff, non vented	
21903 Plastic shutoff, vented		
21907	Tab gasket	
21908	O-ring	

3/4" Plastic Shutoff

21925	Plastic shutoff, non vented	
21928	Plastic shutoff, vented	
21912	Bottom o-ring	
21917	Top o-ring	

Stainless Shutoff Parts

21919	1919 Tab gasket , for ⁵ ⁄ ₈ " shutoff	
21917 O-ring, for ⁵ / ₈ " shutoff		
21915	Tab gasket, for ¾" shutoff	
21909 O-ring, for ¾" shutoff		

Hose Clips and Rings







D255658NP Double hose clip



17570 1%" ID Rubber Hose Ring, for %" tubing



17572 Blue Silicone Hose Ring, for %" tubing



17573 Green Silicone Hose Ring, for ¾"tubing

Phone: 888-880-3933

E-Zee Milking Equipment, LLC

Fax: 877-204-7628





Replacement Delaval[®] Stallcocks and Parts



Illustration pg. 150

23808 Stallcock, without clips		
23809	Single stallcock	
23810	Alternating stallcock	
23880	Rubber ball	
23882	Stainless insert	
23885	Rubber cap	
23887	Electrical insulator	
23888	Plastic plate	
23892	Stainless plate	
23893	Stainless contact arm (aka spring, side clip)	

Square nut Flat washer Small side screw, with tooth washer	
Small side screw,	
23898 Small side screw, with tooth washer	
Ground screw	
Front seal	
2 Plastic hose ferrule	
Brass hose ferrule	

k k red as

Replacement Heavy Duty BouMatic[®] Stallcocks and Parts



18067	Inside seal	
43236	36 Stallcock kit, for BM	
43236-1	1 Stallcock kit, for BM NEW IMPROVED	
43239	Ball	
43237	Gasket, for bottom of clamp on stallcock	
43268	Replacement 2" & 3" clamp on stallcock for BM; With New Improved kit	

Lever Stallcocks

 23855
 Straight ¾" stallcock (turns 9:00 to 6:00)

 23856
 Straight ½" stallcock (turns 3:00 to 6:00)

 23857
 Angle ½" stallcock (turns 9:00 to 6:00)

Turning positions are figured as the thread in part at 12:00

Phone: 888-880-3933

14

Pulsation Adaptors

Illusti	ration pg. 154
	23031 omplete adaptor #95 to DL bucket lid
23032	O-ring for adaptor
23027	Check valve for adaptor
23028	Chamber gasket for adaptor
23056	Adaptor housing, only, (no parts)
23029	Rubber top grommet for lid adaptor
23040	Plastic top slide for lid adaptor



23036 Adaptor for D#95 to DL stallcock



23041 Adaptor for D#95 to Surge® square nipple stallcock



23043 Adaptor for D#95 to Surge® round nipple stallcock



23051 Adaptor for D#95 to BM stallcock



23039 Adaptor only for D#95 to parlor adaptor

23059 Top rubber grommet



23038 Adaptor with white plastic sleeve for D#95 to parlor (permanent mount)

23037

Plastic sleeve only

23039

Adaptor

only

23016 Adaptor for D#95 to BM style lid 23015 Check valve 23017 Bottom gasket 23018 Top grommet



23048 Adaptor for D#95 to WF

auto stallcock





for D#95 to Surge® bucket lid



ULSATION

23046 Adaptor for D#95 to UN stallcock

Replacement Adaptor and Parts for HP[®] Pulsators to DL Lids



23025	for HP to DL lid, with check valve	
23030 Chamber only		
23028 Chamber gasket		
23023 Check valve		





23033	Adaptor <i>for D#95 to DV300</i>
23034	O-ring for DV300 adaptor
23035	Rubber grommet

98695	Sensor jar, (Radel)		
98693	5%" vertical sensor lid		
20165	Shutoff diaphragm, for sensor top		
20164	Gasket, for sensor top		
20152	O-ring rebuild kit		
20161	³ /16" tubing, for DV300 sensor		
119842	USED bellow		
119843	USED filter		
03290	Diaphragm, inside (95868901 DL)		
20170	Stainless handle for DV300 – replaces plastic one		
20173	Stainless bracket for bucket mount DV300		



Phone: 888-880-3933

PULSATION

	D	#95 Pulsators and Parts
		(parts interchange with LL90°)
	D#95 Pulsators	
20360	60:40 Pulsator	
20365	65:35 Pulsator	
20370	70:30 Pulsator	
20372	50:50 Pulsator 90 ppm for goats	
	Parts for D#95	
21412	60:40 slide, <i>only</i>	
	65:35 slide, <i>only</i>	
	70:30 slide, <i>only</i>	21406
	50:50 slide, <i>only</i>	
	· •	-21435
21453	White felt filter, for D#95 (pack of 12)	21442
	White felt filter, for D#95 (1 piece)	
21442	New style D#95 filter holder	21440
23102	White silicone plug, for single pulsation	
21404	Side cover screw	
21406	Top cover screw	▲ 21409
21407	•	
	Gasket, for base plate	21416
	Plastic plate, for diaphragm	21408
	Slide holder, for large slide	21422
	Large diaphragm	
	Small diaphragm	
	•	21413
	Slide holder, for small pilot slide	21421 21418
	Speed screw	21449
	Small side o-ring	
	Side cover, <i>left side</i>	
	Side cover, <i>right side</i>	21414
	Top cover Plastic filter holder	21412-21451-21455
		21411
	Shaft, <i>for small pilot slide</i> D#95 Allen wrench, <i>for speed control</i>	
21430	D#95 Allell wielich, <i>for speed control</i>	21432
		21404 🎭 📎



20660 Diaphragm kits for ITP®, D#95 and BRK® **INCLUDES:** 21415 Large diaphragms 21416 Small diaphragms 21421 Small slide o-rings

Complete Rebuild Kits for D#95



16

Replacement Parts for HP®100 and HP®102

Rubber Parts for HP®100 or 102

20142	Diaphragm	
20149	Plate gasket	
20149-1	Plate gasket, <i>thin</i>	
98669	Small inner seal	Illustration pg. 151

Changeover Arm Parts

	•
20155	Complete changeover arm for HP®102
20153	Changeover arm spring for HP®102
20157	Changeover arm spring for HP®100
20156	Button for HP® 100 & 102 changeover arm
20143	Hairpin clip for HP® 100 & 102 changeover arm
20151	Bushing for HP® 100 & 102 changeover
	Changeover Slide Holder Parts


20159	New style changeover slide for HP® 102
20148	Short pin for HP® 102 changeover slide holder
20162	Brass bushing for HP® 102 changeover slide holder
20147	Changeover slide for HP® 100 & 102
20144	Long pin for HP® 100 & 102 changeover slide holder
20163	HP102 changeover slide holder
	Miscellaneous Parts

MISCEIIANEOUS Parts

20141	HP® pulsator nipple, for HP®100 or 102
20146	Brass body bushing, for HP®100 or 102
20145	E-clip, for HP®100 or 102
20154	Pulsator oil, <i>for HP®100 or 102</i>
20167	Shaft, for HP102
20168	Pulsator bridge, for HP102
20169	Stainless cover, for HP®102



20142



20149

43570

	Replacemer	nt Magnetic Parts	Pulsatio
20130	Magnetic pulsator board, 16VDC output	Illustration pg. 153 435	J
20137	Fly guard	435	
20139	Piston cap	435	J
33017	Deflector		brown, yellow & gr
20133	Spring	435	
20135	Magnet for DL single shot		for pulsation wire
20134	Insulating plate		
117601	Rebuilt magnetic pipeline pulsator with NEW 20135 magnet		C
117661	Rebuilt magnetic bucket pulsator with NEW 20135 magnet	20135	
65:35, 60 16 adjus	e Ratios: D:40, 61:39, 62:38, 63:37, 64:36, 5:34, 67:33, & 70:30 table position speeds from D PPM Runs 10 Pulsators		

on Wire

12 Gauge wire, single 12/1, green
14 Gauge wire, single 14/1, green
14 Gauge wire, double 14/2, black & red
14 Gauge wire, triple 14/3, brown, yellow & green
Moisture-resistant splicer for pulsation wire

E-Zee Milking Equipment, LLC

20130

With Short Circuit Protection!

SOLD BY THE FOOT AND REEL (500')

Delatron® Pulsators

Illustrations pg. 152

(SC) Stallcock/Stanchion, can be moved from stall to stall ~ (B) Bayonet/Parlor, for permanent mount



43361 60:40 200SC, 12V AC/DC pulsator 43366 65:35 200SC, 12V AC/DC pulsator 43371 70:30 200SC, 12V AC/DC pulsator



43363 60:40 200B, 12V AC/DC pulsator 43368 65:35 200B, 12V AC/DC pulsator 43373 70:30 200B, 12V AC/DC pulsator



13350	100B pulsator, 12VDC
43352	100B pulsator, 24VDC
43355	100SC pulsator, 12VDC


Replacement 12V AC/DC Circuit Boards

43360	60:40, with cover
43364	60:40, without cover
43365	65:35, with cover
43369	65:35, without cover
43370	70:30, with cover
43374	70:30, without cover
43375	Quick connect, with cover – fits all ratios
43380	50:50, with cover, for goats, 12VDC 90PPM





Wires soldered directly to circuit board for improved performance.



98961 15 piece repair kit, for new style Delatron

98968 Replacement 2 piece rebuild kit, for N/S Delatron

Repair Kits



98960 12 pc Repair Kit, for "new style" Delatron®

INCLUDES:

98946 - top rubber diaphragm for N/S 98941 - white axles 98947 - bottom stopper with flappers 98971 - base plate screws 98974 - coil o-rings 98976 - base mount o-ring



98965 Repair Kit, for "old style" Delatron®

INCLUDES:

98943 - top rubber diaphragm for O/S 98941 - white axles 98947 - bottom stopper with flappers 98971 - base plate screws 98974 - coil o-rings 98976 - base mount o-ring

98950	Cover kit
98950-1	Cover, only
98950-2	Cover, for Delatron 200SC
98955	Rubber boot, with stainless screw for 98950 cover
98951	Blue cover gasket
98952	Fresh air nipple, <i>only</i>
98953	Fresh air screen, <i>only</i>
98954	Blank plug, <i>replaces screen</i>
98949	Grommet, for wiring harness
98948	Screw, for cover
98978	Topplug



Reinforces the top cover of the pulsator, therefore preventing or maybe even eliminating breakage.

Does not work with Original New Style Delatrons

Delatron® Cover Kit and Parts



18

E-Zee Milking Equipment, LLC

Replacement Parts for Delatron® Pulsation

43341	Replace/Master pulsation controller, 12VDC
43342	Master pulsation board, 12VDC
43343	Transformer, 12VDC for Master controller
43345	Transformer, 24VDC for Master controller
43346	Replace/Master pulsation controller, 24VDC
43347	Master pulsation board, 24VDC
99972	Box with clear lid, for pulsation controller
43335	Connector plug for Delatron Master controller 3 position, green, fits new style board
43338	Replacement dip switch for control box (For old style board with orange terminal blocks, 60:40 and 70:30 and for new style board with green terminal blocks, 60:40, 65:35 and 70:30)
43337	30V Capacitor, 30000UF, for 43341 & 43346
43336	Capacitor mounting clamp
99718	Acme® transformer, with 30 amp breaker switch, 500 watts, 12 volt – DC or AC
43393	5 Amp Breaker, for 43341 & 43346 controller
43394	15 Amp Breaker, for older style 43341 & 43346 controller
43340	Power Supply, for 12VDC AC-DC; 12V; 10A; 88-132/176-264VAC In
43344	Power Supply, for 24VDC AC-DC; 24V; 5A; 88-132/176-264VAC In





- Greatly improved regulated power supply
- Simpler wiring: input can be switched via the voltage selector switch
- Voltage to stallcocks or pulsators is regulated
- Output voltage is adjustable for higher longer wire runs
- New power supplies can be purchased individually, to install into existing systems
- With short circuit protection!

10 Ratios from 50:50 to 70:30 16 adjustable position speeds from 60 to 190 PPM Runs 20 Pulsators Voltage input 120



Delatron® Replacement Parts

43310	Base, for bayonet pulsator	
43311	Bayonet base kit	Illustration pg. 153
43308	Threaded bayonet base mount	
43313	Bayonet bracket	
43320	Base, for stallcock pulsator	
43322	Stallcock base kit	Illustration pg. 153
43324	Base slide for stallcock, with wear guards & d	contacts
43327	Right hand contact pin, for stallcock mount	
43328	Left hand contact pin, for stallcock mount	
43331	Right hand guard, for stallcock mount	
43332	Left hand guard, for stallcock mount	
43305	White base plate	
98971	Screw, for white base plate	
98976	Base o-ring, <i>for 100B & 200B</i>	
43307	Rubber bumper, for bayonet bracket	
43398	Fresh air nipple, with grommet	
43302	Blue base clip	

98669	Seal, for bayonet base mount
43359	Cover, for 43361, 43366 & 43371
43356	Cover, for 43363, 43368 & 43373
43357	Wire & connector, for Delatron 2008 pulsator – 54" for Stanchion
43357-1	Wire & connector, for Delatron – 200B pulsator – 72" for bucket
98700	2-strand 18GA power wire
98699	3-strand 18GA power wire
98956	Wiring harness, for Delatron 100's, 18" Custom Lengths Available
98957	Wiring harness, for Delatron 100's, 5'
43315	12 volt DC coil (black)
98395	24 volt DC coil (red)
98974	Coil o-ring
43317	Magnetic plate, <i>for coil</i>
98703	Flag terminal

E-Zee Milking Equipment, LLC

120 or 240 volt pulsation plastic box comes with a 12-unit Kleen Flo® circuit board for BouMatic® pulsation.

*18-month limited warranty.



Available Ratios: 50:50, 60:40, 61:39, 62:38, 63:37, 64:36, 65:35, 66:34, 67:33, & 70:30 16 adjustable position speeds from 60 to 190 PPM

Runs 12 Pulsators

43200	Kleen Flo® B pulsation controller, 24VDC output
43205	Kleen Flo [®] B pulsation controller, LESS circuit board
99971	Box with clear lid, for pulsation controller



- Powered by 48VCT transformer
- Will work for goats & sheep
- Ratios are individually adjustable
- With short circuit protection!

43195-67	Kleen Flo [®] pulsation board, 67 PPM,22VDC output
43195	Kleen Flo [®] pulsation board
43201	Transformer, for 120 or 240 volt
43197	Wiring harness, for #43195 & 43195-67 board, connects board to transformer
43198	Wiring harness, for #43201 Transformer, connects board to transformer

Illustration pg. 155





The parlor model pulsator includes a rubber front protector seal and a

threaded 1/2" pipe to mount the pulsator on the line.



BouMatic[®] Style Replacement Pulsators

- 43185 Stanchion barn model, *less fresh air*43184 Stanchion barn model, *with fresh air*
- **43186** Parlor model, with fresh air, pipe and plug
- **43187** Parlor model, less fresh air, *with pipe and plug*

Replacement Parts for BM Pulsators

- 43215 Black coil, for BM pulsator, <u>HI FLO</u>
 43217 Black coil, for BM pulsator, <u>standard</u>
 43216 Pulsator base kit
 43229 Dust cap, for old style pulsator
 43218 Foam seal, for kit
 43219 Nut/plug, for bottom of pulsator base
 43249 Rubber side plug, for BM style pulsator base
 43248 Front rubber nipple protector
- **43223** Stainless cover, for standard pulsator

43240

- 43222 Cover for pulsator, with stainless fresh air nipples, Includes: O-rings
 43226 O-ring, only sold individually
- **43251** Spring, for BM style pulsator nipple
- **43252** Long screw, *for BM style pulsator*
- 43253 Medium screw, for BM style pulsator
- **43254** Short screw, for BM style pulsator
- **43255** Star washer, for BM style pulsator screw
- **43245** Repair kit *for BM style pulsator, 18 pieces INCLUDES:* 2 pistons, 2 coil seals, 1 front seal, foam filter, 4 screws, 4 washers, 2 side plugs, 1
- dust cap and spring

 43240
 Repair kit for BM style pulsator, 5 pieces

 INCLUDES:

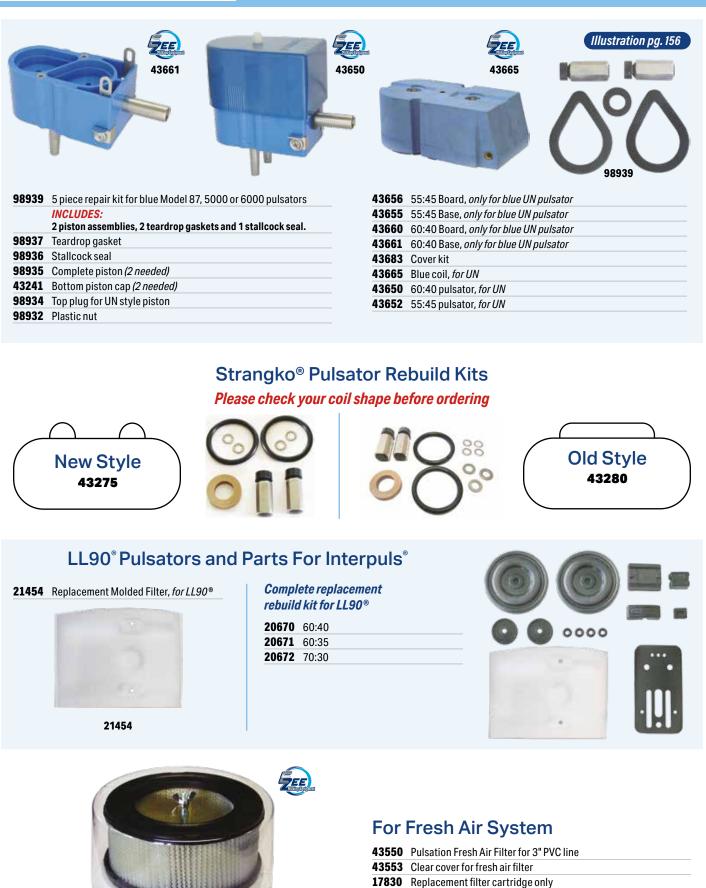
 2 pistons, 2 coil seals, 1 front seal
- **43232** Coil seal
- **43233** Front nipple seal
- 43231 Piston assembly
- 43241 Cap, for piston

Replacement Repair Kit for BM Evolution Pulsator



43241	Cap, <i>for piston</i>		
43706	Pulsator base kit		
43707	Coil o-ring		
43708	Adaptor o-ring		
43709	Side plug		


Replacement Pulsators & Parts for Universal®



PULSATION

Replacement Alternating Pulsators & Parts for Surge®

PULSATION



43175 Square nipple pulsator seal

43178 Round nipple pulsator seal

Miscellaneous Replacement Parts

43167 Round nipple base with pin

43157 Parlor style pulsator base

85365	60 PPM resonator for circuit board
43110	Push in bulb, for pulsation box, newer style
91819	Turn in bulb, for pulsation box
43111	Rectifier, 50 amp, for pulsation box
43112	Rectifier, 35 amp, for pulsation box
43114	Breaker switch, for pulsation box
43113	Breaker switch, for large gray pulsation box
43101	Repair kit, for old style bucket pulsators
43192	Kleen Flo® S pulsation controller, COMPLETE, 24VDC output
43190	Kleen Flo® S pulsation board, 24VDC output
99972	Box with clear lid, for pulsation controller
43194	Transformer, for Surge pulsation box, 120volt

43192



43255 Star washer

43149 Knob, for parlor pulsator

Replacement Parts for Visotron[®] & Autotronic[®]

17515 Rebuild kit for Visotron®

INCLUDES:

17512 dome gasket, 17514 piston cap, 17516 coil o-rings, 17526 o-ring for mount or lid base, 23871 sealing grommet for auto stallcock connector, 91831 push button cover

17514	Piston cap only, for Visotron® and Autotronic®	
17516	Coil o-ring, for Visotron® and Autotronic®	
17512	Dome gasket, for Visotron®	
17518	Hangers, for Visotron®, heavy-duty	
17511	Wire, for Visotron [®] , 40" section	
91228	Replacement contact probe for WF power hose	
91819	Bulb, for Visotron®	17515
91830	Push button	ALC: NOT
91831	Push button cover	
99716	20 AMP 24 Volt Acme transformer	

Original Visotron® Parts

05765 Red lamp assembly (0005-3768-900)
05768 Red lens (0005-1342-910)
09115 Toggle switch cover (0005-3380-700)
09116 Toggle switch (0005-4169-000)
05780 %" Front cover (7051-5446-220)

Replacement Parts for Autopuls[®] and Stimopuls[®] Pulsators



17491

17493

17525

17517

17504

17506

17507

17508

17500

17500-1

17500-2

17500-3







91228

2

17504



Mounting bases	17500-4	Re
for Autopuls [®] and Stimopuls [®]	17560	R
Hangers for Stimopuls®, heavy-duty		fo
Check valve plate	91900	D
Rebuild kit, for Apex pulsator	17491	Fe
O-ring for inline WF	17493	Fe
Pulsator filter screen	17501	G
O-ring for inline WF Pulsator		//
filter housing		so
Rebuild kit		pl
for Autopuls® and Apex pulsators	17502	G
Rebuild kit, for Stimopuls M & P		fo
Rebuild kit, for Stimopuls	09566	In
M&P-APEX style		(p
Rebuild kit, for Autopuls M & P		

17525

91900



Replacement Parts for Vacupuls[®] Pulsators

17520	Filters (pack of 12)
17541	Screw, for cover
17542	Longer screw, for cover
17543	Disc, for GOLD
17545	Disc, for STANDARD
17548	Disc, for SMALLEST HOLE
17550	Diaphragm, <i>large</i>
17552	Diaphragm, <i>small</i>
17555	O-ring
20145	E-clip
17558	Seat screw
17557	End cap screw



Original Vacupuls® Parts

05660	60:40 Pulsator	(7041-2700-600)
05667	67:33 Pulsator	(7041-2700-560)
05640	60:40 Slide	(7041-2711-020)
05633	67:33 Slide	(7041-2711-040)
05611	Magnet	(7041-9926-020)
05615	Slide seat	(7041-2719-090)
05617	Side cover	(7041-2718-160)
05618	Cover	(7041-2718-050)
05619	Filter holder	(7041-2187-010)
05620	Changeover	(7041-2215-030)
05609	Plastic Cir clip	(7041-2745-020)
05622	Control slide	(7041-2711-050)

Phone: 888-880-3933

Blank Receiver Custom Order Form

RECEIVER GROUPS



To order a custom receiver, please fill out all applicable information on the form and then sign and return to us.

20105	18" x 18" receiver	, fixed bottom,	without trap outlet
-------	--------------------	-----------------	---------------------

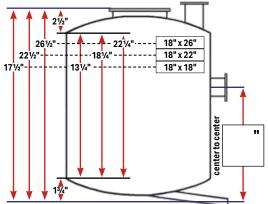
10087	18" x 22" receiver, fixed bottom, with 3" trap outlet at 4:30
20095	18" x 22" receiver, <i>fixed bottom, <u>without trap outlet</u></i>
20263	18" x 26" receiver, <i>fixed bottom, <u>without trap outlet,</u> with 1½ milk pump outlet</i>
20264	18" x 26" receiver, <i>fixed bottom, <u>without trap outlet,</u> with 2" milk pump outlet</i>
20290	26" x 24" receiver, <i>fixed bottom, <u>without trap outlet</u> with 1½" milk pump outlet</i>
20291	26" x 30" receiver, <i>fixed bottom, <u>without trap outlet</u> with 2" milk pump outlet</i>
20292	26" x 24" receiver, <i>fixed bottom</i> , <u>without trap outlet</u> with 2" milk pump outlet
20293	26" x 36" receiver, <i>fixed bottom</i> , <u>without trap outlet</u> with 2" milk pump outlet
20280	Master number for Standard ferruled inlet <i>Please add on: -1.5, -2, -2.5,-3 or -4* after Master part#</i> <i>to get right size and price</i>
20284	Master number for ferruled inlet with 45° elbow <i>Please add on: -1.5, -2, -2.5, -3 or -4* after Master part#</i>

- to get right size and price
- 20287 Master number for Parallel inlets welded on custom receivers Please add on: -1.5, -2, -2.5, -3 or -4* after Master part# to get right size and price

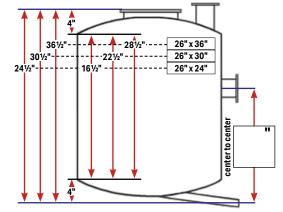
*For example: 20280-1.5

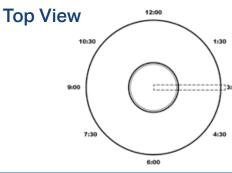
20289 Master number for trap outlet welded on receiver Please add on: -3 or -4 after Master part# to get right size and price











	Date		F	20#		
18" x 18" =	Business &/or Contact Name					
16 Gallons/60 Litres	Phone#	ŧ	F	Fax#		
18" x 22" = 21 Gallons/79 Litres	Receiver Part # Milk Pump Outlet Size					
18" x 26" =	Signature					
26 Gallons/98 Litres		Part # of Inlet	Side/Top	Location	Size	
26" x 24" =	A					
48 Gallons/181 Litres	В					
26" x 30" =	C					
61 Gallons/230 Litres	D					
26" x 36" =						

75 Gallons/284 Litres

Е

F

Lowline Receiver Group Packages

Receiver Options

20400 - Option 1

INCLUDES:

10084	18" x 22" – 3" corner receiver with 45° 3" inlets
10086	Clear lid with gasket
20225	3" poly trap and bend
20199	Stainless stand with adjustable milk pump plate
54323	3" clamp
54329	3" gasket

20402 – Option 2

INCLUDES:

10085	18" x 22" – 3" receiver with straight inlets at 3:00 & 9:00
10086	Clear lid with gasket
20225	3" poly trap and bend
20199	Stainless stand with adjustable milk pump plate
54323	3" clamp
54329	3" gasket

20403 – Option 3

INCLUDES:

	18" x 22" – 3" blank receiver with 3" trap outlet e 30 for custom order form - custom ferruled inlets can be added)
10086	Clear lid with gasket
20225	3" poly trap and bend
20199	Stainless stand with adjustable milk pump plate
54323	3" clamp
54329	3" gasket

Need a complete receiver group?

Order one part number from the "Receiver Options" column, and one part number from the "Motor Options Column."



Motor Options

20406 - Option 1

with variable speed drive (Dual rated 1 & 3 Phase)

INCLUDES	S:
10402	Wall mount milk pump with Sterling 3 phase 1 HP motor
35150NP	ImPulse CL 2HP VSD, 230V, Dual Rate 1 & 3 Ph
34902NP	24" Continuous Level Probe & Float Assembly
10417	Milk pump flapper valve
78460	Drain assembly with 1½" elbow and drain tubing
17130	Heavy-duty 1½" clamp
54320	1½" V-insert clamp
54326	1½" gasket

20407 - Option 2

1 HP DL style group (1 phase)

INCLUDES: 10434 Wall mount milk pump with Sterling 1 phase 1 HP motor 20324 Kleen Flo® Liquid level control box (DL style) 20349 19" DL style probe assembly (please specify if you need another size – also available 20345 – 16" or 20346 –22½") 10416 Milk pump flapper valve 78460 Drain assembly with 1½" elbow and drain tubing 17130 Heavy-duty 1½" clamp 54320 1½" V-insert clamp 54326 1½" gasket If you need 3 phase please order part 20298

LLC only available in single phase input.

20408 – Option 3 1 HP BM style group (1 phase)

INCLUDES:

	4" Milk pump assembly with Sterling 1 phase 1HP motor
20307	Kleen Flo [®] Liquid level control box (BM style)
20010	Probe assembly with float
10417	Milk pump flapper valve
78460	Drain assembly with 11/2" elbow and drain tubing
17130	Heavy-duty 1½" clamp
54320	1½" V-insert clamp
54326	1½" gasket
	If you need 3 phase please order part 20294 LLC only available in single phase input.

20409 – Option 4

2 HP Kleen Flo® T Style receiver group with variable speed drive (for single or 3 phase)

INCLUDES	S:
59708	Kleen Flo® T-Style #4 milk pump
21502	SS motor, %" keyed, 2 HP, 3 phase, Sterling 3600 RPM
10416	Check valve, for D style milk pump
78460	Drain assembly with 1½" elbow and drain tubing
17130	Heavy-duty 1½" clamp
54320	1½" pipeline clamp
54326	1½" tri clamp pipeline gasket
35150NP	ImPulse CL 2HP VSD, 230V, Dual Rate 1 & 3 Ph less Probe
35002NP	24" Liquid Level Probe & Float Assy ImPulse III

NOTE: If you need three phase power, please order the specified part numbers which will include the correct three phase <u>components</u>.

All fixed bottom receivers come with a horizontal outlet and are 16 gauge stainless. Please see page 24 for our blank receiver order form.

10085	18" x 22" receiver with 3" x 3" x 3" straight inlets @ 3:00 & 9:00 and trap outlet @ 4:30
10084	18" x 22" receiver with 3" x 3" x 3" 45° inlets @ 1:30 & 7:30 and trap outlet @ 4:30
10087	18" x 22" receiver, with blank inlets and trap outlet @ 4:30
20116	18" x 18" fixed bottom receiver with 3" x 3" x 3" 45° inlets @ 1:30 and 7:30 and trap outlet @ 4:30





20189Receiver stand without milk
pump plate, for 18" receivers20186Receiver stand without milk
pump plate, for 26" receivers




20193 Leg set to make receiver stands adjustable (Not included with receiver stands)

Receiver Lids (lids come with gasket)

10086	7" lid, with 1½" probe hole	7" ID	8" OD
10076	7" lid, without probe hole	7" ID	8" OD
10074	61/2" lid, with 11/2" probe hole	6%" ID	8" OD
20295	10" lid, with 1½" probe hole	9"ID	10"OD
20297	10" lid, without probe hole	9"ID	10"OD
25199	Gasket for 7" lid	6%"ID	7%" OD (1047)
25196	Gasket for 6½" lid	6¾16"ID	7%" OD (1041)
20299	Gasket for 10" lid	81⁄2"ID	9%" OD

6

10086



Miscellaneous Replacement Receiver Parts

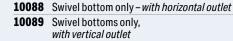
20180	SS stand for 27000 receiver jar
20181	7" SS clamp for 27000 Surge receiver
05290	Gasket- 7" for 27000 Receiver
19910	SS motor mount bracket for UN receiver panel





 10610
 Blue coated stand for swivel receiver, for lowline

 10620
 Blue stand for highline swivel bottom receiver



NOT SHOWN:

NUI SII	OWN.
10091	Half moon plate for swivel bottom receiver
10092	Stainless wing nut for swivel bottom receiver
10093	Stainless set screw for swivel receiver wingnut
10079	Gasket for swivel bottom
10613	Cushion for mounting 18510 stainless bracket to 10620 stand
10615	Adaptor plate to mount various milk pumps to DL Bracket
10618	Grommet for mounting glass jar to 118510 bracket

Moisture Traps and Replacement Parts





Trap Assemblies

22507	12 Quart Trap Assembly,
	with 3" Clamp X Thread 180° trap bend

- **22509** 16 Quart Trap Assembly,
- with 3" Clamp X Thread 180° trap bend2250816 Quart Trap Assembly,
with 3" Clamp X Thread 90° trap bend

Traps Less Trap Bend

- 22500 12 Quart Trap Assembly, with Clear Plastic Cover with Gasket, Stainless Cage with Ball, Check Valve and PVC Adaptor
- **22505** 16 Quart Trap Assembly, with Clear Plastic Cover with Gasket, Stainless Cage with Ball, Check Valve and PVC Adaptor

Parts for Vertical Moisture Traps

- 22510Stainless 180° Trap Bend
Clamp x Thread22515Stainless 90° Trap Bend Clamp x Thread22520Stainless 45° Trap Bend
- 3"SS Flange x Thread
- **22530** Stainless Body for 16 Quart Trap
- 22533Stainless Body for 12 Quart Trap22535Clear plastic cover,
with 3" holes, and gasket
- 22537 Stainless Cage
- 22539 PVC Adaptor, for 3"
- 20183 Moisture trap check valve
- 20299 Gasket only, for Clear Plastic Cover
- 23250 4" Plastic trap ball

Surge[®] Style Moisture Trap



22550 16 quart stainless trap replacement for 2" Surge® highline



22555 3" threaded fitting to 2" Surge ferrule



22556 3" x 2" Sch 40 PVC Reducer

Moisture Traps and Replacement Parts

RECEIVER GROUPS



10500 3" Stainless trap bend, for 3" fiberglass DL style blue head trap

21070 White gasket, for all UN plastic style traps

21/2

Kleen Flo® Variable Speed Probe Assemblies

Special part numbers can be assigned to your custom variable speed, multi float probe assemblies, making your future orders, of the same float probe assembly, more convenient.

See examples (at right) of some we have already created. *Please call for more details.*

SEE PAGE 141 for Custom Probes

45706	Variable speed probe assembly, Float positions: 2.5", 5.5" and 10" with collar, 21" to top of jar	
45706-1	Variable speed probe assembly, Float positions: 2.5", 5.5" and 10" with clips, 21" to top of jar	
45708	Variable speed probe assembly, Float positions: 2.5", 5.5" and 10" with collar, 28" to top of jar	
45708-1	Variable speed probe assembly, Float positions: 2.5", 5.5" and 10" with clips, 28" to top of jar	
45709	Variable speed probe assembly, Float positions: 3", 5.5" and 8" with collar, 30" to top of jar	
45709-1	Variable speed probe assembly, Float positions: 3", 5.5" and 8" with clips, 30" to top of jar	
45710	Variable speed probe assembly, Float positions: 3", 7" and 11" with collar, 30" to top of jar	
45710-1	Variable speed probe assembly, Float positions: 3", 7" and 11" with clips, 30" to top of jar	

Kleen Flo® EMERGENCY Liquid Level Control

45708

Emergency Liquid Level Control is controlled by adjusting timer knobs, which eliminates the need for a sensing probe or level control board, creating less down time in the event of liquid level control failure.

Motor **"ON"** time and **"OFF"** times can be independently adjusted from **5 to 60** seconds.

No probes required. For temporary use only.



Battery Operated Liquid Level Monitor



20050 For color chemical drums. Lights up when chemical is out.

Note: Nine volt battery not included. **RECEIVER GROUPS**

Kleen Flo® Replacement Float Probes for 3-Probe LLC Systems RECEIVER GROUPS



Direct Replacement for 3 Probe System That Works with Your Existing Controller

This New Stainless Steel Probe Design is more sanitary because it has no clips or collars. The sanitary welded float stopper at the bottom will not allow the float to fall off.

This unique design allows the reed switch to be replaced, without replacing the entire probe and can also be sent back for repair.

- Green common wire
- Green and white bottom switch
- Green and black top switch

Kleen Flo® Single Float Probe Assemblies

20042	16" x ½" Probe		
20044	19" x ½" Probe		
20047	22" x 1⁄2" Probe		
Kleen Flo® Single Float Probe Assemblies with Box			

20341-1 16" x ¹/₂" Probe with 20324 box

20342-1 19" x ¹/₂" Probe with 20324 box 20343-1 22" x ¹/₂" Probe with 20324 box

Kleen Flo[®] 4x4 Box with Single Float Probe

20439 Kleen Flo® LLC 4 x 4 style, 240 v, with 20042 Probe 20439-1 - Kleen Flo® LLC 4 x 4 style, 240 v, with 20044 Probe 20439-2 Kleen Flo® LLC 4 x 4 style, 240 v, with 20047 Probe 20459 Kleen Flo® LLC 4 x 4 style, 120 v, with 20042 Probe **20459-1** Kleen Flo® LLC 4 x 4 style, 120 v, *with 20044 Probe* **20459-2** Kleen Flo[®] LLC 4 x 4 style, 120 v, with 20047 Probe

Replacement Parts

20042-2 Reed switch assy, for 20042 20044-2 Reed switch assy, for 20044 20047-2 Reed switch assy, for 20047 R03530NP SS Float - 1.4"



JEE

Kleen Flo[®] Probe Assembly

20032	16" float probe assembly, <i>with <u>collar</u> and 1½" probe holder</i>
20032-1	16" float probe assembly, <i>with <u>clip</u> and 1½" probe holder</i>
20034	19" float probe assembly, with <u>collar</u> and 1½" probe holder
20034-1	19" float probe assembly, <i>with <u>clip</u> and 1½" probe holder</i>
20036	22" float probe assembly, with <u>collar</u> and 1½" probe holder
20036-1	22" float probe assembly, with <u>clip</u> and 1½" probe holder

Replacement Parts

20030	Stainless Float
20016	Clip
20018	Stainless steel collar, 5/16" ID – 5/10" OD – 5/16" width
10094	Rubber 1½" probe holder
10095	Rubber 2" probe holder
20013	Rubber grommet for probe
10100	Sleeve for 10101 probe holder to go into 2" hole, <i>fits glass only</i>

Dry contact float probe systems eliminate pitting on probes. Works for any 3 probe LLC system. Works especially well in systems with excess foam.

• Green common wire

- Green and white bottom switch
- · Green and black top switch





Liquid Level Controls

Kleen Flo® Liquid Level Control for Delaval®





Probe Assemblies, FDA Grade Nylon Coating

20345	16" probe assembly, 3 probe, <i>plastic cover</i>	(Inc
20345-1	16" probe assembly, 3 probe, <u>stainless cover</u>	(Inc
20349	19" probe assembly, 3 probe, <i>plastic cover</i>	(Inc
20349-1	19" probe assembly, 3 probe, <u>stainless cover</u>	(Inc
20346	22½" probe assembly, 3 probe, <i>plastic cover</i>	(Inc
20346-1	221/2" probe assembly, 3 probe, stainless cover	(Inc

	(Includes: 2 – 20336 and 1 – 20335 probe rods)
	(Includes: 2 – 20336 and 1 – 20335 probe rods)
	(Includes: 2 – 20339 and 1 – 20337 probe rods)
	(Includes: 2 – 20339 and 1 – 20337 probe rods)
	(Includes: 2 – 20338 and 1 – 20336 probe rods)
er	(Includes: 2 – 20338 and 1 – 20336 probe rods)

Probe Rods			
	Overall Length	From bottom of probe rod to bottom of grommet	
20335	10"	8"	
20336	16"	14"	
20337	12 ½"	10½"	
20338	22 ½"	20 ½"	
20339	19½"	17½ "	

Misc. Parts for Probe Assemblies

20340	1½" rubber probe holder <i>for 3 probe assembly</i>
20355	Stainless cover, only
20356	Plastic cover, only



E-Zee's Kleen Flo[®] 4x4 Liquid Level Control

Circuit board is designed for 3 probe system. It is constructed with the strong screw type connectors.





Water Tight Control Box



20430 240 circuit board only (needs contactor) 20319 Contactor, 240 volt coil 20431 Control box with mounting plate and board (contactor)

240 Volt Input

20431 Control box, with mounting plate and board (no probes) 20434 Control box, with 20345 – 16" probe assembly 20436 Control box, with 20349 – 19" probe assembly **20438** Control box, with 20346 – 22¹/₂" probe assembly 120 Volt Input 20450 120 circuit board only (needs contactor) 20320 Contactor, 120 volt coil **20451** Control box, with mounting plate and board (no probes) 20454 Control box, with 20345 - 16" probe assembly 20456 Control box, with 20349 - 19" probe assembly 20458 Control box, with 20346 - 221/2" probe assembly 20332 Plastic box with mounting plate, less board 99973 Box only with lid, for LLC's 20425 Optional red and green LED kit 20490 Snap track, for 20430, 20451 and 20471 20486 Momentary On/Off Switch 20487 Milk/wash/off toggle switch 20425 99976 2 Amp breaker

The above level control and circuit board are also available for **12 VOLT.** Please use the part numbers listed below.

- **20471** 12 volt DC control box with board, *(no probes)*
- 20470 2 volt DC board only (needs contactor)
- 67620 Heavy-duty 12 volt DC relay #120-901





New style replacement board, with SnapTrack, for Surge®LLC, designed to replace the Surge® 28000 liquid level control board

> **10726** Pump down switch, for Surge LLC control box

RECEIVER GROUPS

Replacement Box for BouMatic® Receiver Groups

FEE





20075	Complete LLC Control box		
	INCLUDES: Air injector board, LLC board, and Kleen Flo® 12 pulsation board Input Voltage 240		24VA
20079	Complete LLC Control box	20060	- 000
	INCLUDES: Air injector board, LLC board, and <u>USED</u> 5-dip BouMatic® pulsation board		-
20083	LLC Control box, LESS pulsation board		
20069	Small transformer, <i>for BM master control panel,</i> 120 or 240V AC input / 24V AC output		HIL IKLEER Rodel A PT. NO.
20060	Circuit board for BM air injector	20061	- 🗧 🗄
20061	Wiring Harness for 20060 air injector board		0.12

Kleen Flo® Liquid Level Control

Designed for a Float probe system • 240 volt input • Water-tight control box

20307	Kleen Flo® LLC, 240 volt, with board, less probe assembly
20305	Kleen Flo® LLC, 240 volt, with board and 20010 float probe assembly
20305-1	Kleen Flo® LLC, 240 volt, with retainerless float probe assembly
20321	Contactor, for 20307, 24 volt AC
99973	Box only, with lid, for LLC's
20313	Circuit board, float style, interchanges with original
20316	Wiring harness, for 20313 LLC board
20304	Kleen Flo® LLC, <u>12 VOLT</u> , with board and 20010 float probe assembly
20308	Control box, 12 VOLT, with board, less probe assembly
20486	Momentary On/Off Switch
20487	Milk/wash/off toggle switch
99976	2 Amp breaker







33

Phone: 888-880-3933

Liquid Level Controls

RECEIVER GROUPS



Replacement BM Float Style Probe Assembly and Replacement Parts



20010	Probe assembly complete, <i>with reed switch, with Junction box,</i> <u>collar</u> and new style float		
20010-1	 Probe assembly complete, with reed switch, with Junction box clip and new style float 		
Replace	ment Parts		
20020	42" Reed switch, for new style plastic or stainless float probe		
20020-1	60" Reed switch, for new style plastic or stainless float probe		
20025	Reed switch, for old style stainless float probe		
20019	11/2" long insert, for reed switch		
10094	Rubber 1½" probe holder, with ¾6" hole		
10095	Rubber 2" probe holder, with 3/16" hole		
10101	Rubber 1½" probe holder, <i>with ½" hole</i>		
20012	Stainless rod only, for float style probe		
20014	Junction box, for BM style probe		
20016	Clip, for Kleen Flo® probe assembly		
20018	Stainless steel collar, for Kleen Flo® probe assembly		
20030	Stainless float, for BM probe, with clip		
04113	Hairpin clip, for BM style probe (2 needed)		

ZEE

31"

MILK PUMPS & PARTS

Replacement Milk Pump Seal Kits

Seal Kit for Ben Anderson® 59895 INCLUDES: 59894 Carbon seal 14757 Ceramic seal 59886 O-ring 14766 New style body gasket 59899 4" gasket (old style)	Seal Kit for N/S Ben Anderson® 14768 INCLUDES: 14757 Ceramic and rubber seal 14770 Rotating head assembly 14766 New style body gasket	1 HP Kleen Flo® and Ben Andersen® Seal Assembly 14810 INCLUDES: 14770 Rotating head assembly 14757 Ceramic seal assembly
Seal Kit for External Thomsen® 59750 INCLUDES:	Seal Kit for Internal Thomsen® 59760 INCLUDES:	Seal Kit for Sta-Rite® 59890 INCLUDES:
59771Rotary seal assembly59770Ceramic seal59794Housing o-ring for #459795Housing o-ring for #559796Housing o-ring for #659765Impeller clip	59762Teflon seal59793O-ring59761Spring59794Housing o-ring for #459795Housing o-ring for #559796Housing o-ring for #659765Impeller clip	59887 Shaft seal 59888 Head gasket 59886 O-ring (standard) 59885 O-ring (larger)
Seal Kit for Old Style Surge® 10795 INCLUDES: 10717 Carbon seal 10718 Green grommet 10716 Small e-clip 10417 Tri clamp flapper 10418 Surge style flapper 10713 Large 4" head gasket 54326 11/2" Gasket	Seal Kit for New Style WF Surge® 10705 INCLUDES: 10712 Ceramic seal 10724 Rotary seal assembly 10716 Small e-clip 10713 Large 4" head gasket 10723 Set screw 10721 Stainless collar 10722 PVC sleeve	Seal Kit for SP-41 10750 INCLUDES: 14756 Ceramic seal with rubber 10755 Teflon seal 59793 O-Ring 10754 Spring
59970 INCLUDES: • Rotating head assembly • Ceramic seal assembly	14770 Rota	b: D-Style DeLaval® d gasket amic seal embly 10395 INCLUDES: 10428 Rubber seal 10426 Ceramic seal
		500

Phone: 888-880-3933

E-Zee Milking Equipment, LLC

Fax: 877-204-7628

MILK PUMPS & PARTS

Wall Mount

1 HP

10432	D-style Kleen Flo® milk pump,
	with 1 HP Magnetek single phase motor
10434	D-style Kleen Flo® milk pump, with 1 HP Sterling S/S 1 phase motor
10402	D-style Kleen Flo® milk pump, with 1 HP WEC S/S 3 phase motor
10411	D-style Kleen Flo® milk pump, less motor (for 1 HP)
1½ HP	
10502	D-style Kleen Flo® milk pump, <i>less motor, (for 1½ HP</i>)

Floor Mount

1 HP

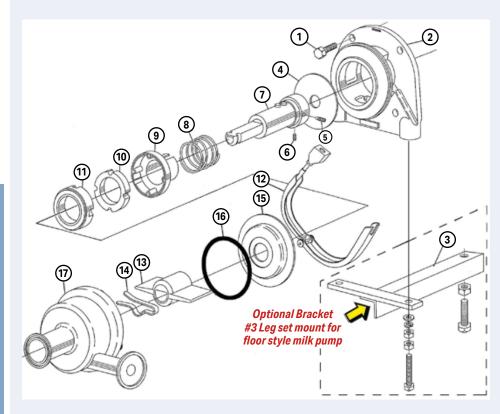
10437	D-style Kleen Flo [®] milk pump, <i>with 1 HP Magnetek single phase motor</i>
10401	D-style Kleen Flo® milk pump, with 1 HP Sterling S/S 1 phase motor
10403	D-style Kleen Flo® milk pump, with 1 HP WEC S/S 3 phase motor
10413	D-style Kleen Flo® milk pump, <i>less motor (for 1 HP)</i>
1½ HP)
10404	D-style Kleen Flo [®] milk pump, <i>with 1½ HP WEC S/S</i> <i>single phase motor</i>
10405	D-style Kleen Flo® milk pump, with 1½ HP Sterling 3 phase motor
10503	D-style Kleen Flo® milk pump, less motor (for 1½ HP)

Parts for D-Style Kleen Flo® Milk Pump

Illustration pg. 159

1	10422	Housing mount bolt, ¾ x 1"
2	10431	SS mount, for milk pump housing
3	10433	SS adjustable T-brackets, converts highline to floor mount
4	10424	Rubber shaft slinger
5	10398	Set screw, <i>keyway style</i>
6	10399	Set screw, standard style
7	10213	Shaft, <i>new style</i>
8	10429	Spring
9	10425	Stainless collar
10	10428	Rubber seal
11	10426	Carbon seal

40	10400	
12	10423	Housing clamp
12a	10430	Washer, for clamp pin
13	10391	SS impeller, for 1 HP
13a	10392	Plastic impeller, for 1 HP
13b	10393	SS impeller, for 1½ HP
14	10394	Shaft clip
15	10210	Backplate
16	10427	4" o-ring
17	10520	SS housing, for 1 HP
17a	10421	SS housing, for 1½ HP



Replacement Rebuild Kit for D-Style Kleen Flo® #10395


INCLUDES:				
10428	(#10) rubber seal			
10426	(#11) carbon seal			
10427	(#16) 4" o-ring			



10395

MILK PUMPS & PARTS

Replacement Kleen Flo[®] B Style Milk Pumps & Parts





2

E-Zee Milking Equipment, LLC

10

4

3

9

Illustrations pgs. 160-161



- These are direct replacement and interchange with original Thomsen[®]
- A quality built pump suitable for most applications.
- Known to be a dependable milk pump in the dairy industry.
- Additional configurations available upon request.
- All pumps listed are without motors.
- Pumps can be ordered and shipped fully assembled with motor.
- Left/Right hand discharge determined by facing inlet.

Please call our Pump Division at 1-888-304-6276 for technical support.

Part#	Model	Inlet	Outlet	Impeller	Shaft	Discharge	RPM	Seal	Motor
1HP									
59700	#4	1.5"	1.5"	3%"	5⁄8"	Standard	3450	Ext.	56-C
59701	#4	1.5"	1.5"	3%"	5⁄8"	Reduced	3450	Ext.	56-C
					1½ H	Р			
59704	#4	1.5"	1.5"	3%"	5⁄8"	Standard	3450	Ext.	56-C
59705	#4	1.5"	1.5"	3%"	5⁄8"	Reduced	3450	Ext.	56-C
2 HP									
59708	#4	1.5"	1.5"	31⁄8"	5⁄8"	Standard	3450	Ext.	56-C
59710	#4	1.5"	1.5"	31⁄8"	7⁄8"	Standard	3450	Ext.	145-TC
59707	#4	1.5"	1.5"	31⁄8"	⁵ /8"	Reduced	3450	Ext.	56-C
59706	#4	1.5"	1.5"	31⁄8"	7⁄8"	Reduced	3450	Ext.	145-TC
59709	#4	2"	1.5"	31⁄8"	⁵ /8"	Standard	3450	Ext.	56-C
59711	#4	2"	1.5"	31⁄8"	7⁄8"	Standard	3450	Ext.	145-TC
59730	#4	2"	1.5"	31⁄8"	7⁄8"	Reduced	3450	Ext.	145-TC
59712	#4	2"	2"	31⁄8"	7⁄8"	Standard	3450	Ext.	145-TC
59703	#4	2"	1.5"	31⁄8"	5⁄8"	Reduced	3450	Ext.	56-C
				2 HP Le	efthand	Discharge			
59732	#4	1.5"	1.5"	37⁄8"	5⁄8"	Reduced	3450	Ext.	56-C
59733	#4	1.5"	1.5"	31⁄8"	7⁄8"	Reduced	3450	Ext.	145-TC
59736	#4	1.5"	1.5"	31⁄8"	7⁄8"	Standard	3450	Ext.	145-TC
59731	#4	2"	1.5"	31⁄8"	7⁄8"	Reduced	3450	Ext.	145-TC
59734	#4	2"	1.5"	31⁄8"	⁵ /8"	Reduced	3450	Ext.	56-C
59735	#4	2"	2"	31⁄8"	7⁄8"	Reduced	3450	Ext.	145-TC

Note: 1.5" x 1.5" left hand housing now available in full discharge upon request

					2 HI	2			
59713	#5	2"	1.5"	41⁄8"	7⁄8"	Standard	3450	Ext.	145-TC
59714	#5	2"	2"	41⁄8"	7⁄8"	Standard	3450	Ext.	145-TC

NOTE: #4 pumps are available with a reduced discharge port to use a rubber flapper check valve

Kleen Flo® T Style #5, #6 & #8 Milk Pumps

Part#	Model	Inlet	Outlet	Impeller	Shaft	Discharge	RPM	Seal	Motor	_
					3HI	D				
59715	#5	2"	1.5"	43⁄8"	7⁄8"	Standard	3450	Ext.	145-TC	
59717	#5	2"	2"	4%"	11⁄8"	Standard	3450	Ext.	182-TC	_
59718	#5	2"	2"	4%"	7⁄8"	Standard	3450	Ext.	145-TC	
59719	#5	2"	1.5"	41⁄8"	11⁄8"	Standard	3450	Ext.	182-TC	
59723	#6	2"	1.5"	4%"	7⁄8"	Standard	3450	Ext.	145-TC	
59721	#6	2"	1.5"	41⁄8"	7⁄8"	Standard	3450	Int.	145-TC	
59720	#6	2"	2"	41⁄8"	7⁄8"	Standard	3450	Int.	145-TC	
59722	#6	2"	2"	5%"	11⁄8"	Standard	1800	Int.	182-TC	
59728	#6	2"	2"	5%"	11⁄8"	Threaded	1800	Ext.	182-TC	1
59729	#6	2"	2"	5%"	11⁄8"	Threaded	1800	Int.	182-TC	
5HP										
59680	#5	2"	2"	4%"	11⁄8"	Standard	3450	Ext.	184-TC	
59716	#5	2"	2"	41/8"	11⁄8"	Standard	3450	Int.	184-TC	-
59726	#6	2"	2"	5 % "	11⁄8"	Standard	3450	Int.	184-TC	-
59727	#6	2"	2"	51%"	11⁄8"	Threaded	3450	Int.	184-TC	-
59740	#8	3"	2"	67⁄8"	11⁄8"	Threaded	3450	Int.	184-TC	_
59741	#8	3"	2"	67⁄8"	11⁄8"	Standard	1800	Int.	184-TC	_
					71⁄2H	IP				_
59739	#8	3"	2"	7%"	11⁄8"	Threaded	1800	Int.	215-TC	
59742	#8	3"	2"	7%"	1%"	Standard	1800	Int.	213-TC	_
59745	#8	3"	2"	7%"	1%"	Threaded	1800	Int.	213-TC	_
					10 H	IP				_
59743	#8	3"	2"	71⁄8"	1%"	Standard	1800	Int.	215-TC	
59746	#8	3"	2"	71/8"	1%"	Threaded	1800	Int.	215-TC	_
59747	#8	3"	2"	71⁄8"	1%"	Thrd x Clamp	1800	Int.	215-TC	_
59748	#8	3"	2"	71⁄8"	1%"	Clamp x Thrd	1800	Int.	215-TC	_
59738	#8	3"	2.5"	71⁄8"	1%"	Standard	1800	Int.	215-TC	_
59744	#8	3"	3"	71/8"	1%"	Standard	1800	Int.	215-TC	_
59749	#8	3"	3"	71/8"	1%"	Clamp x Thrd	1800	Int.	215-TC	_



Illustration pg. 160

The Difference Between Reduced Discharge and Standard (Full Discharge)

- The reduced discharge allows a rubber check valve flapper to seal directly on the end of the outlet
- The standard discharge requires an in-line ball check valve
- The reduced discharge option is only available in the #4 pump
- Pumps #5, #6, and #8 are available in full discharge clamp or thread



Reduced Discharge

Requires rubber check valve

Standard (Full Discharge)



Requires in-line ball check valve

QUESTIONS? Contact John Lapp in our Pump Division: 888-304-6276

39

Kleen Flo® T Style Milk Pump Parts & Seal Kits

MILK PUMPS & PARTS

	Suppose Suppose <td< th=""><th>Shafts Image: Single Single</th></td<>	Shafts Image: Single
	Set ScrewsImage: Set ScrewsImage: Set ScrewsImage: Set ScrewsImage: Set ScrewsImage: Set	Seal Kits
S	Clamps 59789 For #4 59789 For #4 59628 For #5 59827 For #6 59799 For #8 59535 T-Bolt, for clamp 59536 T-Handle, for clamp	59750 For #4, #5 & #6, external seal 59756 For #4, #5 & #6, internal seal 59760 For #4, #5 & #6, internal seal 59767 For #8, external seal 59763 For #8, internal seal 59770 Ceramic wear ring, for #4, #5 and #6 59771 Rotary seal, for #4, #5 and #6 59772 Example 1 Example 1 Example 1
MILK PUMPS & PARTS	O-rings 59794 59795 59794 59796 59795 59796 59795 59796 59795 59796 59795 59796 59795 59796 59795 For #6 59795 59540	59782 59783 59782 For #4, external seal 59787 For #5, external seal 59791 For #6, external seal 59778 For #8, external seal 59783 For #4, internal seal 59783 For #4, internal seal 59784 For #5, internal seal 59785 For #6, internal seal 59786 For #8, internal seal

40

Kleen Flo® T Style Milk Pump Parts & Seal Kits



59578

59576

59577

59578

59651

59652

59650

59654

For #4, 3%"

For #4, 3%"

For #4, 3%"

For #5, 41/8"

For #5, 4%"

For #5, 4%"

For #5, 4%"



Impellers

59657

For #6, 3%"

For #6, 4%"

For #6, 4%"

For #6, 47/8"

For #6, 51/8"

For #6, 5%"

For #6, 5%"

59662

59659

59660

59655

59656

59658

59657



59671

59664	For #8, 61⁄8"	
59667	For #8, 61/8"	
59668	For #8, 71/8"	
59669	For #8, 7%"	
59670	For #8, 7%"	
59671	For #8, 71/8"	

Impeller Clips

59765	For #4, #5 & #6	_
59764	For #8	



59765	For #4, #5 & #6
59764	For #8
00101	



59788	For #4,	11⁄2" x 11⁄2"	clamp	59
59788-1	For #4,	11⁄2" x 11⁄2"	left hand discharge, clamp	59
59790	For #4,	11⁄2" x 11⁄2"	left reduced discharge, clamp	59
59825	For #4,	11⁄2" x 11⁄2"	reduced discharge, clamp	59
59826	For #4,	2" x 1½"	clamp	59
59822	For #4,	2" x 1½"	reduced discharge, clamp	59
59821	For #4,	2" x 2"	left reduced discharge, clamp	59
59823	For #4,	2" x 1½"	left reduced discharge, clamp	59
59780	For #4,	2" x 2"	clamp	59
59836	For #5,	11⁄2" x 11⁄2"	clamp	59
59798	For #5,	2" x 2"	clamp	59
59800	For #5,	2" x 1½"	clamp	

59824	For #6,	2" x 2"	clamp	
59834	For #6,	2" x 1½"	clamp	
59835	For #6,	2" x 2"	threaded	
59832	For #8,	3" x 3"	clamp	
59837	For #8,	3" x 2½"	clamp	
59830	For #8,	3" x 2"	clamp	
59833	For #8,	3" x 3"	threaded	
59831	For #8,	3" x 2"	threaded	
59839	For #8,	3" x 3"	threaded x clamp	
59840	For #8,	3" x 2"	clamp x threaded	
59841	For #8,	3" x 2"	threaded x clamp	

Milk Pump Motors

MILK PUMPS & PARTS



Premium Efficient Stainless Steel Motors

Can be used on variable speed drives. Exceeds the demands of the dairy industry. Worldwide motors are built to handle high-pressure wash downs.

THREE PHASE - 208-230/460 Volt

3450 RPM with base

21500	1 HP	% keyed shaft	56 C	
21501	11⁄2 HP	% keyed shaft	56 C	
21502	2 HP	% keyed shaft	56 C	
21503	2 HP	% keyed shaft	145TC	
21535	3 HP	% keyed shaft	145TC	



Sterling Premium Stainless Steel Motors

THREE PHASE - 208-230/460 Volt

3450 RPM with base

21598	1 HP	Surge® replacement milk pump motor						
21574	1 HP	Threaded shaft motor for BM and UN						
1800 RPM with base								
21515	1 HP	% keyed shaft	56 C					
21516	11⁄2 HP	% keyed shaft	56 C					
21517	2 HP	% keyed shaft	56 C					
21518	2 HP	% keyed shaft	145TC					

SINGLE PHASE - 120/240 Volt

3450 RPM with base

21544	1 HP	% keyed shaft	56 C	
21545	11⁄2 HP	% keyed shaft	56 C	

SINGLE PHASE - 240 Volt only / Reversible

3450 RPM with base

White Epoxy coated Wash Down Duty with Stainless C-Face mount				
21597	1 HP	Surge® replacement milk pump motor		
21575	1 HP	Threaded shaft motor for BM and UN		

ROLLED STEEL MOTORS RUN COOLER THAN STAINLESS



21544



21575

1 Year Warranty

C-Face Motors for Milk Transfer Pumps Sterling Premium Stainless Steel Motors *Can be used on variable speed drives. Exceeds the demand of the dairy industry.*

Sterling motors are built to handle high-pressure wash downs! AVAILABLE IN 5 to 10 HP

THREE PHASE – 208-230/460 volt

With Base • Stainless Steel – TEFC					
21538	3 HP	3600 rpm	1%" keyed shaft	182-TC	
21539	3 HP	1800 rpm	1%" keyed shaft	182-TC	
59850	5 HP	3600 rpm	1%" keyed shaft	184-TC	
59851	5 HP	1800 rpm	1%" keyed shaft	184-TC	
59853	71∕2 HP	1800 rpm	1%" keyed shaft	213-TC	
59855	10 HP	1800 rpm	1%" keyed shaft	215-TC	



59853

Sterling Wash Down Duty Motors

THREE PHASE – 208-23	30/460 volt
-----------------------------	-------------

With Base	With Base • White Epoxy Painted • TEFC					
59842	5 HP	3600 rpm	1%" keyed shaft	184-TC		
59843	5 HP	1800 rpm	1%" keyed shaft	184-TC		
59845	71∕2 HP	1800 rpm	1%" keyed shaft	213-TC		
59847	10 HP	1800 rpm	1%" keyed shaft	215-TC		

Sterling Tank Washer Motors

³/₄ HP motor with 56-J threaded shaft, 1 phase

11/2 HP motor with 56-J threaded shaft, 1 phase 21579-WB 11/2 HP Sterling Stainless Steel 1 phase motor with base

Weld-on base for Sterling Stainless motor, 56-C

SINGLE PHASE - 120/240 Volt



59847



21578

Phone: 888-880-3933

21578

21579

21619

ΗP

1

1

1.5

2

2

3

3

3

5

5

7.5

10

59862

59863

59864

59871

59865

59866

59867 59868

59869

59870

RPM

3600

1800

3600

3600

3600

3600

3600

1800

3600

1800

1800

1800

Frame

56-C

56-C

56-C

56-C

145-TC

56-C

182-TC

182-TC

184-TC

184-TC

215-TC

215-TC

3 Phase Motors



FEATURES

- Aluminum body motor •
- Runs cooler than a stainless motor •
- Washdown duty with a stainless steel shaft •
- Inverter rated with a 15:1 constant torgue for VFD use •
- C-Face
- 208-230/460 Volt

2 Year Warranty

Single Phase Motors

FEATURES

- High efficiency dual cap design •
- Stainless steel nameplate •
- Powder-coated RAL7024 graphite gray •
- Full die-cast aluminum frame •
- Solid state switch •
- C-Face

SINGLE PHASE - 120/240 Volt

21550	1 HP	% keyed shaft	3450 RPM
21551	11⁄2 HP	% keyed shaft	3450 RPM
21556	2 HP	% keyed shaft	3450 RPM
21557	2 HP	% keyed shaft	3450 RPM



21556

Milk Pump Motors





- TEFC
- 3 phase
- 208-230/460

59811	3 HP	3600 RPM	1%" shaft	182-TC	
59812	3 HP	1800 RPM	1%" shaft	182-TC	
59810	5 HP	3600 RPM	1%" shaft	184-TC	
59815	5 HP	1800 RPM	1%" shaft	184-TC	
59817	7½ HP	1800 RPM	1%" shaft	213-TC	
59818	10 HP	1800 RPM	1%" shaft	215-TC	





Extra High Torque Farm Duty Motor

- 1.15 Service Factor
- TEFC
- Single phase
- 1800 RPM

59803	3 HP	11⁄8" shaft	184-TC
59805	5 HP	11⁄8" shaft	184-TC
59807	71∕2 HP	1%" shaft	215-TC
59809	10 HP	1%" shaft	215-TC



A Motor Designed by A.O. Smith / Magnetek for Dairy Milk Pumps

FEATURES

- Wash Down Duty Motor
- Stainless Steel Shaft
- Weatherproof

- TENV3600 RPM
- . 60 • Sir

B-583

- Permanent Split Capacitor
- Single Phase 240 Volts ONLY

FOR DELAVAL® MILK PUMPS

21583 1 HP 5% keyed shaft

FOR BOUMATIC® MILK PUMPS

21584	1⁄2 HP	threaded shaft	B-584	
21585	3⁄4 HP	threaded shaft	B-585	
21586	1 HP	threaded shaft	B-586	



1 Year Warranty

ImPulse CL

The ImPulse CL milk pump controller system is an adjustable probe level VSD system. The ImPulse CL is a continuous level variable speed milk pump system using a 4-20ma signal with 1" resolution and is available in four sizes. The CL allows you to have different min/max speed settings for milk and wash which allows you to optimize your milk cooling capabilities and can be customized for each receiver. The CL offers an optional overflow alarm feature to alert you if the receiver starts to flood or if there are trip codes, as well as a clean-in-place (CIP) feature for positive displacement milk pumps.



Continuous Speed Milk Pump Controllers -Less Probe

Part#	HP	Volts	Phase	
35150NP	2HP	230	Dual Rate 1 & 3	
35160NP	2HP	460	3	
35155NP	3HP	230	Dual Rate 1 & 3	
35165NP	3HP	460	3	
35170NP	5HP	460	3	

Continuous Level Probe & Float

34902NP	24" length – <i>18" read range</i>
34903NP	30" length – <i>24" read range</i>
34904NP	40" length – <i>34" read range</i>
34906NP	60" length – <i>54" read range</i>
R03402NP	Sensing strip for 24" probe
R03403NP	Sensing strip for 30" probe
R03404NP	Sensing strip for 40" probe
R03406NP	Sensing strip for 60" probe
R03530NP	SS Float 1.4"
10101	Rubber 1½" probe holder with ½" hole, for ImPulse CL and III
	Control Relays – 6amp 250V
P29753NP	220V AC/DC
P29752NP	120V AC/DC

1 237 3311	2200 A0/D0
P29752NP	120V AC/DC
P29751NP	24V AC/DC
P29750NP	12V AC/DC

Miscellaneous Parts

29700NP	Shielded Power Cable for VSD – 16 AWG, 4 Conductor, 12A Cont – per foot
29710NP	18/2 Shielded control cable, per foot
R35505NP	Deluxe overflow alarm, amber strobe
R35506NP	Deluxe overflow alarm, red strobe
R35510NP	Economy overflow alarm, red LED & audible tone
R03517NP	IDEC rotary DP-DT switch
R03518NP	IDEC push button momentary DP-ST switch
Probe	Assemblies and Parts for ImPulse III
35002NP	24" Probe assembly
35003NP	30" Probe assembly
35001NP	40" Probe assembly
35006NP	60" Probe assembly
R03509NP	1.5" SS Float with Magnet,

1.5" OD x 1.5" OD x 0.555" ID

R03630NP

R03631NP

R03632NP

R03633NP

R03634NP

Impulse CL Replacement Inverters (Less Keypad)

2HP 230V CL Inverter Only 1& 3 Phase

3HP 230V CL Inverter Only 1 & 3 Phase

2HP 460V CL Inverter Only 3 Phase

3HP 460V CL Inverter Only 3 Phase 5HP 460V CL Inverter Only 3 Phase



R35505NP



35002NP

46

Milk Pump Controllers & Contactors



WD4X

Milk Pump Phase Converter

FEATURES

- Installs between the current LLC board and the motor.
- This inverter can be used on any LLC system without the need to change the probe or LLC board.
- Single Phase motors can be a challenge because of repetitive start up in a milk receiver system.
- Installing this inverter means you can now use a 3-phase motor on a single phase system, thus eliminating switch and capacitor problems and also provides a soft start.
- Motor speed can be adjusted to reduce milk flow speed to better maximize the benefits of a plate cooler.



21682 Inverter for milk pump motor Single phase input to 3 phase output, up to 2 HP motor, WD4X, Nema 4 enclosure

Definite Purpose Contactors



FEATURES

- Cushioned, isolated coil reduces vibration & noise
- Large terminals for easy wiring
- Universal mounting backplate



2 Pole		
Part#	FL Amps	Coil Voltage
20319	30	208-230
20320	30	110-120
20321	30	24

2 Dal

3 Pole		
Part#	FL Amps	Coil Voltage
20317	30	110
20318	40	240
20312	40	110
20311	50	240
20310	50	110
20309	50	24
20314	60	220
20315	60	110

Misc. Replacement Milk Pump Parts

MILK PUMPS & PARTS



Surge

10730	Milk Pump housing, with Surge ferrule - right hand
10732	Milk Pump housing, with Tri clamp ferrule - right hand

- **10733** Milk Pump housing, with Surge ferrule left hand
- **10734** Milk Pump housing, with Tri clamp ferrule - left hand







10725 New Style backplate *for Surge® Milk Pump*



Shaft for SP-41 milk pump, %th keyed



59905	Replacement shaft for SP-51 milk pump, 7%" keyed
59906	Replacement shaft for SP-51 milk pump, 5%" keyed
59904	Replacement retaining pin for SP-51 milk pump shaft

10729 4 Blade Impeller, for Surge® milk pump

Sta-Rite Universal 59892 59882 59881 **3 Blade Impeller** Backplate Housing gasket for Sta-Rite® milk pump for U/N milk pump for U/N milk pump ZEE 59886 59886 0-ring for U/N, Sta-rite®& Ben Anderson® milk pumps 0-ring 59880 for U/N, Sta-rite®& [Illustrations pg. 162] Seal for U/N milk pump Ben Anderson[®] milk pumps

48

Phone: 888-880-3933

E-Zee Milking Equipment, LLC

Fax: 877-204-7628

Transfer Hose and Fittings

Transfer Hose and Fittings

Hose and fittings custom made to size and specification. Available in 1.5", 2", 2.5" and 3" Tri-Clamp Bevel Seat with nut. *Please call 1-888-304-6276 for a guote*

FEATURES & ADVANTAGES:

- Extreme Flexibility Designed for maximum flexibility, bends easy around tanks and equipment
- Temperature range Low -22 degrees (F) / High 226 degrees (F)
- Smooth cover Designed for easy cleaning, no gaps or crevices for dirt or bacteria to hide
- Can be used for CIP with the pressed-on KOA sanitary fittings.







KOA Fittings Every KOA Sanitary Fitting is certified to meet the 3-A Sanitary Standard for Sanitary Fittings.

Economy Hose and Fittings

PVC clear standard hose with white helix smooth wall – max temp. = 130 degrees



Hose	T-Bolt clamps
59500 1.5"	59503 1.5"
59501 2"	59504 2"



Fittings

59469	1½" bevel seat adapter, <i>with nut x 1½" flared hose end</i>
59470	2" bevel seat adapter, with nut x 2" flared hose end
59471	3" bevel seat adapter, with nut x 2" flared hose end
59472	3" bevel seat adapter, with nut x 3" flared hose end
59479	1½" tri-clamp adapter x 1½" flared hose end
59480	2" tri-clamp adapter, x 2" flared hose end
59481	3" tri-clamp adapter, x 2" flared hose end
59482	3" tri-clamp adapter, x 3" flared hose end

Milk Pump Valves and Drains

MILK PUMPS & PARTS

78470	4" Vacuum Drain Valve
78471	Diaphragm for 4" drain valve
78473	%" Clear hose for vacuum drain valve (per foot)
78474	%6" Clear hose for vacuum drain valve (per foot)
78460	1½" elbow with ¾" ID nipple and drain valve assembly
78459	2" elbow with %" ID nipple and drain valve assembly
	Drain Valve Elbows

78465	1½" elbow	with	%″ID	bottom outlet
78466	1½" elbow	with	1⁄2"ID	bottom outlet
78467	1½" elbow	with	%″ID	bottom outlet
78431	1½" elbow	with	1⁄2" ID	left handed outlet
78432	1½" elbow	with	1⁄2" ID	right handed outlet
78433	1½" elbow	with	%″ <i>ID</i>	right handed outlet
78433-1	1½" elbow	with	%″ <i>ID</i>	left handed outlet
78437	1½" elbow	with	1⁄2" ID	parallel outlet
78434	2" elbow	with	1⁄2" ID	left handed outlet
78435	2" elbow	with	1⁄2" ID	right handed outlet
78439	2" elbow	with	1⁄2" ID	parallel outlet
78462	2" elbow	with	%″ ID	bottom outlet
78463	2" elbow	with	1⁄2" ID	bottom outlet for drain valve
78464	2" elbow	with	5⁄8″ ID	bottom outlet for drain valve



Plastic Pneumatic Hose Shutoffs

21880	For 5%" ID with plastic barb connection
21882	For 5%" ID with 5/32" connection
21890	For ¾ – ⅛" ID with ⅔2" connection
21892	For ¾ – ⅛" ID with ¼" connection
21895	Rubber Boot for pneumatic hose shutoff
21896	Holder for pneumatic hose shutoff
21897	3 pc repair kit for pneumatic hose shutoffs

Ball Sizes:

FEE

For 1½" valve 1¾" For 2" valve 1%"



78483	Large pinch clamp valve, vacuum operated, for %"to %" rubber or silicone hose
78484	Rubber boot cover for 78483 drain valve
78485	Large pinch clamp valve, vacuum operated, with 1½"elbow with 5%" nipple
78488	Rubber Strap, for Black Plastic Drain Valve
78487	U-cup seal, for high capacity black plastic drain
78476	Diaphragm only, for stainless pinch valve
78450-1	11/2" elbow, with 3/8" ID nipple, with 78483 pinch clamp valve
78454-1	1½" elbow, with 5%" ID nipple, <i>with 78483 pinch clamp valve</i>



1¹/₂" Milk Pump Flapper Valves

10415	Stainless flapper valve seat for milk pump check valve
10416	Rubber check valve for D style milk pump
10/10	Pubbar abaak valua far Surga®

- **10418** Rubber check valve for Surge®
- 10417 Small tri-clamp rubber check valve10419 Large tri-clamp rubber check valve



10468Stainless 1½" restrictor disc, with ½" pilot hole10469Stainless 2" restrictor disc, with ½" pilot hole



Phone: 888-880-3933

10430	1 1/2 55 check valve, with pin & ball
10438-1	11/2" SS check valve, with rubber coated ss ball
10439	Ball only, for 1½" check valve assembly
10439-1	Rubber coated SS ball, for 1½" check valve 10436 – Retaining clip, for 1½" milk pump check valve
10465	2" SS check valve, with pin & ball
10467	Ball only, for 2" check valve
10466	Retaining clip, for 2" milk pump check valve

10439-1

Kleen Flo[®] Milk Filter Assemblies

Kleen Flo[®] Milk Filter Assemblies

These side discharge filter assemblies are sold complete with the o-ring, flat white gasket and heavy duty clamp.





Miscellaneous Milk Filter Parts

38590 6" inline filter assembly, %" ID ports 38591 6" inline filter assembly, 3/" ID ports

38600 12" inline filter assembly, 5%" ID ports

38601 12" inline filter assembly, 3/" ID ports

38610 24" inline filter assembly, 5%" ID ports 38612 24" inline filter assembly, 3/4" ID ports 38614 24" inline filter assembly, %" ID ports

38594 Spring, for 6" assembly 38595 6" inline filter body, only

38604 Spring, for 12" assembly 38605 12" inline filter body, only

38616 Spring, for 24" assembly 38617 24" inline filter body, only

MILK PUMPS & PARTS

Filter Assemblies

Illustration pg. 163

and the second

19547 1" rubber filter grommet (Used in our assemblies)



19549 11/2" rubber filter grommet



20737 Top rubber discharge cap for 4%" tube filter, O/S smooth version



20734 Top discharge cap for 4%" tube filter



20736 Bottom discharge cap for 4⁷/₈" tube filter, *N/S ribbed*



20735 Bottom discharge cap for 41/8" tube filter, O/S smooth

Stainless Light Duty Strainer

Top: 121/2" Wide 20780 Light Duty Stainless Strainer **INCLUDES:** inside mesh strainer, o-ring and box of 100 filter disks 20781 O-Ring 20782 Stainless screen 20783 6¹/₂" filter disk for milk strainer (box of 100) 20784 Stainless ring with handle for #20780 strainer **COMES WITH A** 20784 **BOX OF FILTERS** Bottom: 5" Wide

Great For The Hobby Farmer!

52



Phone: 888-880-3933

Ken-Ag[™] and Schwartz Milk Filters

Sold in Case Lots Only

Ultra Flow

		_	
81000	2" x 24" Socks	D588	100 per box / 6 boxes per case
81001	2¼" x 12" Socks	D584	100 per box / 12 boxes per case
81002	2¼" x 24" Socks	D589	100 per box / 6 boxes per case
81003	21⁄2" x 24" Socks	D590	100 per box / 6 boxes per case
81004	2¾" x 23½" Socks	D591	100 per box / 6 boxes per case
81005	3¼" x 22" Tubes	D522	100 per box / 10 boxes per case
	Low Pi	ressure	1
81007	2¼" x 12" Socks	D567	100 per box/12 boxes per case
81008	2¼" x 24" Socks	D568	100 per box/12 boxes per case
	Filter Rol	ls & Str	ips
81020	18" x 200' Rolls, Non Gauze	D610	1 roll per box / 6 boxes per case
81021	12" x 15" Strips	D666	100 per box / 10 boxes per case
	Di	sks	
81023	6" Non-Gauze	D107	100 per box / 36 boxes per case
81024	6½" Non-Gauze	D110	100 per box / 36 boxes per case
81027	15" Milk Transfer System	D532	100 per box / 10 boxes per case

	47/11 471	D = / 7	
81031	47⁄8" x 17"	D547	50 per box / 10 boxes per case
81032	41/8" x 331/2"	D538	50 per box / 9 boxes per case
81033	47⁄8" x 36"	D539	50 per box / 6 boxes per case
	Brea	nk Proof Soc	ks
81036	2" x 24"	D576	100 per box / 6 boxes per case
81037	21⁄4" x 12"	D579	100 per box / 12 boxes per case
81038	2¼" x 24"	D577	100 per box / 6 boxes per case
81039	3" x 23%"	D572	100 per box / 6 boxes per case
81043	41/8" x 331/2"	D548	50 per box / 9 boxes per case
81044	4%" x 36"	D549	50 per box / 9 boxes per case
81045	4%" x 17"	D546	50 per box /1 0 boxes per case

Break Proof Tubes





Sold in Case Lots Only

Tuffy Pipeline Socks

81300	21⁄4" x 6"	4199.0635	100 per box / 10 boxes per case
81301	21⁄4" x 12"	4153.0636	100 per box / 12 boxes per case
81302	2" x 24"	4179.0637	100 per box / 6 boxes per case
81303	21⁄4" x 24"	4185.0637	100 per box / 6 boxes per case
81304	2¾" x 23½"	4174.0630	100 per box / 5 boxes per case
81305	3" x 23½"	4175.0630	100 per box / 5 boxes per case
81307	4%" x 17"	4197.0666	50 per box / 9 boxes per case
81308	4%" x 28"	4190.0666	50 per box / 9 boxes per case
81309	41/8" x 331/2"	4192.0666	50 per box / 9 boxes per case
81310	4%" x 36"	4194.0666	50 per box / 9 boxes per case
		End_O_I	ino

End-O-Line

81312	3¼" x 12" Flannel Socks 4231.8066	50 per box / 9 boxes per case
81317	2¾16" x 24" Flannel Pipeline Soc 4182.8030	ks 600 per box / 1 boxes per case

Tuffy Pipeline Sleeves 81318 35/16" x 221/4" 4603.0630 100 per box / 5 boxes per case

81319	3%16 X Z Z 74	4603.0630	100 per box / 5 boxes per case
81319	4%" x 17"	4196.0666	50 per box / 9 boxes per case
81320	41/8" x 331/2"	4643.0666	50 per box / 9 boxes per case
81321	4%" x 36"	4605.0666	50 per box / 9 boxes per case
		Tuffy Dis	SCS
81323	4%16"	4198.0649	200 per box / 18 boxes per case
		Filter – Clear	n Discs
81324	61⁄2"	4103.1444	100 per box / 36 boxes per case
81325	Half Case 6½"	4103.1441	100 per box / 18 boxes per case
81328	15"	4121.1435	100 per box / 10 boxes per case
		Fast Stuff	Roll
81329	12" x 200'	5224.0701	1 per box / 6 boxes per case
		Perfect-	Fit
81334	24" Coil & Retair	ner Kit, Tri-Clam	ip
		4801.0072	1 per box / 1 box per case
81336	Retainer Only, T	ri-Clamp	
	48	04.0099	1 per box / 1 box per case



Plate & Tube Coolers

MILK PUMPS & PARTS

Eco Plate	Coolers	
	Milk cooled	Gallons of water


Part#	Description	per (Gals.	hour Lbs.)	needed for max. gallons of milk
21010	31 - Plate Single Pass	450	3,870	1,350
21012	55 - Plate Single Pass	950	8,170	2,850
21014*	55 - Plate Dual Pass	450	3,870	1,350

Eco Parts

21016	Eco plate, with gasket
21018	Eco Inlet/outlet gasket
20807	Bracket, for Plate Cooler
21017	Eco Plate gasket, <i>only</i>



- A more economical, all • stainless, plate cooler
- Dual water ports for better cooling efficiency*
- Bracket included •
- 1" NPT water
- 11/2" Tri clamp milk inlets



21027	1 1/2" EZ external water solenoid valve,	120V AC	
21028	1" EZ solenoid valve,	24V DC	
21028-1	1" EZ solenoid valve,	12V DC	
21029	1" EZ solenoid valve,	24V AC	
21030	1" EZ solenoid valve,	120V	
21031	1" EZ solenoid valve,	240V	
40114NP	³ ⁄4" Dema solenoid valve NPT,	120V AC	
40122NP	³ ⁄4" Dema solenoid valve NPT,	230V AC	
21032	Coil only, for EZ solenoid valve,	120V	

21034 Rebuilt kit, for EZ 3/4" & 1" solenoid valve 20825 Stainless 11/2" woven mesh screen 10685 Stainless 11/2" perforated screen/gasket 20849 5 oz. tube of 1099 adhesive, for plate cooler

Parts for Skellerup M-Style Plate Cooler

20961	Inlet/outlet gasket, for M-Series plate cooler
20965	Plate with Gasket, for M-Series plate cooler
20963	Plastic spacer ring, for M-Series plate cooler

Phone: 888-880-3933

Dumping Stations & Parts

	Dumpin	g Stations & Parts	A VA
	Parts for Glass Quart Jar Moisture Trap Ball, for trap		
20237		38700 & 38750 🛛 🔏 🖌	
20248	Rubber drain check valve	INCLUDES:	
	Pumping/Dumping Station and Parts	61299 – bracket	N S S S S S
38700	Pumping station, with BA milk pump, 1HP Electric motor	38612 – inline filter 🛛 📎	
38750	Pumping station, with BA milk pump, 1HP Air motor	assembly	No Internet
38147	Dumping station wheel, small (requires 1 per station)	14 - C - 14	
38149	Dumping station wheel, large (requires 2 per station)	10	
38207	Hose dryer motor, <i>95 CFM</i>		
10299			- Contraction of the second seco
23251	1 0		
	6" Plastic trap ball	de-	R.
38205	Dumping station hose hooks	35	t
	Releaser Jar Parts	:	38612
38213	White cylinder gasket, for 1600 or 1800 releaser	-	
38220	Clear elbow with thread, 5%", for 1800 releaser		0.1.6
38215	Blue elbow with 3/8" ID, 1/2" thread, for 1800 releaser		
38211	Rubber seal, for releaser rod		
56217	Jar bracket gasket		The second second
56224	Restrictor with red cap, for Bender releaser		
56225	Red cap		
	Check Valves for Releasers and Parts		
38500		to the second seco	38100
	1" x 11/2" x 1" OD assembly, <i>for drain hose</i>	38207	38100
	1" x 1½" x 1" OD assembly, <i>for drain hose</i> 1½" glass to %" ID s/s assembly, <i>for large Bender releaser</i>	38207	Stainless
38525 38527	1" x 1½" x 1" OD assembly, <i>for drain hose</i> 1½" glass to %" ID s/s assembly, <i>for large Bender releaser</i>	38207	Stainless moisture trap
38525 38527 38545	1" x 1½" x 1" OD assembly, <i>for drain hose</i> 1½" glass to %" ID s/s assembly, <i>for large Bender releaser</i> 1½" glass to ¾" ID s/s assembly, <i>for large Bender releaser</i>	38207	Stainless
38525 38527 38545 38532	1" x 1½" x 1" OD assembly, for drain hose 1½" glass to %" ID s/s assembly, for large Bender releaser 1½" glass to ¾" ID s/s assembly, for large Bender releaser 1½" x 1½" x 1½" tee assembly, for small Bender releaser 1½" Tri-clamp x glass fitting ss check valve body only,	38207	Stainless moisture trap assembly for Bender
38525 38527 38545 38532	1" x 1½" x 1" OD assembly, for drain hose 1½" glass to %" ID s/s assembly, for large Bender releaser 1½" glass to ¾" ID s/s assembly, for large Bender releaser 1½" x 1½" x 1½" tee assembly, for small Bender releaser 1½" Tri-clamp x glass fitting ss check valve body only, for large Bender releaser 1½" Rubber flapper valve, for tri clamp fitting (large)	38207	Stainless moisture trap assembly for Bender

38532

Sputnik Wheels

70104	Air tire for back	wheels,	standard
38145	Bearing for air ti	re, ¾″	
38182	Hard swivel wheel with plate		
38187	Front wheel with	bearing	g, no plate
	Sputn	nik Mise	cellaneous Parts
38191	Pipe o-ring		
38190	V-type lid gasket		
38189	O-ring type lid g	asket	
38192	Grommet		
38202	1½" hose clamp	with wa	sher, for Sputnik grommet
38196	Drain gaskets,	1½"	thicker style
38196-1	Drain gaskets,	1½"	thinner style
38197	Drain gaskets,	2"	thicker style
38197-1	Drain gaskets,	2"	thinner style
38199	Drain gasket,	3"	



/8414 Replacement rubber drain elbow for DeLaval® Milk Pump

25170 For Evolution (JC)

WASHING


CIPs and Parts

These heavy-duty all stainless CIP racks are designed to fit almost any style of claw, including the 300cc or the Harmony®.

Heavy Duty Rack

	neary buly haok
10240	Heavy-duty CIP rack, <i>only</i>
10250	Complete assembly, less u-bolts, with WJ-GT cups for 06 shell
10252	Complete assembly, less u-bolts, with WJ-S cups for BM, Surge®& UN
10255	Complete assembly, less u-bolts, with JC cups for Evolution
10256	Complete assembly, less u-bolts, with WJ-G cups
10248	U-Bolt assembly, (2" ID x 3" long – 2 needed)
	Light-Duty Rack

10235	Light-duty wire style CIP rack, <i>only</i>
10234	Complete assembly, with JC cups for Evolution
10236	Complete assembly, with WJ-GT cups for 06
10237	Complete assembly, with WJ-S cups for BM & Surge®
10239	Complete assembly, with WJ-G cups
	Conewango Jetter Cups ONLY
	for Heavy-Duty, Light-Duty and Drawer Style CIP Racks
25160-1	For DL (WJ-GT), <i>Replaces 7350 & 27325</i>
25161-1	For BM, Surge, Vision (WJ-S), <i>Replaces 7330, 7340, & 7322</i>
25163-1	For large bore (WJ-G), <i>Replaces 7360</i>



U-bolts to mount the racks are sold separately 2 needed per rack

CIP Rack Assemblies

INCLUDES:

Stainless CIP tee, duckbill drain and 4 jetter cups




Kleen Flo[®] Drawer Style CIP Rack and Parts

Compact, high quality, stainless steel Drawer style CIP with excellent drainage. The rubber cups are a sturdy "snap in" style for quick attachment and removal. The bottom slot openings allow exceptional drainage.

- 10261Complete CIP Rack assembly, with WJ-GT rubber cups for DL, tee and duckbill10262Complete CIP Rack assembly, with WJ-S rubber cups for BM, tee and duckbill10263Complete CIP Rack, with JC cups for Evolution10265Drawer style CIP rack, only10268Black knob, for drawer10269Stop guide, for drawer
- **25160-1** Jetter cup, for DL (WJ-GT), Replaces 7350 & 27325
- **25161-1** Jetter cup, for BM, Surge[®], Vision (WJ-S), Replaces 7330, 7340, & 7322
- 25170 Conewango Jetter cup, for Evolution (JC)





56

CIPs and Parts

Illustrations pg. 163


Under Curb Sliding CIP

Assembly, with blocks - less Mounting Plate

NEW Part#	Description
10271-49.5MM	49.5MM under curb mount sliding CIP rack
10271-50.5MM	50.5MM under curb mount sliding CIP rack
10271-52MM	52MM under curb mount sliding CIP rack
10271-55MM	55MM under curb mount sliding CIP rack
10271-56.5MM	56.5MM under curb mount sliding CIP rack
10271-57MM	57MM under curb mount sliding CIP rack
10271-59MM	59MM under curb mount sliding CIP rack
10271-Custom	Custom under curb mount CIP rack
	Blocks, Only

10280-49.5MM 49.5MM delrin block for under curb CIP 10280-50.5MM 50.5MM delrin block for under curb CIP 10280-52MM 52MM delrin block for under curb CIP 10280-55MM 55MM delrin block for under curb CIP 10280-56.5MM 56.5MM delrin block for under curb CIP 10280-57MM 57MM delrin block for under curb CIP 10280-59MM 59MM delrin block for under curb CIP **Miscellaneous Parts** 0 1 (0 1: 1:1 10000

10200	Set of 2 mounting sinces
10273	Drain assembly, for Drawer or Fold Down CIP rack
10285	Stainless mounting plate, for Under Curb CIP rack





		Fold Down C	Illustrations pg. 163
	Tray Assembly, with blocks	~	
NEW Part#	Description	G EE	
10291-49.5MM	49.5MM fold down CIP tray		
10291-50.5MM	50.5MM fold down CIP tray		12" 2 ³ /4"Deep AVAILABLE
10291-52MM	52MM fold down CIP tray		
10291-55MM	55MM fold down CIP tray		
10291-56.5MM	56.5MM fold down CIP tray		
10291-57MM	57MM fold down CIP tray		
10291-58MM	58MM fold down CIP tray		
10291-59MM	59MM fold down CIP tray		81/2
10291-Custom	Custom fold down CIP tray		
	Blocks, only		Miscellaneous Parts
10301-49.5MM	49.5MM delrin block for fold down CIP	10273	Drain assembly, for Drawer or Fold Down CIP rack
10301-50.5MM	50.5MM delrin block for fold down CIP	10298	Set of 4 stainless bolts & nuts for fold down & under curb CIP
10301-52MM	52MM delrin block for fold down CIP	10299	Stainless collar with setscrew for fold down CIP
10301-55MM	55MM delrin block for fold down CIP	10270	Delrin reducer for CIP from 57mm to 51mm
10301-56.5MM	56.5MM delrin block for fold down CIP	10279	0-ring
10301-57MM	57MM delrin block for fold down CIP	10297	Hose reducer, for fold down CIP, ½" x 5%"
10301-58MM	58MM delrin block for fold down CIP	10296	Stainless elbow, for Fold Down CIP rack
10301-59MM	59MM delrin block for fold down CIP	10300	Setscrew, for Fold Down CIP block



Fits this style tray \mathbf{J}

10312

SS Style Handle

PEE



10309 Custom fold down CIP block for GEA tray



10309

Plastic Style Handle

Phone: 888-880-3933

10311 Fold down CIP block

10312 Fold down CIP block

10316 Replacement fold

down CIP block for GEA tray, custom size

for GEA tray, fits Vision

Shell - 57MM actual size

for GEA tray, fits Proflex Shell - 55MM actual size

Replacement H manifold for DL CIP

21775 Plastic H manifold, for fold down CIP for DL
21755 White radel CIP Rod, for H manifold
21756 Stainless CIP Rod, for H manifold
21761 Jetter cup for DL H block, for BM shell (7313)
21760-1 Jetter cup for DL H block, for Evolution & 06 shell (WC), Replaces 7312
21754 Replacement cable, for H manifold



Hand Sink

- Holds 4.5 gallons
- Dimensions 17¼"W x 16¼"L x 6½"D

78284 Faucet for hand sink

21385 Drain assembly, *with rubber stopper*, 1¾" threads





INCLUDES: 2 gaskets, 1- short plug and 1- long plug

INCLUDES: 1-3" tee, 2 gaskets, 1- short plug and 1- long plug

White Nylon Wash Plugs



2"

78392	4 piece 2" wash plug set, less tee	
	INCLUDES: 2 gaskets, 1- short plug and 1- long plug	
78390	5 piece 2" wash plug set	
	INCLUDES: 1-2" tee, 2 gaskets, 1- short plug and 1- long plug	
54327	2" Pipeline gasket	
54312	2" Tri clamp tee	
78394	Short 2" wash plug	
78395	Long 2" wash plug	



Milk Wash Diverter Valves

78365	Stainless 2"
78367	Stainless 21/2"
78369	Stainless 3"
78371	Stainless 4"

NASHING

78405 4 piece - 3" wash plug set, less tee

78400 5 piece - 3" wash plug set

543293" Pipeline gasket543133" Tri clamp tee78406Short 3" wash plug78407Long 3" wash plug

Assorted Valves

Air Blow Valve and Parts

Illustrations pg. 164

10668	1½" Air blow valve, for 1½ check Y, ¾" NPT
10670	2" Air blow valve, for 1½ check Y, ¾" NPT
10672	2½" Air blow valve, for 2"Y check, %" NPT
10674	Stainless top, for 2" & 21/2" air blow valve
10677	Spring, for 2" & 2½" air blow valve
10678	Stainless clip, for 2" & 21/2" air blow valve
10685	Stainless 1½" perforated screen/gasket
10695	Stainless 2" perforated screen/gasket
10681	Rubber shutoff, with stem, for 11/2", 2" & 21/2" air blow valve
10687	1½" filter (pack of 10), for 2" & 2½" air blow valve
10683	Plastic holder, for 2" & 2½" air blow valve
17130	1½" Heavy-duty clamp





10471

Y Check Valves

EPDM Gasket, PTFE Ball, 316L



10476 1½" Teflon ball *for Y check valve*

10478 2" Teflon ball *for Y check valve*

Illustrations pg. 164

96550	%" Backflush valve	Ē	
96650	¾" Backflush valve	Milling (Auf) acoust	
96531	Teflon block, for %"	7/16 x 20 thread	
96631	Teflon block, for ¾"	on teflon block	
96536	Spring	and cylinder	Cara
96538	Pin		1000
96548	Cylinder		-7
96541	Right hand plate, for %"		
96641	Right hand plate, for ¾"		500
96545	Threaded mounting plate		
96533	Left hand plate, <i>w/ tube, straight, for %</i> "		72
96643	Left hand plate, w/ tube, straight, for ¾"		ab T
96543-1	Left hand plate, w/ tube, threaded, for 5%"		0.5



78495 Honeywell limit switch *for washers*



78425 Older style MAC valves for Surge[®] Vacuum Wash Control

Phone: 888-880-3933

Kleen Flo Butterfly Valves

WASHING

VASHING

Tri clamp x Thread

17045 1¹/₂" Tri clamp x Thread 17046 2" Tri clamp x Thread **17047** 2¹/₂" Tri clamp x Thread 17048 3" Tri clamp x Thread

Seals (Black)

17051 11/2" Butterfly valve seal 17052 2" Butterfly valve seal 17053 2¹/₂" Butterfly valve seal 17054 3" Butterfly valve seal 17055 4" Butterfly valve seal Miscellaneous

17057	Knob for 11/2" 21/2"
17058	Knob for 3" & 4"
17059	Wingnut for 11/2"-21/2"
17060	Wingnut for 3" & 4"

Kleen Flo® Butterfly Valves



CONNECTIONS AVAILABLE BY SPECIAL ORDER ONLY

Ferruled

17061	11/ "Tri alama valua
11001	1½" Tri clamp valve
17062	2" Tri clamp valve
17063	21⁄2" Tri clamp valve
17064	3" Tri clamp valve
17065	4" Tri clamp valve
	Weld On
17071	1½" Weld on valve
17072	2" Weld on valve
17073	21⁄2" Weld on valve
17074	3" Weld on valve
17075	4" Weld on valve

17078 M6 set screw for Kleen Flo® butterfly valve – 1" thread 17079 M8 set screw for Kleen Flo® butterfly valve - 1.25" thread

Kleen Flo® Pneumatic Butterfly Valves

Normally Closed- Normally Open Available Upon Request

Ferruled

17161	1½" Tri clamp valve
17162	2" Tri clamp valve
17163	2½" Tri clamp valve
17164	3" Tri clamp valve
17165	4" Tri clamp valve
	Wald On
	Weld On
17171	1½" Weld on valve
17171 17172	
	1½" Weld on valve
17172	1½" Weld on valve 2" Weld on valve





17177 Air hose connection elbow for Pneumatic valve



Seals (Silicone)

17051-1	1½" Butterfly valve seal
17052-1	2" Butterfly valve seal
17053-1	2 ¹ / ₂ " Butterfly valve seal
17054-1	3" Butterfly valve seal
17055-1	4" Butterfly valve seal

Bulk Tai	Manifold		
	Al asking	Assembly	
17111 1 ¹ / ₂ " Bevel seat to thread, <i>includes nut</i>	4 Locking		
17112 2" Bevel seat to thread, <i>includes nut</i>	Positions NG C		
17113 3" Bevel seat to thread, <i>includes nut</i>	316 Stainless		
Seals (Orange)			
17091 11/2" Butterfly valve seal			
17092 2" Butterfly valve seal			
17090 2 ¹ / ₂ " Butterfly valve seal			
17093 3" Butterfly valve seal	and the second se		
17094 4" Butterfly valve seal	panel and the second second second		
Replacement Parts for 4 Locking Valves			
17086 Knob only		80000102NP	
17085 Set screw, for 4 place locking butterfly valve		Model 3 and 12	
17087 Handle w/locking Assembly for 1" to 3"	OTHER SIZES BY	Manifold Assembly Complete	
17088 Handle w/locking Assembly for 4"	SPECIAL ORDER		

Phone: 888-880-3933

Kleen Flo[®] High Capacity Air Injectors and Replacement Parts



This Air Injector is designed for both large and small dairies. It comes with 2 end caps drilled out in different sizes to fit your needs. The diaphragm interchanges with the D/L Air Injector.



78775	Complete Kleen Flo® 120 Volt Air Injector Package
	INCLUDES: control box and a 2" stainless remote valve
78766	Complete Kleen Flo [®] 120 Volt Air Injector Package
	INCLUDES: control box and a 1½" stainless remote valve
78776	Dual Air Injector Package
	INCLUDES: 2-2" stainless remote valves
78767	Dual Air Injector Package
	INCLUDES: 2 – 1½" stainless remote valves
78785	Vacuum piloted remote air injector valve, 2"
78782	Vacuum piloted remote air injector valve, 1½"
78778	120 Volt air injector control box with #78820 board
78410	120 Volt Mac valve solenoid for Delaval® air injector



78795	Diaphragm
	INCLUDES: Delrin Spool
78798	Filter
78812	Plastic 1 ¹ / ₂ " end cap, <i>without hole</i>
78814	Plastic 2" end cap, <i>without hole</i>
78802	Plastic 11/2" end cap, with 3/4" hole
78804	Plastic 1½" end cap, <i>with 1" hole</i>
78806	Plastic 1½" end cap, <i>with 1¼" hole</i>
78810	Plastic Delrin spool
78825	12 Volt air injector control box, without remote
78828	12 Volt air injector control box, with 2" stainless remote valve
67219-1	%" OD compression fitting, elbow, 1% NPT
67217-1	.25" ID – %" OD tubing for oil lines
99976	2 AMP breaker
04080	Large diaphragm for Cyclone 600
04082	Small diaphragm for Cyclone 600

Replacement Circuit Board for Kleen Flo[®] Air Injector

- Specially designed with "Trombone" systems in mind
- 120 VAC input and output
- ON/OFF Times adjustable from .5 seconds to 31.5 seconds in ½ second increments via on board dip switches



78820 Replacement board for Kleen Flo®, Delaval® or Surge® air injectors

Replacement Board for BM[®] Air Injector



20060Circuit board for BM air injector20061Wiring Harness for 20060
air injector board

Replacement Parts Subsection Subs

NuPulse Air Injectors and

31700NPNuPulse Wash DiverterD381673NPDiaphragm, for Diverter and Air InjectorD498743NP2" Valve Assembly, for Whisper JetA31837NPModel 420 120VAC Humphrey ValveA31839NPModel 420 240VAC Humphrey Valve

Phone: 888-880-3933

Vertical Wash Vats with Lids

Our vertical wash vats are made from heavy-duty 16 gauge stainless steel

The 4 stainless legs on the bottom of this vat are designed to fit a standard 1½" OD tubing inside them. This allows the vat to be adjusted to whatever height is desired. The drain on these vats consists of a 2" OD, standard tubing (non threaded) and accepts the yellow motorized drains.

With	out sight glass	With sight glass	_ A		Vertical	Wasl	h Vat	Меа	sure	ments
27050	50 gallon	27051 50 gallon				Α	B	С	D	Ε
27075	75 gallon	27076 75 gallon			50 gal.	26"	36"	27"	9"	7"
27100	100 gallon	27101 100 gallon			75 gal.	26"	41"	38"	3"	1"
27125	125 gallon	27126 125 gallon			100 gal.	26"	57"	48"	9"	7"
27175	175 gallon	27176 175 gallon			125 gal.	31"	50"	40"	9"	7"
27225	225 gallon	27226 225 gallon	в	c	175 gal.	31"	66"	57"	9"	7"
					225 gal.	38"	59"	50"	9"	8"
27004	Leg extensions, for wa	ash vats								
	INCLUDES: 4 - 18" e	xtensions				-				
27040	Stainless cover with h for vertical 50, 75 or 1						r	_	7	-
27042	142 Stainless cover with hinge, for vertical 125 or 175 gallon wash vats			≜F D			1		_	/
27044	Stainless cover, for ve	rtical 225 gallon wash vat	y	I.X. ² JUL.X.			2704	0		

Horizontal Wash Vats

All measurements listed below are from one inside wall to the next inside wall. The width of all vats are 18" and the depth of all vats are 12". When filled with water, 2" from the top, the capacity of them is 0.61 gallons per inch.

Take this times the length of the compartment and it gives you the capacity of the vat.

Single Wash Vats	Double Wash Vats	Made with 22 gauge stainless steel
21370 22"	21364 18" x 18"	
21378 29"	21365 22" x 22"	
21371 36"	21367 22" x 29"	
21372 49"	21380 22" x 36"	All horizontal wash vats
21373 60"	21369 22" x 49"	include a 21385 Stainless Steel drain
21374 72"	21375 29" x 29"	assembly with rubber stopper. Leg or wall brackets sold separately.



The inside width of the deeper vats is 22" and the inside depth is 151/2". The capacity equals 1 gallon per 1 inch.

21356 40" = 40 gals. 21357 50" = 50 gals. 21358 60" = 60 gals. 21397 Wall Brackets 21398 Leg Brackets

Call us for Prices on Our Discounted Horizontal Wash Vats – "Seconds" Various Sizes are Available

ASHING

Phone: 888-880-3933

62

E-Zee Milking Equipment, LLC

Fax: 877-204-7628

27005

27006

27007

27008

27253

Vertical Milk/Wash Vat

Vat with Split Lid

27020	85 gal.	16 ga. stainless		
27021	115 gal.	14 ga. stainless		
27022	150 gal.	14 ga. stainless		
27023	195 gal.	14 ga. stainless		
27036	225 gal.	14 ga. stainless		
27024	275 gal.	14 ga. stainless		
27039	400 gal.	14 ga. stainless		
27251	500 gal.	14 ga. stainless		
Split Lid, only				

For 85 gal.

For 400 gal.

For 500 gal.

27025	85 gal.	16 ga. stainless
27026	115 gal.	14 ga. stainless
27027	150 gal.	14 ga. stainless
27028	195 gal.	14 ga. stainless
27037	225 gal.	14 ga. stainless
27029	275 gal.	14 ga. stainless

Vat with Solid Lid

Solid Lid, only

27010	For 85 gal.	27" dia.
27011	For 115, 150 & 195 gal.	31" dia.
27012	For 225 & 275 gal.	37" dia.

Custom Milk / Wash Vat Order Form PAGE 144

Vat without lid

For 225 & 275 gal.

For 115, 150 & 195 gal. 31" dia.

27030	85 gal.	16 ga. stainless
27031	115 gal.	14 ga. stainless
27032	150 gal.	14 ga. stainless
27033	195 gal.	14 ga. stainless
27035	225 gal.	14 ga. stainless
27034	275 gal.	14 ga. stainless
27039-1	400 gal	14 ga. stainless
27250	500 gal.	14 ga. stainless

Miscellaneous Parts

27" dia.

37" dia.

48" dia.

27001	Anti-swirl device, for milk/wash vat, Vat outlet may need modified for anti-swirl to fit properly
27254	Adjustable 3" feet, for 500 gallon milk/wash vat
27019	Adjustable 2" feet, for 85, 115, 150 & 195 gallon milk/wash vat
27016	1½" spray ball only, with 360° spray pattern
27016-1	Pin and clip, for spray ball
27017	3" tri cap with 1½" x 16" pipe with spray ball
20301	3" Overflow welded on custom milk/wash vat
20302	4" Overflow welded on custom milk/wash vat
27018	Spray ball with 1.5" x 8" pipe, for custom milk wash vat



27016



		-	•	-	-	
85 gal.	54"	36"	39"	26"	18"	
115 gal.	54"	36"	41"	30"	18"	
150 gal.	66"	48"	53"	30"	13"	
195 gal.	78"	60"	65"	30"	18"	
225 gal.	66"	48"	55"	36"	17"	
275 gal.	78"	61"	66"	36"	17"	
400 gal.	68"	50"	55"	48"	18"	
500 gal.	80"	62"	67"	48"	18"	

Please Call Dustin at 800-768-0887 for Custom Vats

Parts for Mueller[®] Original and Replacement

VASHING

WASHING



Phone: 888-880-3933

64

E-Zee Milking Equipment, LLC

Fax: 877-204-7628

Parts for Mueller[®] Original and Replacement

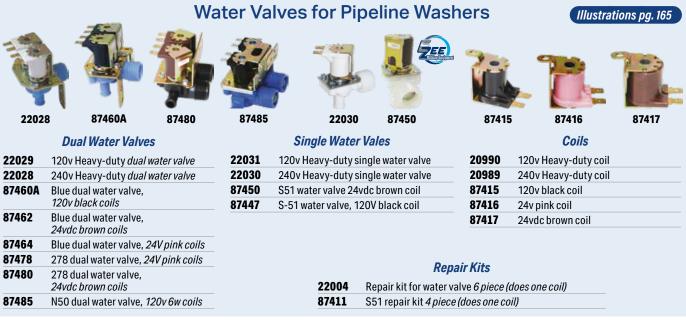


Phone: 888-880-3933

E-Zee Milking Equipment, LLC

Fax: 877-204-7628

WASHING



Electrobrain[®] Washer Parts

21000	Replacement timer interface kit for Electrobrain II, with 120V Bender Timer			
21002	Replacement timer interface kit for Electrobrain II, Less Timer		And the second second	
21008	Replacement retrofit kit, for Electrobrain II			
21007	Replacement retrofit kit jars, for Electrobrain II			
21003	Replacement plastic jar for Electrobrain II washer	00		
21005	Jar gasket			
21001	White teflon cam, for jar holder	00		
21009	Interface circuit board for Bender timer to Electrobrain II	21007	21002	21003

Dairy Clean[®] CIP Systems Peristalic Chemical Pumps

The Dairy Pro unit has a timer board for each pump.

The unit needs at least a 5 second trigger from the CIP system and it will run the pump according to the time set on the board. Max run time is 3½ minutes per pump. Each pump will dispense 32 oz of water to thin chemical per minute.

79361



79332

Dairy Pro 3000®

79332	Dairy Pro 3000®, 32 oz dispenser
40115NP	Kleen Flo® Wash 30 oz Min. P.P.U. Dispenser, 120V - 3 Unit Dairy Pro without timer circuit boards
79334	Roller assembly
79335	Tubes
79340	%" Tubing, for chemical pump (100' roll)
79337	Motor & gearbox
79338	Master circuit board
79339	Slave circuit board
79342	Pump housing
79343	Pro clear face plate with bearing
79336	Bulk ¾" EPDM roller tubing





79370

Dema®

	79354	Roller assembly, for Dema 50 oz
--	-------	---------------------------------

- 79355 Tubes, for Dema 50 oz
- 79361 Dema Dispenser without Timer CB, 50 oz, 3-Unit, 24VDC
- 79362 Dema Dispenser without Timer CB, 50 oz, 3-Unit, 24VDC,
- with Kleen Flo® Interface
- **79363** Gear motor kit, for Dema 50 oz 105 RPM
- 79364 Large pump single unit, for Dema 50 oz dispenser 79365 Large pump base, for Dema 50 oz
- Pump cover, for Dema 50 oz 79367
- 79357 Dema pump board
- 79370
- Power Interface for 24VDC Dema Pumps 79390 Iodine dispenser complete, 60/15/60 RPM

Drains and Parts

WASHING



78501	#8500 Bender Washer, <i>240 volt</i>
78507	O-ring seal, for jar on Bender Washer
78515	Detergent and acid jar, for 8500 Bender washer
78517	Knob, for 8500 Bender washer
78518	Dial Indicator
78519	Lid Decal
78725	Timer with harness, <i>for Delaval®</i> 3000, 8500 & 9750 washers
78750	Timer only – 120V – #9750 (no harness)
78751	Timer only – 240V – #9750 (no harness)

Phone: 888-880-3933

for Bender Washer

for Bender Washer

for Bender Washer

for Bender Washer

240 VAC resistive heater,

Run tee check valve assembly,

Acid or sanitize jar top assembly,

78572

78575

78577

Fax: 877-204-7628

for Bender diverters

Plug for stopper rod -

fits Bender & BM PW100

Bender diverter gasket

(2 needed per diverter)

DPDT, On-Off-on

Bellow for Bender diverter

Milk/wash/off toggle switch,

78543

78546

78548

20487

Kleen Flo® Automatic Pipeline Wash System

The Kleen Flo® Wash System will clean any size pipeline milking system. Every segment of every cycle of the Pipeline Washing can be adjusted to the needs of your dairy.

3 Formulas and Up to 7 Cycle Wash Programs For Each The Controller System has the latest PLC color touch-screen technology with a 4.3" screen that is easy to see and navigate the functions.



Main Controller Systems

40100	Pipeline Wash Control Panel, <i>with 3-Unit PPU,</i> Pressure Switch, Temp Sensor & 2 Water Valve			
40103	Pipeline Wash Control Panel, with Pressure Switch and Temperature Sensor			
40105	Pipeline Wash Control Panel Only, 120V AC 15amp, 15 Fused Outputs, Touch Screen HMI/PLC – Modular Control System			
	Chemical Dispensers			
40115	Wash 30 oz Min. P.P.U. Dispenser 120V, 3 Unit Dairy Pro, without timer circuit board			
79360	Wash 50 oz Min. P.P.U. Dispenser 120V AC 3 Unit Dema, without timer circuit board			
40118	Bender 3 Jar Chemical Dispenser, for Powered or Liquid Chemicals with Water Valves			
	Water Valves			
40114NP	Water Valves ¾" NPT Port, 120V AC			

 40125NP
 Enclosure with 2 – ¾" NPT Port 120V AC Dema water valves

 SEE PAGE 66 for more water valves

FEATURES

- The Controller System comes Standard120 VAC for the output Devices, but can easily be modified to work with 12 V, 24 V, 220 V.
- The 120 VAC Input is surge protected with insurance.
- There are 10 Inputs and 14 Outputs to control many Devices.



40125NP

Water Fill Level Switches

40107-1	Pressure Switch Assembly, use with the Peristalic Pump Units
40107	Fill Level Switch Assembly, SS Probe Style
40108 Pressure Switch Assembly, jar unit, use with Bender Jar Uni	
	Temperature Sensors
40106	Wash Temperature Sensor Assembly
40106-1 Milk Temperature Sensor Assembly	
	Test Kit
40117	Wash Control Test & Support Package,
	RECOMMENDED one for each Service Person

Kleen Flo Eco-Wave



Perfect for smaller to medium sized dairies. Simplified customizable options.

FEATURES

Kleen Flo[®] Eco-Wave

- · All cycles can be set for cold, hot, or mixed water
- Can be configured for normally open or normally closed drain and diverter valves
- Diverter valve can be set with delay
- Chemical pump starts 30 seconds after water fill starts
- Two options for sanitizing: at end of cycle, or delay until preferred time of day
- Sanitizing can be done 1-3 times per day
- All output signals are 120/240 VAC depending on input voltage

40001 Kleen Flo Eco-Wave 120V Automatic Pipeline Washer

Kleen Flo® Eco-Wave Automatic Bulk Tank Controller

The Eco-Wave Bulk Tank Controller is designed to cool and washer with a wide range for adjustable settings.



40020	Kleen-Flo Eco-Wave Bulk Tank Controller
40022	Kleen-Flo Eco-Wave Bulk Tank Controller, <i>with interface box</i> <i>to replace Mueller, 24 VAC</i>
40024	Kleen-Flo Eco-Wave Bulk Tank Controller, <i>with interface box</i> <i>for Eco-Wave, 240 VAC</i>
40025	Power I/O Circuit Board for Eco-Wave Bulk Tank Controller
40035	Interface Box <i>to replace existing</i> <i>Mueller Systems, 24 VAC</i>
40040	Interface Box <i>for Eco-Wave Bulk</i> <i>Tank Controller, 240 VAC</i>

FEATURES

- Agitator cycles are adjustable
- High temperature alarm
- Up to 6 cycles can be programmed
- Up to 3 rinse cycles
- Wash cycles are adjustable
- Output signals are 120/240 VAC depending on input voltage
- Interface from 120/240 VAC to 24 VAC is available
- Option to manually advance through program for ease of service



40012 Manifold for Eco-Wave Bulk Tank Controller



Kleen Flo® 24VDC to 24VAC Interface



40360 Interface board/box for Delaval C125 washer, converts 3 DC outputs to 3 AC outputs





Phone: 888-880-3933

CIPs and Dippers / New Style Kleen Flo® Washer

WASHING



Jet Wash System

10090NP	Standard Jet Washer System
	INCLUDES: Jetter, Jetter Mounting Kit, Jetter Hose with Adapter
10099NP	MLX Jet Washer System
	INCLUDES: Jetter, Jetter Mounting Kit, Jetter Cap
10095NP	Goat Jet Washer System
	INCLUDES: Jetter, Jetter Mtg Kit, Jetter Tee, Jetter Hoses with Adapter
10112NP	Jet Washer Only (Does not include accessories)



 10084NP
 Jetter Replacement Kit

 INCLUDES:

 4 each of Jetter Jet, Jet O-Ring,

 Jet Circlip & Jet Spacer Ring

Bucket Washers

10125NP Bucket Washer for Standard Cow Claw10126NP Bucket Washer for Goat Claw

New Style Kleen Flo® Washer

This unit is shipped fully assembled and ready to hook up. Designed for cleaning milking clusters on a vacuum operated system.

Complete Claw Washer Assemblies

56200	Complete 10" claw washer, 6 unit	56201-1	Complete 15" claw washer, <i>8 unit</i>
56201	Complete 15" claw washer, 6 unit	56201-2	Complete 15" plate cooler washer

Claw Washer Parts

FC004

56202	Stainless wall bracket, for 10" washer
56203	Stainless wall bracket, for 15" washer
56209	Weight (2 needed)
56210	Clip pin (2 needed)
56211	Rod spring
56212	Stainless steel float
56213	Gasket, for clear sight tube (2 needed)
56214	Cylinder, 10"
56214-1	Heavy-duty extruded cylinder, 10"
56214-2	Glass cylinder, 10"
56215	Cylinder, 15"
56215-1	Heavy-duty extruded cylinder, 15"
56215-2	Glass cylinder, 15"
56216	Bottom dome, with 6 – %" ports
56235	Bottom dome, with 6 – ¾" ports
56240	Bottom dome, with 8 – %" ports
56237	Bottom dome for plate cooler washer, <i>with 1 – %" port</i>
56217	Bracket gasket, for under bottom dome
56218	Drain hose
56219	Check valve assembly, for drain hose
56220	Ball only, for drain assembly

56221	Clip pin, for drain assembly		
56377	5%" pipeline nipple closure		
56259	Stainless e-clip, for washer rod		
56245	Valve guide block, without bushing		
56252	New style stainless dome, <i>with ²3</i> 32" <i>hole</i>		
56267	15" rod assembly for new style washer, with valve head and rod seal		
56269	10" rod assembly for new style washer, with valve head and rod seal		
56256	New style valve head		
56261	New style 15" rod, only		
56263	New style 10" rod, only		
38215	Blue elbow, with ½" thread		
38211	Rubber seal, for releaser rod		
56275	Kit to change 15" <i>old style</i> washer		
	to <u>new style</u>		
56276	Kit to change 10" <i>old style</i> washer to <i>new style</i>		



Old Style Washer Parts

56204	Yellow elbow	
56205	Valve guide block	
56207	Rod assembly, with rubber seal	
56208	Rubber seal, for rod assembly	
56230	Valve head, for guide rod	

Wash Tubs For Claws (for bucket systems)

56195 4 unit claw wash tub56199 Stainless hook for claw wash tub

70

STAINLESS FITTINGS

Stainless Steel Fittings

	Tubing	
16 Gauge 54409 1" 300' per case 54411 1½" 300' per case 54414 2" 300' per case 54416 2½" 300' per case 54418 3" 300' per case 54419 4" 100' per case 54405-2 %" ID – ¾" OD	NOTICE: Prices for tubing are per foot and subject to change without notice.	Cutting & Welding Charges20281Cutting tubing20282Labor, to weld on ferrules for 1½", 2", 2½"20283Labor, to weld on ferrules for 3" & 4"20285Labor, for inlet welding %fe", %d", %d"20285-1Labor charge to weld 1" 54605 ferrule on pipe
54406-2 ¾" ID – %" OD 12 Gauge 54420-2 6"		Custom Pipeline Order Form PAGE 143
N	OTE: All 1" fittings connect with standard 1½" fitting	S.
90° Elbows – Tri clam 54600 1" 54300 1½" 54302 2" 54301 2½" 54303 3" 54304 4"	54567 11/2" tri clamp to glass elbow	90° Elbows – Weld On 54601 1" 54306 1½" 54307 2" 54308 2½" 54309 3" 54305 4"
90° Elbows – Tri clamp to Weld 54618 1" 54551 1½" 54552 2" 54553 2½" 54555 3" 54555 4"	On 45 54561 1½" 54562 2" 54563 2½" 54563 2½" 54564 3" 54565 4"	S^o Elbows – Tri clamp to Weld On
45° Elbows - Tri clamp 54602 1" 54361 1½" 54362 2" 54363 2½"	54603 1" 54371 1½" 54372 2" 54370 2½" 54373 3" 54374 4"	45° Elbows – Weld On
Special Tri-Clamp Tees Special Tri-Clamp Tees State State	Tri clamp 54609 1" 54310 1½" 54312 2" 54311 2½" 54313 3" 54314 4"	Tees – Weld On 54608 1" 54390 1½" 54391 2" 54392 2½" 54393 3" 54394 4"

Phone: 888-880-3933

Stainless Steel Fittings

STAINLESS FITTINGS



Phone: 888-880-3933

72

STAINLESS FITTINGS

Stainless Steel Fittings

	Glass Couplings Illustrations pg. 168
	Editor all Direction coupling for glass
54100 11/2" Plastic coupling, for glass	54102 2" Plastic coupling, <i>for glass</i>
INCLUDES:	INCLUDES:
54111 Female fitting	54122 Male fitting
54112 Male fitting	54123 Rubber grommet (2)
54318 11/2" Gasket for glass line	54319 2" Gasket for glass line
54113 Rubber grommet	54124 Grommet holder
54114 Gromet holder	54121 Female fitting
54104 3" Plastic coupling, for glass to glass	54106 3" Plastic coupling, for glass to stainless
INCLUDES:	INCLUDES:
54132 Male fitting	54132 Male fitting
54133 Rubber grommet (2)	54136 Glass to S/S bushing
54135 White rubber seal	54135 White rubber seal
54134 Grommet holder	54134 Grommet holder
54131 Female fitting	54133 Rubber grommet
	54131 Female fitting
Tri Clamp x Glass Check Valve Body 38532 1½ 38531 2" 54520 54523 54529	7 1½" 54536 2" 3 2" 54537 2½
90° Elbow 54596 5%" ID x 34" OD 54598 34" ID x 7%" OD	180° Bend 54592 5%" ID x 3/4" OD, 31/2 radius 54594 3/4" ID x 7%" OD, 31/2 radius
Wash Y's – Ferruled	
	Wash Y's - Weld On
E4616 1"	
	54485 1½"
54490 11/2"	54485 1½"
54490 1½" 54491 2"	54485 1½" 54486 2" 54487 2½"
54490 1½" 54491 2" 54492 2½"	54485 1½" 54486 2"
54616 1" 54490 1½" 54491 2" 54492 2½" 54493 3"	54485 1½" 54486 2" 54487 2½"

Please Call Dustin at 800-768-0887 for Custom Stainless Work

Stainless Steel Fittings

STAINLESS FITTINGS

Tri claı	np Gaskets ~ S	<i>tandard</i>			
54326	11⁄2"		4	-	
54327	2"				
54328	21⁄2"				
54329	3"			State of Lot of	Conception of the
54325	4"				
Tri claı	np Silicone Ga	skets			
54200	11⁄2"				$\sqrt{0}$
54201	2"				
54202	21⁄2"				
54203	3"				1 Cr

Tri clamp White Teflon Gaskets

99185 1" - also used for sensor/shutoff

54204 4"

Tri clamp Stainless Perforated Screen/Gasket

10685	11⁄2"
10695	2"
10696	21⁄2"
10697	3"
10698	4"




Tri clamp Stainless Woven Screen/Gasket

20825	11⁄2"
20827	2"
20829	3"





54318 1½" **54319** 2"





Gaskets for Surge [®] line				
54381	1½"			
54382	2"			



180° U-Bends – Ferruled

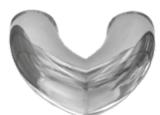
54511	1½" clamp on	4½" on center
54512	2" clamp on	6" on center
54513	2½" clamp on	7½" on center
54514	3" clamp on	9" on center
54515	4" clamp on	12" on center

180° U-Bends - Weld On

54521	1½" weld on	4½" on center
54522	2" weld on	6" on center
54523	21⁄2" weld on	7½" on center
54524	3" weld on	9" on center
54525	4" weld on	12" on center







Mitered Bend – Ferruled

54572	21/2" clamp on, 6" on center
54574	3" clamp on, <i>6" on center</i>
54576	4" clamp on, <i>6" on center</i>
54577	4" clamp on, <i>9" on center</i>
54574 54576	3" clamp on, <i>6" on center</i> 4" clamp on, <i>6" on center</i>


 Mitered Bend – Weld On

 54582
 2½" weld on, 6" on center

 54584
 3" weld on, 6" on center

 54586
 4" weld on, 6" on center

 54587
 4" weld on, 9" on center



6" or 9" on Center

Phone: 888-880-3933

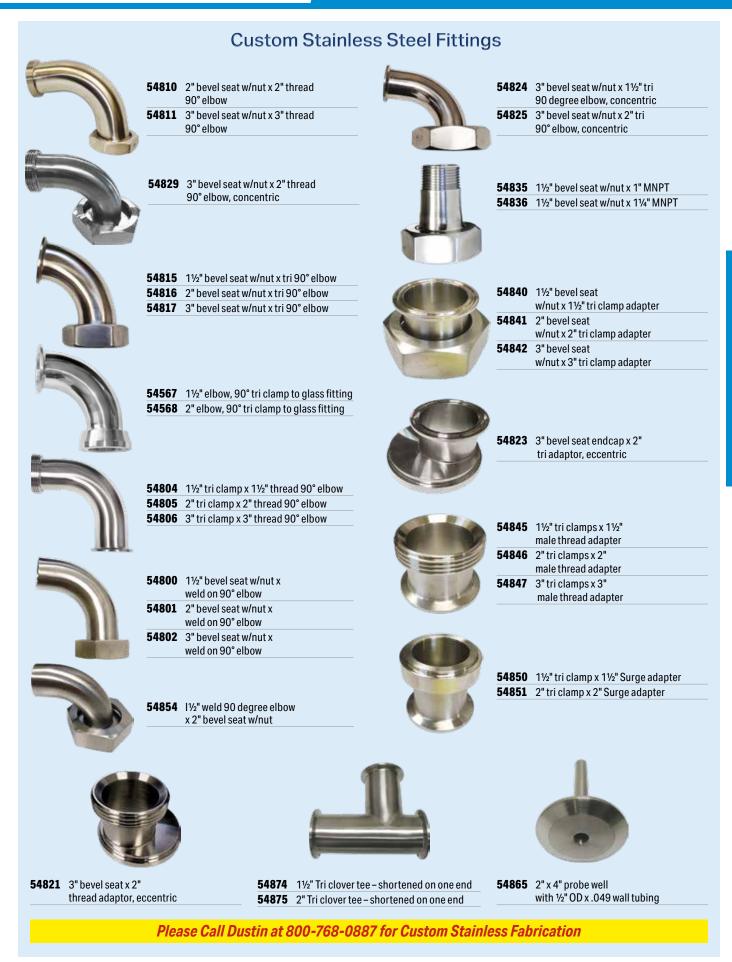
74

E-Zee Milking Equipment, LLC

Fax: 877-204-7628

STAINLESS FITTINGS

Custom Stainless Steel Fittings



E-Zee Milking Equipment, LLC

STAINLESS FITTINGS

Custom Stainless Steel Fabrication

STAINLESS FITTINGS



Please Call Dustin at 800-768-0887 for Custom Stainless Fabrication

MILK INLETS & VALVES

Milk Inlets

5/8" ID (3/4" OD) 3/4" ID (7/8" OD) Inlets Inlets Standard Milk Inlet - with 90° bend Standard Milk Inlet - with 90° bend 11⁄2" 56340 56342-1 3" **56343-1** 4" 56341 2" 56342 3" 56344-2 90° standard milk inlet nipple only 56343 4" **56344-3** 90° standard milk inlet 56344 90° standard milk inlet %16" ID (11/16" OD) nipple only, 5%" for 4" line nipple only 56344-1 90° standard milk inlet nipple only, %" for 4" line **CUSTOM SIZES** 5%" ID (34" OD) **AVAILABLE Parallel Milk Inlet Parallel Milk Inlet** with 90° bend with 90° bend 56337-1 3" 56335 11/2" 56336 2" 56338-1 4" 56339-2 90° parallel milk inlet 56337 3" 3/4" ID (7/8" OD) nipple only 56338 4" **56339-3** 90° parallel milk inlet 56339 90° parallel milk inlet nipple only, %" for 4" line nipple only 56339-1 90° parallel milk inlet nipple only, 5%" for 4"line

Blank Inlet Cover - with pad and clamp

56346	11⁄2"
56347	2"
56348	3"
56349	4"
56345	Blank inlet cover only, Less clamp and gasket



Clamp, Only 56315 11/2" Clamp 56316 2" Clamp 56317 3" Clamp 56318 4" Clamp

56303	Gasket for %16" inlet	(1%" x 1%"" with %6" hole)		
56301	Gasket for %" inlet	(1%"x 1%" with %" hole)		
56302	Gasket for ¾" inlet	(1%" x 1%" with ¾" hole)		
56304	Gasket for 1" inlet	(1%" x 1%" with 1" hole)		
Gaskat for 11/2" Pina				

56333 Gasket for ⁵%" inlet (1%" x 1%" with %" hole)

	ant the	P

Gasket for 2" to 4" Pipe

	1	
Gasket for	1½" Pipe	
r 5/6" inlat	(11%" v 11%" with 5%" hole)	



Clamp On Inlet



56307	%16" inlet only	
56293	3" x %16"	
56292	2" x %16"	
56291	1½" x %16"	

56309-1	%" inlet nipple only for 4" line
56305	%" inlet only
56309	4" x %"
56312	3" x %"
56311	2" x %"
56310	1½" x %"

56313	3" x ¾"	
56314	4" x ¾"	
56306	³ ⁄ ₄ " inlet only	
56306-1	³ / ₄ " inlet nipple only <i>for 4" line</i>	
	‰" ID (1" OD)	
56295	3" x 1"	
56296	4" x 1"	

30233	3 X I
56296	4" x 1"
56308	‰" inlet only
56308-1	%" inlet nipple only for 4" line

Nipple Closures



56377 **Black** pipeline nipple closure for %" ID (34" OD)





Replacement closure for Stainless DL manifold

Phone: 888-880-3933

E-Zee Milking Equipment, LLC

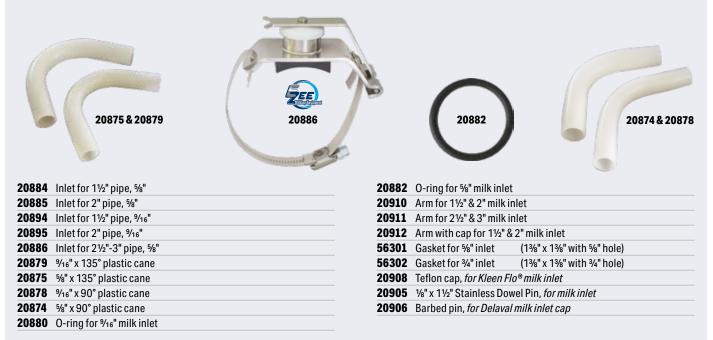
Replacement Milk Valves, Canes & Parts

MILK INLETS & VALVES





Replacement Inlets, Milk Canes and Parts for DeLaval®



MISCELLANEOUS

Miscellaneous Items



 61078
 3 nipple subway cap %" OD x %" OD x 7%" OD

 61076
 3 nipple subway cap %" OD x 3%" OD x 34" OD

R355	DIDNP RDDDUNI	۲
	Bulk Tank ow Alarm	
R35525NP	Bulk Tank Alarm Probe Assembly 6"Long	1
R35517NP	Low Chemical Alarm Controller for 4 Tanks	
R35515NP-1	. Bulk Tank Overflow Alarm Control for 3-4 Tanks	iler
R35515NP	Bulk Tank Overflow Alarm Control for 2 Tanks	ler and a
R35510NP	Economy Alarm, Red LED & Audib	le Tone
R35506NP	Deluxe Alarm, Red Strobe & Audib 24V DC, 120V AC, 240V AC	ile,
R35505NP	Deluxe Alarm, Amber Strobe & Au 24V DC, 120V AC, 240V AC	dible,
20040	Junction box	
00040		

Chore Boy Parts

Look In Claw Parts

18072	Look in claw body gasket		
61320	Look in claw body		
61479	Black alternating air manifold		
61702	Claw body cylinder		
	Stallcock Parts		
21206	Platform base with o-ring		
18067	Quad X ring		
	Quadra Flo Claw Parts		
16107	CT40 Cross rib gasket		
61467	Hose adaptor, vented		
61478	Black alternating air manifold, for Quadra Flo claw		
	Misc. Chore Boy Parts		
16500	R 200 2-2 V gasket, for <i>4 %16" disc filter</i>		
18011	CP58 plain hose plugs non-vented		
18047	Flap valve grommet		
18055	5 Streamline claw rubber cap		
18056	1" drain rubber flap valve		
61554	Multi tap control box AC output		
61594	Multi Tap control box DC output		
16513	Lexan Dump chamber gasket		
18026	Dump chamber inlet valve		

Kleen Flo® Multiple Voltage Power Supply Test Box



Portable Power Supply Test Box

Designed for the Service Techs troubleshooting out on the dairies or at their workshop bench. Service truck friendly with convenient carry handle and pipeline hanger.

Have you ever been on a service call wondering if the problem is a dead output on the circuit board or if the device being powered is defective?

With this new portable power supply, you can power a wide range of devices individually such as drain motors or valves, air injector valves, pulsator coils, detacher coils, contactor coils, circuit boards etc.

Equipped with a Switch Test Port for testing any type of switch function, such as Toggle, Push Button and Reed Switches.

Only for testing one component at a time as the outputs are low wattage.

Kleen Flo® Pasteurizer

Illustrations pg. 169

All stainless steel to protect your milk quality and flavor. Heavy-duty two-gallon capacity milk pasteurizer uses the same principles of pressurized heating and vacuum-sealed cooling found in the best commercial pasteurizers.

Thermostatic control ensures preservation of natural flavor while eliminating all harmful bacteria. The milk is heated in the inner milk container in a hot water bath to a preset temperature of approximately 158° at which time a buzzer sounds. Hot water is drained off and cold water is circulated to cool the milk.



PASTEURIZER INCLUDES:

inner and outer stainless steel buckets, lid, gasket, hoses and instructions.

n.					-	-
P	- 5	те	_	riz	9	r
	-0				U	

30500	2 Gallon, 1.	20 volt
30520	2 Gallon, 2	40 volt
		Replacement Parts
30560	Heating Elemen	nt, <i>for 120</i>
30565	Heating Elemen	nt, <i>for 240</i>
99715	Lid gasket	
30567	Pasteurizer hos	e, with faucet adapter
30572	Power cord,	for 120 volt pasteurizer
30571	Power cord,	for 240 volt pasteurizer
30569	Buzzer,	for 120 or 240 volt pasteurizer
30568	Thermostat,	for 120 or 240 volt pasteurizer
30555	Pasteurizer Inn	er bucket, with lid, latch assembly & ball
96000	Red knob	

Miscellaneous Items



Headlamps & Flashlight



87000 Luxury LED lightweight rechargeable LED headlamp, 150 Lumens



87001 MillerTech heavy-duty, rechargeable LED headlamp, High Power, 750 Lumens



Mounting Rail

87002 MillerTech heavy-duty, rechargeable LED headlamp, Double Power, 1800 Lumens



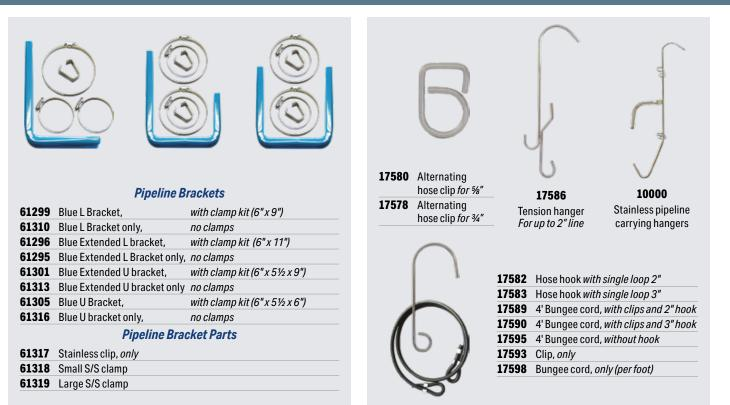
87003 MillerTech heavy-duty, rechargeable LED Tactical Light, 750 Lumens



87010 MillerTech Flashlight & Headlamp Supplement Pack, Includes, batteries & chargers

Miscellaneous Items

MISCELLANEOUS





Quarter Milker

Illustration pg. 168

This rugged STAINLESS STEEL Quarter Milker is designed to last a lifetime. The checkball system is on both milk ports in case the hoses should be assembled incorrectly.

7 Quart Capacity: 16 lbs Overall size: 9½" wide x 15" high

RJB Quality Milk Isolator

30270	Complete Stainless Quarter Milker
30271	Lid only
30269	Stainless bucket only
34016	Checkball, with cage
30266	Plastic ¾" hose connector
25195	Lid gasket

Please note that the checkballs do not guarantee milk from going in the milk line, (especially in cases where the quarter milker is tipped over) but they have been proven to stop it in most other cases.

• Extra large 4" opening for cleaning

- Heavy-duty stainless steel bail holds lid in place
- · Extra large 2 gallon capacity
- Large bore very flexible silicone hoses
- 90° elbow allows inflation to hang upright

76505 Complete Quarter Milker

- 76511 Lid 76514 Lid gasket
- **76517**Silicone hose 24" (to inflation)**76518**Silicone hose 26" (to claw)
- 76521 Stainless steel elbow
- 76524 Stainless steel bail

Econo Quarter Milker



Phone: 888-880-3933

MISCELLANEOUS

82





Vibra King Vibrating Chambers

Vibratory chambers that deliver high performance deburring, polishing, descaling and surface conditioning!



Vibratory Media & Accessories

- **80752** BKS-60 Soap for Tumbler, *1 Gal*
- **80753** Filter Pack for Tumbler, *15 MICRON, 10 per pk*
- 80756 ACC50A Media, 50 lbs, angle cut, 1/4" x 9/16"
- (Not for use with shells or ĎL Flo-View claws)
- **80757** ACC50HH Media, *50 lbs, angle cut, % x%, P40 grade*

- Cleans a wide variety of parts: claw tops, shells and much more
- Put parts in, return 30-60 mins later for clean-polished items, this will vary on dirt volume

80735 Model 45 Combi Pak, 120V/single phase, w/sound dampening lid
80736 Model 45 Combi Pak, 220V/single phase, w/sound dampening lid
80740 Model 85 Combi Pak, 220V/single phase, w/sound dampening lid
80750 Divider, for Model 25 & 45
80751 Divider, for Model 85



28" Head Lock Gate		Stainless Milk Jug Filler
 Ideal for Single Cow Operation Easy to Install Galvanized Very Durable 	63420 8 1/4" 40"	54715 1½" Milk jug filler, bevel seat fitting 54716 1½" Milk jug filler, tri clamp fitting 54720 2" Milk jug filler, bevel seat fitting 54721 2" Milk jug filler, tri clamp fitting
		54725 3" Milk jug filler, bevel seat fitting

E-Zee Milking Equipment, LLC

28"

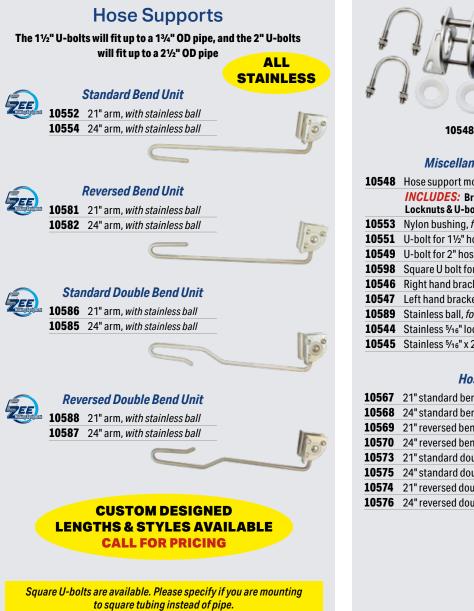


84

E-Zee Milking Equipment, LLC

Fax: 877-204-7628

MISCELLANEOUS Hose Supports – Waikato Meter Parts – Milk Cans





Miscellaneous Parts for Hose Supports

10548	Hose support mounting kit, less arm and ball		
	INCLUDES: Brackets, Bushings, Carriage Bolts, Locknuts & U-bolts		
10553	Nylon bushing, for hose supports		
10551	U-bolt for 1 ¹ / ₂ " hose support, <i>with nuts and washers</i>		
10549	U-bolt for 2" hose support, with nuts and washers		
10598	Square U bolt for hose support – fits up to 2½" square tubing		
10546	Right hand bracket		
10547	Left hand bracket		
10589	Stainless ball, for hose support, (replaces blue plastic ball)		
10544	Stainless 5/16" locknut, for hose supports		
10545	Stainless 5/16" x 21/2" carriage bolt, for hose supports		

Hose Support Arms, Only

10567	21" standard bend, with stainless ball
10568	24" standard bend, with stainless ball
10569	21" reversed bend, with stainless ball
10570	24" reversed bend, with stainless ball
10573	21" standard double bend, with stainless ball
10575	24" standard double bend, with stainless ball
10574	21" reversed double bend, with stainless ball
10576	24" reversed double bend, with stainless ball



84269			
Complete V-block assembly			
84231			
U-bolt kit, <i>only</i>			

Waikato® Milk Meter Parts



84271 Stainless mounting bracket

84275	Gasket for dome
84278	Valve housing /Flask Seal
84270	Bung for 65lb (open flask)
84259	Tap strap only



84261 5 piece repair kit for meter



6 piece repair kit for meter

84260	3 way tap with strap
99890	2½" x %" stainless tube
84273	Flask depressor o-ring

85

Phone: 888-880-3933

BUCKETS & LIDS

SEE PAGES 88 & 89

for lids

30175 Short handle bucket

30176 Long handle bucket

30180Short handle bucket**30181**Long handle bucket

30190 Short handle bucket

30191 Long handle bucket

75 lb. Bucket - Dimensions: 131/2"w x 20"h

80 lb. Bucket - Dimensions: 141/4"w x 191/2"h

90 lb. Bucket - Dimensions: 14¼"w x 20½"h

Stainless Steel Buckets

- 304 stainless steel 18 gauge buckets
- · Please specify if you want a short or long handle by ordering the specified part number
- Bucket ratio: 8lbs = 1Gal

35 lb. Bucket - Dimensions: 111/2"w X 1334"h

- 30135 Short handle bucket
- **30136** Long handle bucket

55 lb. Bucket - Dimensions: 12¾"w x 18½"h

30155Short handle bucket**30156**Long handle bucket

65 lb. Bucket - Dimensions:131/2"wx 181/2"h

- 30165 Short handle bucket
- **30166** Long handle bucket

30151	Short handle only	for regular stainless bucket – 8"
30152	Long handle only	for regular stainless bucket – 9"
30154	Trimming charge to ma	ke bucket fit WF lid

68 lb. Plastic Buckets and Parts

Phone and the second se	30300	Bucket - with short
-+	30304	Bucket – with long
Lines .	30301	Short handle
1. 1	30302	Long handle
	30307	Handle clip kit
the /	/	

No Warranty on these plastic buckets

t handle handle

NOT FDA APPROVED



Miscellaneous Bucket Parts

- **30157** Bucket tilt handle for bottom rim
- **30159** Stainless hanger to hang up bucket
- **30158** Ear bracket, for milk bucket handle (weld on)





Plastic Eco Bucket and Parts

63489	65 lb with long handle		
63490	65 lb with short handle		
63491	Side ear kit		
63492	Base		
63493	Short handle		
63494	Long handle		

FDA APPROVED MATERIAL

Stainless Steel Milk Cans

These cans are made of 18 gauge stainless and are for holding milk only and are not designed to have vacuum applied. Lid and gasket are included. Lids have a silicone seal. The lid attaches using 2 "snap down" latches directly across from each other. These milk cans are not stackable.



 30194
 70 lb can with cover, 17½" x 12½"

 30192
 90 lb can with cover, 21½" x 13½"

 30197
 100 lb can with cover, 25½" x 13½"

 30195
 Silicone gasket, for milk can lid

 30196
 Cover for milk can, with silicone gasket

Milk Bottling Cans

We have taken our 18 gauge stainless milk can and designed a milk bottling can. Comes with tri clamp nipple, heavy-duty clamp, gasket, end cap, delrin valve and 2' - 5% th silicone tubing

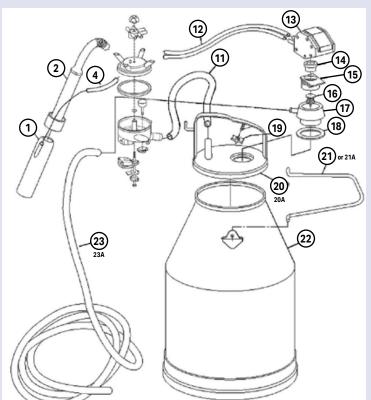


BUCKETS & LIDS

Buckets and Parts

Complete Bucket Units





SEE PAGES 4 & 5 for Claw Parts SEE PAGE 16 for Pulsator Parts SEE PAGES 93-94 for Portable Vacuum Pumps

Unit with D#95 Pulsation and 14300 Kleen Flo[®] Claw

30005	35 lb S/S Bucket Unit
30010	55 lb S/S Bucket Unit
30015	65 lb S/S Bucket Unit
30020	75 lb S/S Bucket Unit
30025	80 lb S/S Bucket Unit
30030	90 lb S/S Bucket Unit
30045	68 lb Plastic Bucket Unit
30050	50 lb Plastic ECO Bucket Unit
30055	65 lb Plastic ECO Bucket Unit
30002	Unit, without bucket

Unit with HP 102 Pulsation

30100	80 lb S/S Bucket, with 14300 Kleen Flo® claw
30100-1	80 lb S/S Bucket, with 10867 Flow-view claw

Unit with D#95 Pulsation and 10867 Flow-view claw

30005-1	35 lb S/S Bucket Unit
30010-1	55 lb S/S Bucket Unit
30015-1	65 lb S/S Bucket Unit
30020-1	75 lb S/S Bucket Unit
30025-1	80 lb S/S Bucket Unit
30030-1	90 lb S/S Bucket Unit
30045-1	68 lb Plastic Bucket Unit
30050-1	50 lb Plastic ECO Bucket Unit
30055-1	65 lb Plastic ECO Bucket Unit
30002-1	Unit, without bucket

Unit with Vacupuls Pulsation

30110 80 lb S/S Bucket, with 14300 Kleen Flo® claw

NuPulse Cow Bucket Units



10150NP65 lb SS Bucket with Original Std Claw10154NP68 lb Plastic Bucket with Original Std Claw10158NP65 lb SS Bucket with FuFlo PP Claw with Shutoff and Silicone Hose10153NP35 lb SS Bucket with Original Std Claw10157NP55 lb SS Bucket with Original Std Claw10159NP35 lb SS Bucket with FuFlo Claw with Shutoff and Silicone Hose

1	10010	Rolled edge shell	
2	25003	KF-01 inflation	
4	25155	9" air tube	
5	14300	New style claw with valve	
	SEE P	AGES 4-5 for Claw Parts	
11	25145	32" x %" clear milk hose	
12	25143	37" x %32" twin rubber hose	
13	20360	D#95 pulsator assembly	
	SEE P	AGE 16 for Pulsator Parts	
14-18	23031	Complete Adaptor for D#95	
14	23029	Chamber seal	
15	23040	Chamber slide	
16	23027	Check valve for chamber	
17	23056	Chamber housing	
18	23028	Chamber gasket	
19	33004	Plastic lid nut	
19	33002	Stainless lid nut	
20	33000	Stainless lid	
20A	25195	Lid gasket	
21	30151	Stainless handle, short	
21A	30152	Stainless handle, long	
22	30165	65 lb bucket	
23	25141	6' x ½" rubber vacuum hose	
23A	25140	12' x ½" clear vacuum hose	

Replacement Bucket Lids and Parts

BUCKETS & LIDS



34312

BUCKETS & LIDS

For <u>Short Handle</u> DeLaval[®] Style Buckets

Lids for Vacuum Pulsation

	Lids for Vacuum Pulsation
33000	DL style lid <i>for HP® Pulsators, %" ID</i>
33034	DL style lid for HP® Pulsators, ¾" ID
33095	DL style lid for goat unit, double hooks, 5%" inlets
33500	Stainless lid and D#95 combination, for cows
33504	Stainless lid and D#95 combination, for goats
25195	Lid gasket
33004	Plastic lid nut
33002	Stainless lid nut
	Trap Lids
34310	%" stainless trap lid, <i>with checkball, 90</i> °
34300	‰" stainless trap lid, <i>less checkball, 90°</i>
34325	¾" stainless trap lid, with checkball, 90°
34320	¾" stainless trap lid, <i>less checkball, 90</i> °
34000	%" stainless trap lid, <i>less checkball</i>
34100	%" stainless trap lid, with checkball
34312	‰" stainless trap lid <i>with 3 – %" 90° elbows</i>
25195	Lid gasket
10130	Cage assembly for larger style trap lids
10132	Ball for cage assembly on trap lid



For <u>Longer Handle</u> DeLaval[®] and Westfalia[®] Style Buckets

Lids for Vacuum Pulsation

Illustrations pg. 158



33050 High handle lid for HP pulsator 33075 WF style lid complete, %" ID 33076 WF style lid, %" ID, less parts 33080 WF style lid complete, ¾" ID 33081 WF style lid, ¾" ID, less parts

Parts

17519	Gray vacuum Y <i>for lid</i>
25187	04TS milk tubes
17533	Replacement plug for WF style lid
17526	Rubber lid o-ring
17531	Ball for lid
17527	Plastic lid base
17529	Threaded stainless pulsator base, for WF bucket lid, (weld on replacement)
17528	Screw for lid base
25195	Lid gasket

For Longer Handle Buckets

Trap Lids



5 notch handle design with 45° milk inlet elbows

34100


34010	Stainless trap lid, 5%" ID, without checkball
34011	Stainless trap lid, 5%" ID, with checkball
34013	Cage only for ball – smaller style
35212	Checkball only
34016	Checkball and cage assembly
25195	Lid gasket

BUCKETS & LIDS

Replacement Bucket Lids and Parts

Replacement Lids For Trap Buckets





35175Blue plastic trap lid**35177**Gasket

Lid Gaskets



25195	Lid gasket, for new style DL (#1053), (Fits all E-Zee lids and most of Schlueter and Cobu	6½" ID rn's)	8" OD
25196	Lid gasket, for O/S DL (#1041), smaller w/shutoff,	6¾16" ID	7%"OD
25197	Lid gasket, for WF (#1051),	6%" ID	7¾" OD
25199	Lid gasket, for Surge® (#1047),	6%" ID	7%"OD
38170	Thick lid gasket, for DV300 lid,	61⁄8" ID	7%"OD



33040 Blank lid, for short bucket handle**33042** Blank lid, for long bucket handle

Miscellaneous Replacement Lid Parts

- **33002** Stainless nuts for DL HP lids
- **33003** Stainless lid nut, WITH extension for higher lids for OHTA® pulsator
- **33004** Plastic nuts for DL HP lids
- **33008** Lid spacers (turns a HP lid into a fresh cow lid)
- **33007** Lid spacers (requires an HP style chamber)
- **33009** Lid adaptor with trap ball
- **33012** Shutoff valves for pail lids
- **33013** Short bucket handles for old style DL buckets
- 33014 Long bucket handles for old style DL buckets

GOAT & SHEEP MILKERS



63537 Bumper for claw

Electric Pulsation for Goats

33504 Stainless lid and D#95 combination, for goats

120 or 240 volt pulsation plastic box comes with a 12-unit Kleen Flo® circuit board for BouMatic® pulsation.

- 10 Ratios from 50:50 to 70:30
- 16 adjustable position speeds from 60 to 190 PPM
- Runs 12 Pulsators

18-Month Limited Warranty

 43200
 Kleen Flo® B pulsation controller, 24VDC output

 43205
 Kleen Flo® B pulsation controller, LESS circuit board





43185 Replacement pulsator, *stanchion barn model, less fresh air*

With Short Circuit Protection!

SEE PAGE 20 for more information and for pulsator part numbers.

Phone: 888-880-<u>3933</u> **E-Z**

GOAT & SHEEP MILKERS

ITP[®] Goat & Sheep Milkers

Illustration pg. 170




63534	Vacuum Y for cluster
63161	Y piece for ½" to ¾" milk hose
63162	Tube assembly holder
63163	Tubing holder ring, <i>large</i>
63270	ITP207 Automatic shut off valve
63157	Silicone goat liner, sold individually
63156	Silicone sheep liner, sold individually
63165	Air hose
63166	Milk hose

ITP® Complete Goat Milking Units

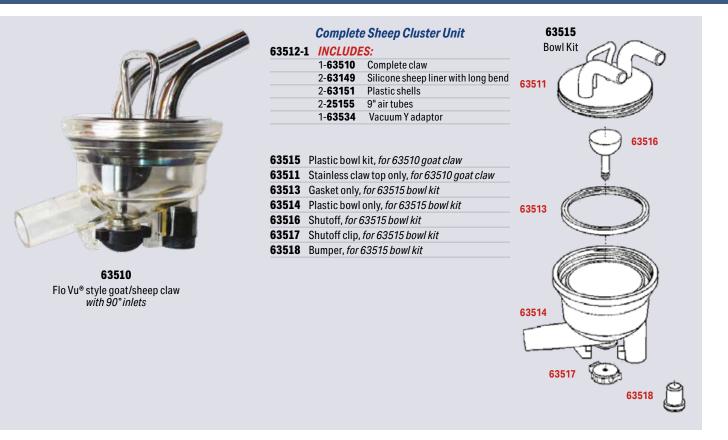
Bucket units come complete with: ITP Goat Cluster Unit and a D#95 pulsator, 50:50 ratio - 90 ppm.

63474	65 lb Eco plastic bucket unit	with 1 ITP goat cluster
63475	65 lb Eco plastic bucket unit	with 2 ITP goat clusters
63460	35 lb Stainless bucket unit	with 1 ITP goat cluster
63461	35 lb Stainless bucket unit	with 2 ITP goat clusters
63466	55 lb Stainless bucket unit	with 1 ITP goat cluster
63467	55 lb Stainless bucket unit	with 2 ITP goat clusters
63470	68 lb Plastic bucket unit	with 1 ITP goat cluster

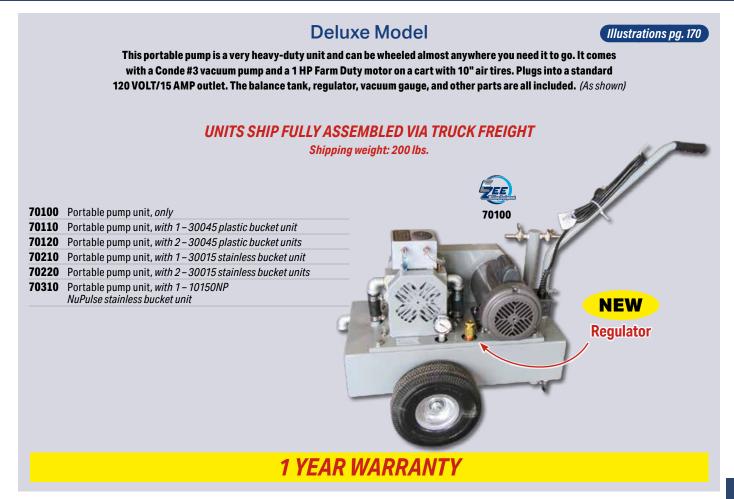




Replacement Parts for Goat & Sheep Milkers GOAT & SHEEP MILKERS







Gas Engine Model

Conde #3 Vacuum Pump with a 3 HP Honda Engine, Heavy duty cart and 10" Air Tires

70400	Portable pump unit, ONLY
70410	Portable pump unit, with 1 – 30045 plastic bucket unit
70415	Portable pump unit, with 2 – 30045 plastic bucket units
70420	Portable pump unit, with 1 – 30015 stainless bucket unit
70425	Portable pump unit, with 2 - 30015 stainless bucket units
	Parts for Portable Pumps
70105	Conde #3 pump head, with oiler Illustration on pg. 171
70106	Rebuild kit, for Conde #3 pump
70107	Vane, for Conde #3 pump, 4 required
70109	Tank oiler wick
70103	Rubber oil plug with vent
70104	10" air tire
67125	Emerson 1hp 1800 rpm motor
67223	Vacuum release valve, for portable systems
67224	Small 2" vacuum gauge
65069	A-32 Belt, for 70100
65364	A-39 Belt, for 70400
70401	3hp Honda engine



SEE PAGE 87 for Bucket Units

Portable Pumps & Accessories

VACUUM PUMPS & ACCESSORIES



Can be shipped via UPS or truck freight

We offer this unit with the E-Zee 65 lb bucket milker or the NuPulse 65 lb bucket milker. The 34 HP pump is mounted on a stainless balance tank. It will operate 2 NuPulse bucket units at the same time just fine. However, we recommend if using E-Zee's bucket unit to run only 1 at a time. The NuPulse claw and pulsator are built into one unit which requires slightly less vacuum to run than the E-Zee unit. The E-Zee bucket unit has the vacuum pulsator on the lid and the Kleen Flo® claw.

41000NP	¾ HP Mini pump unit, only
10197NP	³ / ₄ HP Portable mini milker system, <i>with 1 – 0150NP – SS 65 lb bucket milker</i>
10179NP	³ / ₄ HP Portable mini milker system, <i>with 2 – 10150NP – SS 65 lb bucket milkers</i>
10178NP	³ / ₄ HP Portable mini milker system, <i>with 1 – 30015 – EZ SS 65 lb bucket milker</i>
10181NP	³ / ₄ HP Portable mini milker system, <i>with 2 – 10151NP – SS 65 lb goat bucket milkers</i>

10182NP ³/₄ HP Portable mini milker system, with 1 – 10154NP Plastic cow bucket milker

10183NP ³/₄ HP Portable mini milker system, with 2 – 10154NP Plastic cow bucket milkers

Parts for P41015NP tank

P41005NP	Bolt, <i>with loop</i>
P41006NP	Lid holder disc, with hole
P41007NP	Wingnut
P41008NP	Stainless rod, with cotter pin
P41016NP	Plexi Lid, for Mini Vacuum Tank

CALL FOR MORE PARTS.

VACUUM PUMPS & ACCESSORIES

Miscellaneous Vacuum Pumps

Conde #6 can be used with a 2 or 3 HP motor. Great for a "buildyour-own" vacuum system. Rated up to 25 CFM

70090 Conde #6 pump head, with oiler

Phone: 888-880-3933

LOBE PUMP MAINTENANCE TIPS

Typical calls on Lobe Pumps

A common service call on a Lobe vacuum pump is because it locked up. This is in most cases from buildup that was created from milk vapor carry over, then followed by the steam from the rinse cycle. In most cases this can be taken care of by flushing the pump.

Flushing Lobe Pumps

The first step to flushing a pump that is locked up is to soak it with a solution to release the hold that the buildup has on the lobes. Another method that is often used is to put a pipe wrench on the pump shaft and force it to turn. DO NOT do this! We have seen a lot of pumps being damaged by this method. If soaking the lobes is successful, and the pump will start up, allow 1 quart of cleaner to be pulled through the pump then follow up with 8 oz. of a rust inhibitor/moisture displacer. This fluid should be pulled in through a small tube, not dumped directly into the pump. If a cleaner solution is dumped into the top of the pump without restriction, it could be pushed out through the seals and potentially get into the oil reservoir.

Oil changes...

Lobe pumps with oil on gear end and grease on drive end...

• OIL CHANGE – every 5000 hrs.

Oil level should be just below the top of sight gauge

A synthetic gear oil must be used. AEON-PD contains a special additive package designed for greater rust and corrosion protection.

• **GREASE** – every 500 hrs.

add grease until old grease pushes out the relief ports

A #2 red grease must be used for drive end.

Delaval	HP	RPM	CFM @ 15"	Pump Shaft	Pump Pulley	Motor Pulley	Belt	Vane size
DL-76	3	1250	36	3/4"	7.25	5.25		5.998 x 1.925 x .182
DL-777	5	1000	56	28MM	9.25	5.25		7.867 x 2.370 x .208
DL-78	5	800	60	11⁄8"	9.00	4.12	2/3Vx560	7.994 x 3.000 x .243
DL-78	7.5	1090	80	11⁄8"	9.00	5.60	2/3Vx600	
DL-78	10	1250	100	11⁄8"	9.00	6.50	2/3Vx600	
D-L 84	10	765	100	1%"	12.75	5.45		12.00 x 3.464 x .240
Bou-Matic	HP	RPM	CFM @ 15"	Pump Shaft	Pump Pulley	Motor Pulley		
FR-3A	3	1500	35	28MM	7.25	6.25		7.125 x 1.744 x .173
FR-4	5	1500	48	11⁄8"	7.25	6.25		10.988 x 1.744 x .173
FR-4A	5	1500	48	28MM	7.25	6.25		10.988 x 1.744 x .173
DB2000 3 Vane	7.5	850	78	11⁄4"	9.00	5.45		7.988 x 4.596 x .370
DB2000 4 Vane	7.5	850	78	1¼"	9.00	5.45		7.991 x 3.879 x .241
Masport	HP	RPM	CFM @ 15"	Pump Shaft	Pump Pulley	Motor Pulley		
M-3	3	1225	35	25MM	6.80	4.60		5.980 x 1.887 x .246
M-3	5	1750	47	25MM	6.80	6.80		
M-4	5	1225	60	28MM	8.00	5.60		10.991 x 2.560 x .180
M-4	7.5	1400	80	28MM	8.00	6.40		
M-5	5	1025	55	30MM	9.40	5.40		5.700 x 2.575 x .307
M-5	7.5	1250	70	30MM	9.40	6.60		
M-7.5	7.5	1025	80	30MM	9.40	5.40		8.556 x 2.575 x .307
M-7.5	10	1250	100	30MM	9.40	6.60		
M-15	10	995	114	1 3/8"	9.40	5.20		12.874 x 2.575 x .307
Surge	HP	RPM	CFM @ 15"	Pump Shaft	Pump Pulley	Motor Pulley		
75 Plus	4.5	940	45	11/8"	10.00	5.25		7.247 x 2.494 x .237
100 Plus	5.5	1150	55	11/8"	Direct	Drive		7.247 x 2.494 x .237
2300	7.5	1100	82	11/8"				8.995 x 3.542 x .240
2300	8	1150	82	11/8"	Direct	Drive		
Westfalia	HP	RPM	CFM @ 15"	Pump Shaft	Pump Pulley	Motor Pulley		
RPS 2800	5	800	60	30MM	7"	3.15"	3/3Vx530	12.779 x 3.146 x .310
RPS 2800	7.5	1090	80	30MM	7"	4.12"	3/3Vx530	
RPS 2800	10	1250	100	30MM	7"	5.3"	3/3Vx560	

Pump RPM calculation : For pump speed take 1750 X motor pulley size and divide by pulley size. Example : 1750 X 6.75 = 11812 divided by 6.15 = 1920 RPM


Vacuum Pumps

VACUUM PUMPS & ACCESSORIES



Lobe Vacuum Pumps

Featuring "oil splash lubrication" on BOTH ENDS, the Sutorbilt DSL is interchangeable with the Original Sutorbilt® pumps, with respect to the footprint, shaft size, RPM's, port size, and performance.



Replacement Pump Heads, ONLY

65405	3-M Pump head, 2" ports
65425	4-H Pump head, 1½" ports
65445	4-M Pump head, 21/2" ports
65465	5-H Pump head, 2½" ports
65485	5-M Pump head, 4" ports
65492	6-M Pump head, 5" ports
65499	7-M Pump head, 6" ports

Performance and Sizing Chart

Model	HP	RPM	Ports	Shaft	CFM/13"	CFM/14"	CFM/15"	Pump Pulley	Motor Pulley	Belts
3-M	5	2550	2"	3/4"	60	53	42	46-2B = 4.95"	66-2B = 6.95"	B-59
4-H	5	2175	11⁄2"	7⁄8"	55	46	40	48-2B = 5.15"	60-2B = 6.35"	B-62
4-H	71⁄2	2900	11⁄2"	7⁄8"	84	75	68	48-2B = 5.15"	80-2B = 8.35"	B-66
4-M	71⁄2	1920	21⁄2"	7⁄8"	82	73	66	58-2B = 6.15"	64-2B = 6.75"	B-65
4-M	71⁄2 H/L	1825	21⁄2"	7⁄8"	78	70	62	58-2B = 6.15"	62-2B = 6.55"	B-65
4-M	10	2400	21⁄2"	7⁄8"	102	88	80	58-2B = 6.15"	80-2B = 8.35"	B-67
5-H	71⁄2	1520	21⁄2"	11⁄8"	82	73	65	60-2B = 6.35"	52-2B = 5.55"	B-62
5-H	9	1915	21⁄2"	11⁄8"	102	89	80	60-2B = 6.35"	66-2B = 6.95"	B-65
5-H	10	1975	21⁄2"	11⁄8"	108	95	85	60-2B = 6.35"	70-2B = 7.35"	B-65
5-M	15	1875	4"	11⁄8"	156	142	132	80-3B = 8.35"	86-3B = 8.95"	B-72
5-M	20	2400	4"	11⁄8"	200	190	170	80-3B = 8.35"	110-3B = 11.35"	B-75
6-M	25	1825	5"	1%"	265	250	235	68-4B = 7.15"	70-4B = 7.35"	B-67
6-M	30	2130	5"	1%"	315	300	285	70-4B = 7.35"	86-4B = 8.95"	B-72


NOTE: Actual CFM readings may vary depending on atmospheric conditions, altitude, temperature, etc.

2 YEAR WARRANTY

Horizontal Stands - Complete Unit Less Motor

Complete units include: pump, stand, silencer and drive kit. Pump packages are shipped fully assembled.

65410	4-H,	with	5 HP drive kit	for Highline
65420	4-H,	with	7½ HP drive kit	for Highline
65431	4-M,	with	7½ HP drive kit	for Lowline
65430	4-M,	with	7½ HP drive kit	for Highline
65440	4-M,	with	10 HP drive kit	for Lowline
65450	5-H,	with	7½ HP drive kit	for Highline
65452	5-H,	with	9 HP drive kit	for Highline
65456	5-H,	with	10 HP drive kit	for Lowline
65472	5-M,	with	15 HP drive kit	for Lowline
65474	5-M,	with	20 HP drive kit	for Lowline
65490	6-M,	with	25 HP drive kit	for Lowline
65491	6-M,	with	30 HP drive kit	for Lowline
65497	7-M,	with	40 HP drive kit	for Lowline
67115	Horiz	ontal St	tand, ONLY	for 5 to 10 HP
67117	Horiz	ontal St	tand, ONLY	for 15 to 30 HP
67080	Horiz	ontal St	tand, ONLY	for 40 HP



2 YEAR WARRANTY

Vertical Stands - Complete Unit Less Motor Complete units include: pump, stand, silencer and drive kit. Pump packages are shipped fully assembled.

65412	4-H,	with	5 HP drive kit	for Highline
65421	4-H,	with	7½ HP drive kit	for Highline
65433	4-M,	with	7½ HP drive kit	for Lowline
65432	4-M,	with	7½ HP drive kit	for Highline
65441	4-M,	with	10 HP drive kit	for Lowline
65451	5-H,	with	7½ HP drive kit	for Highline
65453	5-H,	with	9 HP drive kit	for Highline
65457	5-H,	with	10 HP drive kit	for Lowline
65473	5-M,	with	15 HP drive kit	for Lowline
65475	5-M,	with	20 HP drive kit	for Lowline
65493	6-M,	with	25 HP drive kit	for Lowline
67120	Vertic	al Stan	d, ONLY	

SEE PAGE 100 for motor options.



Vacuum Pumps



- Durability, Reliability & Efficiency
- Rigorously tested to meet strict performance criteria to ensure unequaled service life – under the most severe operating conditions
- Vacuum to 15 in Hg
- Helical timing gears for smooth and quiet operation at all speeds
- Reliable dual splash lubrication on both the drive and gear ends for longer product life
- Three-Lobe Rotors offer the highest performances and efficiencies
- Reinforced roller bearings are calculated for a lifespan of 100,000 hours under the most severe operating conditions

2 YEAR WARRANTY



Pump Heads, ONLY

66800	35 Pump head
66801	55 Pump head
66802	65 Pump head
66803	75 Pump head
66804	85 Pump head

Model ΗP **RPM** Ports Shaft CFM/14" **Pump Pulley** Motor Pulley **RBS 35** 3″ 70 71⁄2 2775 38 mm 58-3B = 6.15" 94-3B = 9.75" 3″ 3750 38 mm 100 RBS 35 10 56-3B = 5.95" 124-3B = 12.75" **RBS 55** 10 2165 4" 48 mm 115 64-3B = 6.75" 80-3B = 8.35" **RBS 55** 15 3120 4" 48 mm 180 68-3B = 7.15" 124-3B = 12.75" **RBS 65** 15 2165 6" 48 mm 155 64-3B = 6.75" 80-3B = 8.35" **RBS 65** 20 3120 6″ 48 mm 230 60-3B = 6.35" 110-3B = 11.35" **RBS 75** 135 15 1440 6″ 55 mm 86-3B = 8.95" 70-3B = 7.35" **RBS 75** 20 2020 6″ 55 mm 205 74-3B = 7.75" 86-3B = 8.95" **RBS 75** 2400 6″ 270 25 55 mm 70-4B = 7.35" 94-4B = 9.75" 6″ **RBS 75** 30 2700 55 mm 310 70-4B = 7.35" 110-4B = 11.35" **RBS 85** 300 30 2020 6″ 55 mm 74-4B = 7.75" 86-4B = 8.95" **RBS 85** 40 2740 6″ 450 70-4B = 7.35" 110-4B = 11.35" 55 mm

Performance and Sizing Chart

NOTE: Actual CFM readings may vary depending on atmospheric conditions, altitude, temperature, etc.

Vacuum Pumps



Horizontal Stands - Complete Unit Less Motor

66810	RBS 35, with 7.5 HP drive kit
66812	RBS 35, with 10 HP drive kit
66821	RBS 55, with 10 HP drive kit
66823	RBS 55, with 15 HP drive kit
66830	RBS 65, with 15 HP drive kit
66832	RBS 65, with 20 HP drive kit
66840	RBS 75, with 15 HP drive kit
66842	RBS 75, with 20 HP drive kit
66844	RBS 75, with 25 HP drive kit
66846	RBS 75, with 30 HP drive kit
66850	RBS 85, with 30 HP drive kit
66852	RBS 85, with 40 HP drive kit

Units Include: Pump, Stand, Silencer and Drive Kit

SEE PAGE 100 for motor options.

2 YEAR WARRANTY

			0	(0)	Co	67494 67471	Flanges & Gaskets 3" NPT Flange adaptor 4" NPT Flange adaptor
	Flang	od		N	DT DT	67328 67469	5" NPT Flange adaptor 6" NPT Flange adaptor
	-	EU				67495	3" Flange gasket
67493	3" Silencer			67474 4" Silencer		67472	4" Flange gasket
67467 67468	4" Silencer 5" Silencer			67496 5" Silencer		67329	5" Flange gasket
67492	6" Silencer					67470	6" Flange gasket
0/452	o Silencei						
	Heavy- Silenc	-		-	Light Du Silence	-	
Part#	Size	Length	Diameter		Part# NPT Leng	yth	
<i>Part#</i> 67323	<mark>Size</mark> 2" NPT	<i>Length</i> 33"	Diameter 8"		Part# NPT Leng 67380 2" 26		- 11
						;"	-
67323	2"NPT	33"	8"		67380 2" 26)" "	
67323 67325	2" NPT 2½" NPT	33" 34"	8" 10"		67380 2" 26 67381 2½" 34		
67323 67325 67326	2" NPT 2½" NPT 3" NPT	33" 34" 46"	8" 10" 10"		67380 2" 26 67381 2½" 34 67382 3" 37	" " " le 26"	

Side Inlet Vacuum Pump Silencer

Can be used as a second silencer on lobe pump systems



99

Phone:	888-	880-	3933



٤.1

Extra High Torque Farm Duty Motor

- 1.15 Service factor
 - TEFC
 - Single phase
 - 1800 RPM

Part#	HP	Frame	Shaft	Full Load Amps
67176	3	184-T	11⁄8	17
67177	5	184-T	11⁄8	24
67178	5	215-TZ	11⁄8	29
67179	71⁄2	215-TZ	11⁄8	30
67180	10	215-T	13/8	41



1 YEAR WARRANTY

Worldwide Premium Efficiency 3 Phase Motors

- Inverter duty
- 1800 RPM
- 208-230/460
- TEFC enclosure
- Ideal for electric company rebate programs
- 1.15 service factor
- Metal clad V-type sealing ring on drive-end
- SKF bearings with SKF extreme pressure high temperature grease



Part#	HP	Frame	Shaft
67149	3	182-T	11⁄8
67160	5	184-T	11⁄8
67161	71⁄2	213-T	1%
67162	10	215-T	1%
67163	15	254-T	1%
67164	20	256-T	1%
67165	25	284-T	11⁄8
67166	30	286-T	11⁄8
67168	40	324-T	21⁄8

ALL MOTORS HAVE PASSED AND RECEIVED ALL U.S. CERTIFICATION REQUIREMENTS AND MEET OR EXCEED THE NEMA PREMIUM EFFICIENCY STANDARDS.



WORLDWIDE

Motor Bases

67454	182-T	
67456	184-T	
67457	213-T	
67458	215-T	
67459	254-T	
67460	256-T	
67461	284-T	
67462	286-T	
67455	324-T	



3 YEAR WARRANTY



Fuji Frenic ACE Inverter

Try the "Ace" for your next phase converter or soft start project. The Frenic Ace is a high performance full featured drive designed to suit a wide variety of applications including fans, pumps, specialized machinery and more. The Frenic Ace provides compact, but powerful multi-rated specification solutions for virtually all AC drive applications.

To be used as a phase converter or soft start only. Not compatible with our Reflex Variable Speed Drive controller

Part#	HP	Volt	Phase	HP (VT/LD)	HP (CT/HD)
P27005NP	7.5	230V	3	71⁄2	5
P27010NP	10	230V	3	10	71⁄2
P27015NP	15	230V	3	15	10
P27020NP	20	230V	3	20	15
P27025NP	25	230V	3	25	20
P27030NP	30	230V	3	30	25
P27040NP	40	230V	3	40	30

- For single phase input, inverter size must be double the size of motor
- For vacuum pumps use variable torque (VT/LD)
- For augers and compressors use constant torque (CT/HD)

3 YEAR WARRANTY

EZ Motor Starters

with Thermo Overload Protection Relays



- New motor starters with thermo overload sensors can be fine tuned with a turn of a dial, through a wide range of current ratings, to protect your electric motor.
- We stock eight different complete models which cover a wide range of applications.
- Each assembly is housed in a steel enclosure with backplate and is predrilled with 2 – 1" and 1 – ½" conduit knockouts.
- Position of knockouts at the bottom of the box helps in keeping dust and moisture away from the electronics.

Part#	Phase	AMPS	HP Range	Coil
67477NP	3	23-32	7½-10	120v
67478NP	3	48-65	15-20	120v
67479NP	3	63-80	25-30	120v
67480NP	3	23-32	7½-10	230v
67481NP	3	48-65	15-20	230v
67482NP	3	63-80	25-30	230v
67485NP	1	37-50	7½-10	120v
67486NP	1	37-50	7½-10	230v
P19838NP	Ther	mo Overloa	d Protector 1	17-25 Amp
P19839NP	Ther	mo Overloa	nd Protector 9	9-13 Amp



Variable Speed Drive Units

VACUUM PUMPS & ACCESSORIES



- · Large, illuminated digital vacuum gauge for easy viewing
- Motor soft-start brings vacuum pump up to speed gradually until vacuum level in the system reaches the set point. This eliminates over torque situations during start-up.
- Separate milking vacuum and washing vacuum to achieve better solution circulation. Switching is done automatically through the washer control switch.
- Built-in hour meter
- Sensing is done as close to teat end as possible which controls vacuum level more precisely at the most important place.

Reflex VSD Units

VSD KITS INCLUDE: Inverter, Reflex Controller, Shroud & NEMA 1 Kit

Part#	HP	Phase	Voltage
29530NP	5	1	220
29505NP	7½	3	220
29535NP	7½	1	220
29510NP	10	3	220
29540NP	10	1	220
29515NP	15	3	220
29550NP	15	3	440
29545NP	15	1	220
29547NP	20	1	220
29520NP	20	3	220
29555NP	20	3	440
29560NP	25	3	440
29525NP	25	3	220
29528NP	30	3	220
29575NP	30	3	440
29529NP	40	3	220
29580NP	40	3	440
29495NP	Reflex controller only		
P29040NP	Reflex circuit board		

VSD Cables

29702NP	Cable for VSD – 12 AWG, 4 conductor, 30A cont, for 5, 7.5 & 10HP - 230 V or 10, 15 & 20HP 460V
29704NP	Cable for VSD - 8 AWG, 4 conductor, 55A cont, for 15 & 20HP - 230 V or 25 & 30HP - 460 V
29706NP	Cable for VSD - 4 AWG, 4 conductor, 95A cont, for 25 & 30 HP - 230 Volt Drives
29710NP	18/2 Shielded control cable, For connection of controller to the inverter
	Parts
P19700NP	Shroud Complete for Stand-Alone Inverter
P19725NP	NEMA 1 Kit for 25HP - 40HP Stand-Alone Inverter

Inverter Only

See P28005NP through P28044NP in the price list.

EZee Bypass Units

P19726NP NEMA 1 Kit for 5HP - 20HP Stand-Alone Inverter **P29718NP** Fuse for Reflex 250V.5A Time Lag (Slo-Blo)

29805NP*	EZee Bypass Unit – 32 Amps, 5 <i>& 7.5HP (220V) and 10 &15HP (440V)</i>
29810NP*	EZee Bypass Unit – 65 Amps, 10, 15 & 20HP (220V) and 20, 25, 30HP (440V)
29815NP*	EZee Bypass Unit - 80 Amps, 25 & 30HP (220V)
29800NP	EZee Bypass Unit Enclosure, only
	*Must purchase an additional control relay complete. Specify coil voltage (12V AC/DC, 24V AC/DC,120V, or 240v)



EZee Bypass Units are NOT for single phase applications.

Variable Speed Drive Units





2-Year Warranty on Reflex Variable Speed Drive Unit

Unit now comes with a 2 year warranty from purchase date.

Deluxe Reflex Model gives added protection for the Inverter and is Cow ID ready

The Inverter is mounted in a steel Nema 4 enclosure that has a Line Disconnect, Filtered Fan Cooling system, Remote Display Keypad and proper shielding for Cow ID Systems.

Surge Protection Devices

The SPD provides 40,000 amps of both normal and common mode surge protection and can protect the Inverter from harmful power surges by directing them to Earth Ground.

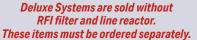
Controller with Digital Read-out is included in all packages


Deluxe Reflex VSD Systems

Part#	HP	Phase	Voltage
29605NP	5	3	220
29600NP	71⁄2	1	220
29601NP	71⁄2	3	220
29603NP	71⁄2	3	440
29609NP	10	1	220
29610NP	10	3	220
29612NP	10	3	440
29614NP	15	1	220
29615NP	15	3	220
29650NP	15	3	440
29631NP	20	1	220
29620NP	20	3	220
29655NP	20	3	440
29625NP	25	3	220
29660NP	25	3	440
29628NP	30	3	220
29675NP	30	3	440
29630NP	40	3	220

Parts for Deluxe Reflex Inverter

For our full line of Line Reactors and RFI Filters please refer to price list for part numbers P09500NP through P09650NP







Parts for Original Sutorbilt® Pumps

67702	Rebuild Kit,	for 6-H/6-M
67701	Rebuild Kit,	for 5-H/5-M
67704	Rebuild Kit,	for 4-H/4-M
67706	Rebuild Kit,	for 3-H/3-M
67708	Oil sight gauge,	for 4-H/4-M, 5-H/5-M
67689	Oil sight gauge,	for 6-H/6-M
67709	Oil reservoir vent,	for 4-H/4-M, 5-H/5-M
67688	Oil reservoir vent,	for 6-H/6-M
67716	Gear oil reservoir gasket,	for 6-H/6-M
67713	Gear oil reservoir gasket,	for 5-H/5-M
67714	Gear oil reservoir gasket,	for 4-H/4-M
67715	Gear oil reservoir gasket,	for 3-H/3-M

Bearings and Seals

67780	Bearing,	shaft side.	for 4-H/4-M
	bearing,	shart slue,	101 4-17/4-17
67781	Bearing,	gear side,	for 4-H/4-M
67782	Seal,		for 4-H/4-M
67783	Seal,		for 4-H/4-M shaft
67790	Bearing,	shaft side,	for 5-H/5-M
67791	Bearing,	gear side,	for 5-H/5-M
67792	Seal,		for 5-H/5-M
67793	Seal,		for 5-H/5-M shaft
67795	Bearing,	shaft side,	for 3-H/3-M
67796	Bearing,	gear side,	for 3-H/3-M
67797	Seal,		for 3-H/3-M
67798	Seal,		for 3-H/3-M shaft
67801	Bearing,		for 6-H/6-M shaft side
67799	Bearing,	gear side,	for 6-H/6-M
67800	Seal,		for 6-H/6-M
67802	Seal,		for 6-H/6-M shaft

Housing Shims

67874	Shim, for 4-H/4-M pump .002"
67875	Shim, for 5-H/5-M pump .002"
67876	Shim, for 6-H/6-M pump .002"

Pump Mounting Brackets

67770	Foot, 5-H/5-M, standard air flow
67771	Foot, 4-H/4-M, standard air flow
67772	Foot, 5-H/5-M, side to side air flow
67773	Foot, 4-H/4-M, side to side air flow
67773	Foot, 4-H/4-M, side to side air flow

Parts for DSL Sutorbilt® Pumps

67697	Rebuild kit,	for 5-H/5-M
67698	Rebuild kit,	for 4-H/4-M
67708	Oil sight gauge,	for 4-H/4-M, 5-H/5-M
67689	Oil sight gauge,	for 6-H/6-M
67861	Oil reservoir vent,	for 4-H/4-M, 5-H/5-M
67688	Oil reservoir vent,	for 6-H/6-M
67865*	Gasket,	for 3-H/3-M
67866*	Gasket,	for 4-H/4-M
67867*	Gasket,	for 5-H/5-M
67868*	Gasket,	for 6-H/6-M
	*2 ner	eded ner numn

Bearings and Seals

68714	Bearing,	shaft side,	for 4-H/4-M
67781	Bearing,	gear side,	for 4-H/4-M
67782	Seal,		for 4-H/4-M
67783	Seal,		for 4-H/4-M shaft
68701	Bearing,	shaft side,	for 5-H/5-M
21966	Bearing,	front side,	for 5-H/5-M
67791	Bearing,	gear side,	for 5-H/5-M
67792	Seal,		for 5-H/5-M
67793	Seal,		for 5-H/5-M shaft
67795	Bearing,	shaft side,	for 3-H/3-M
67796	Bearing,	gear side,	for 3-H/3-M
67797	Seal,		for 3-H/3-M
67798	Seal,		for 3-H/3-M shaft
67801	Bearing,	shaft side,	for 6-H/6-M
67799	Bearing,	gear side,	for 6-H/6-M
67800	Seal,		for 6-H/6-M
67802	Seal,		for 6-H/6-M shaft

Housing Shims

67874	Shim, for 4-H/4-M pump .002"
67875	Shim, for 5-H/5M pump .002"
67876	Shim, for 6-H/6M pump .002"

Drive Kits with Belts for Sutorbilt® Lobe Pumps

			· · · · · · · · · · · · · · · · · · ·
67270	5	HP/3-M	pulley kit
67271	71⁄2	HP/4-M	lowline pulley kit
67272	7½	HP/4-M	highline pulley kit
67273	10	HP/4-M	pulley kit
67274	5	HP/4-H	pulley kit
67275	71⁄2	HP/4-H	pulley kit
67276	71⁄2	HP/5-H	pulley kit
67282	9	HP/5-H	pulley kit
67277	10	HP/5-H	pulley kit
67278	15	HP/5-M	pulley kit
67279	20	HP/5-M	pulley kit
67280	25	HP/6-M	pulley kit
67281	30	HP/6-M	pulley kit

Additional parts for lobe pumps are available refer to price list for part #'s starting with 67670 through 68714

E-Zee Clean System

Detergent Injector for Lobe Pumps An automatic lobe pump cleaning controller designed to spray cleaning detergents or lubricants into pump ports. Helps to prevent build-up on lobes inside pump. Consists of a time delay controller that is activated automatically each time vacuum pump gets power. Unit can be adjusted for time delay and for duration of application. • If unit is set for a 30 min. delay it will only open valve once even if pump runs for several hours; it is designed to repeat its cycle after pump is shut down and is powered up again. • E-Zee Clean can also be set to do a repeat cycle for pumps that run 24 hours per day. E-Zee Clean System with 1 Valve for Single Pump Systems 67510 120 Volt input 67520 240 Volt input E-Zee Clean System with 2 Valves for Dual Pump Systems 67522 120 Volt input 67524 240 Volt input Parts for E-Zee Clean System 67518 Coil - 120 Volt 67519 Coil - 240 Volt 67531 Delay board, #6030 67532 Timer board, #6062 **INCLUDES:** 67541 E-Zee Clean valve assembly, with 120 volt coil 67542 E-Zee Clean valve assembly, with 240 volt coil Control Box with Valve 67517 Manual valve kit for lobe pump cleaning solution Hose with Filter 67516 Single dripper kit for lobe pump cleaning solution Hose with Barb Fitting for 99976 2 AMP breaker 99973 Box only with lid, for E-Zee Clean Vacuum Line

TKX

All Purpose Penetrant, Lubricant and Protectant for Use with E-Zee Clean System

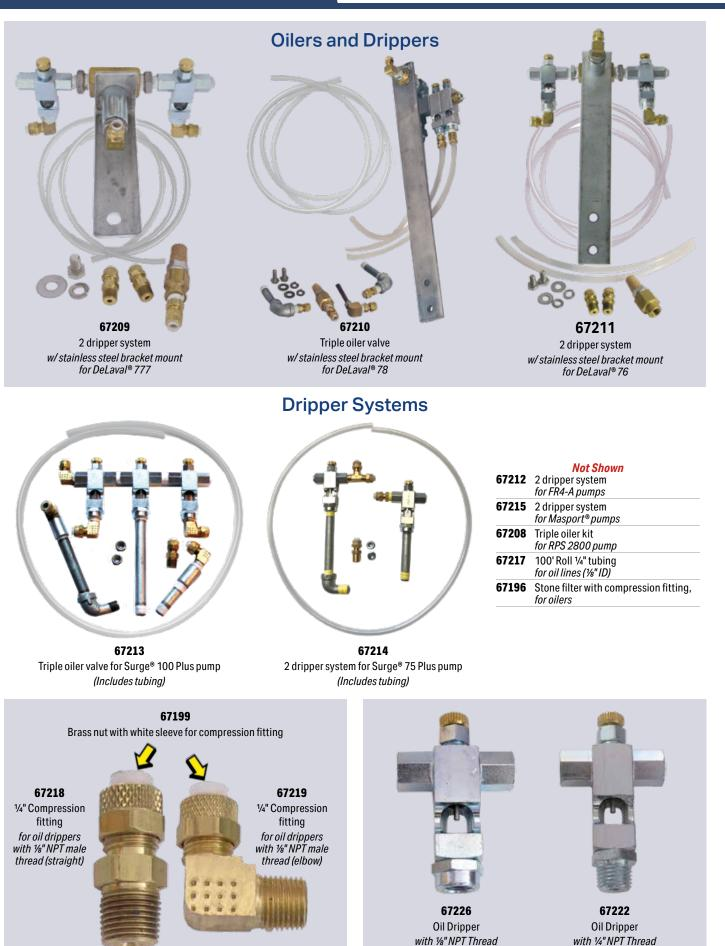
- Great for lobe pumps
- · Helps to protect lobes inside pump from build-up and rust
- Displaces moisture
- Excellent lubricant

67511 1 gallon, case quantity = 4 Please specify gallon(s) or case(s) when ordering



Fax: 877-204-7628

Vacuum Pump Parts & Supplies, Etc. VACUUM PUMPS & ACCESSORIES



VACUUM PUMPS & ACCESSORIES

Phone: 888-880-3933

E-Zee Milking Equipment, LLC

Fax: 877-204-7628

VACUUM PUMPS & ACCESSORIES / Vacuum Pump Parts & Supplies, Etc.



Fittings, Etc.



VACUUM PUMPS & ACCESSORIES

Vacuum Pump Parts & Supplies, Etc. VACUUM PUMPS & ACCESSORIES



Horizontal PVC Balance Tanks

67320 3" Pre-filter 67321 4" Pre-filter 67316 6" Pre-filter

Vacuum drain included with all tanks

67342 Stainless steel screen, Size = 111/2" x 181/2"

67354 Stainless steel screen

67343 Lid for 3" and 4" Pre-filter

67338 Flapper, only

67319 Baffle, V-block

67341 Lid Gasket

Size = 111/2" x 18" For BM Pre-Filters

67339 Drain elbow with flapper, 11/2 NPT

67351 Drain elbow with flapper, 1¼ NPT

67324	30 Gallon Horizontal – 3" ports – 15" x 36"
67345	40 Gallon Horizontal –4" ports – 15" x 48"
67347	15" End Cap with 3" outlet

Vacuum drain included with all tanks

PVC Pre-Filters w/stainless steel screen

Replacement Parts

Vertical PVC Balance Tanks



67322	30 Gallon Vertical – 3" ports – 15" x 36"
67344	40 Gallon Vertical – 3" ports – 15" x 48"
67348	40 Gallon Vertical – 4" ports – 15" x 48"
67352	15" End Cap, with 1½" outlet
67346	Tripod base, <i>only</i>

Vacuum drain included with all tanks Brackets are not included

ULTRACHEM PD Oil



For Sutorbilt® Lobe Pumps 67357 1 qt. Case Quantity = 12 67356 AEON PD - 1 qt. Case Quantity = 12

For Sutorbilt® Lobe Pumps 67358 Tube grease Case Quantity = 10

Castn

Red #2 Grease

ACUUM.RUM

For Vane Pumps 67505 Gallon **Case Quantity = 6** 67507 5 gallon

Vacuum Pump Oil


E-Zee Milking Equipment, LLC

Fax: 877-204-7628

Phone: 888-880-3933

VACUUM PUMPS & ACCESSORIES

Vacuum Gauges



Vacuum System for Maple Operations

- Flood reclaimer system with demister
- System will run at 20" to 24" vacuum continuously
- Oil cooler with 1/4 HP motor keeps oil cool
- Pumps are set up at a special tolerance for flood system
- Available in various pumps and motor sizes

68750	5 HP Vacuum system, with E-5 pump, reclaimer, demister and oil cooler
68753	5 HP Vacuum system, with E-5 pump, reclaimer, demister and oil cooler, LESS MOTOR
68754	5 HP Vacuum system, with E-5 pump, reclaimer, demister – and oil cooler. Set up for 13 HP gas on vertical stand
68770	7.5 HP Vacuum system, with E-7.5 pump, reclaimer, demister and oil cooler
68771	7.5 HP Vacuum system, with E-7.5 pump, reclaimer, demister and oil cooler, LESS MOTOR
67607	Reclaimer package, 2" with demister & filter
68740	Oil cooler with ¼ HP motor
68741	NPT fitting for oil cooler



Phone: 888-880-3933

Regulators

VACUUM PUMPS & ACCESSORIES



RP Servo® Regulator and Parts For up to 80 American CFM's

17825	RP180 Regulator
17810	5 piece repair kit
17815	Top small filter
17817	Center medium filter
17819	Large bottom filter
17822	Large center diaphragm
17823	Top diaphragm

(Illustration pg. 154)



350 & 500 Regulators and Parts

		•
17894	Sentinel 350 regulator	(350 American CFM's)
17898	Sentinel 500 regulator	(500 American CFM's)
17830	Air filter,	for Sentinel 350/500
17846	Felt filter,	for Sentinel 350/500 Aneroid
17852	Top dome filter	
17840	Top filter cartridge hold	ler
17842	Top dome filter o-ring	
17844	Filter cartridge holder b	oottom
17847	Inlet adapter,	for Sentinel 350/500
17848	Clamp assembly,	for Sentinel 350/500
17895	Adjusting Wrench	for Sentinel 350
17896	Diaphragm,	for Sentinel 350
17881	Peacekeeper,	for Sentinel 350/500
17882	lsolator,	for 350/500 Peacekeeper
17883	Filter for Peacekeeper	(fits all models)
17885	Aneroid assembly,	for Sentinel 350/500
17861	Housing screw	for 350/500 regulator – ¾2" x ¾"

OEM Regulator Parts

	•	
K regulator rebuild kit,	Minor	(7750-0013-890 WF/S)
K regulator rebuild kit,	Major	(7750-0013-889 WF/S)
ilter for Comma	nder 1.5K & 5K	(7750-0213-851 WF/S)
acurex® diaphragm	with vent	(#7047-9926-470 WF/S)
acurex® diaphragm	without vent	(#7047-1702-000 WF/S)
ilter	for Servo®	(96798902 DL)
	K regulator rebuild kit, Iter for Comma acurex® diaphragm acurex® diaphragm	K regulator rebuild kit, Major Iter for Commander 1.5K & 5K acurex® diaphragm with vent acurex® diaphragm without vent

67310 Safety valve for vacuum systems, up to 100 CFMs 2" NPT

67311 Safety valve for vacuum systems, up to 200 CFMs or larger 3" NPT



Mark II Regulator and Parts

	markinko	guiator ana rarts	
17890	Mark II regulator	(150 American CFM's)	
17849	Replacement foam filter, for Mark II		
17850	Sentinel Mark II regulator foam filter		
17852	Top dome filter		
17853	Roll seal		
17854	Flow ring,	for Mark II regulator	
17855	Closing spring,	for Mark II regulator	
17856	Diaphragm with plate		
17862	Top rubber knob		
17864	White flange assembly,	for Mark II	
17858	Silicone outlet seal,	for base	
17859	Rod Seal	for Mark II	
17860	Outlet body,	for Sentinel regulator	
17866	Poppet assembly,	for Mark II	
17867	Filter cap	for Mark II	
17868	Retaining washer,	for Mark II	
17869	Dome diaphragm,	for Mark II	
17880	Peacekeeper,	for Mark II	
17883	Filter, for Peacekeeper	(fits all models)	
17865	Adjuster housing,	for Mark II regulator	
17863	Filter cap o-ring,	for Mark II	
17857	Plug,	for Mark II	
17876	Outlet body		
	Replacement	Regulator Repair Kits	
17870	4 niece renair kit	for Mark II	

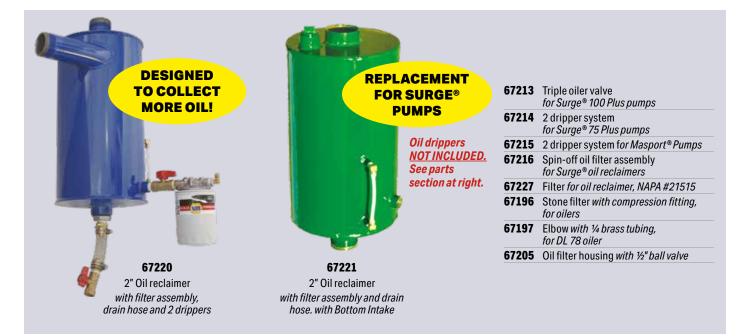
17870 4 piece repair kit for Mark II INCLUDES: 1 roll seal, 1 dome filter, 1 body filter and 1 diaphragm with plate 17875 Worn parts kit for Mark I and Mark II INCLUDES: flow ring, dome diaphragm, rolling seal, adjusting knob, main diaphragm, main filter, dome filter, o-ring, 3-flange screws, 3-adjuster screws, outlet seal and flange assembly

67310

110

VACUUM PUMPS & ACCESSORIES

2" Reclaimer Packages and Parts



Replacement Reclaimers for the RPS 2800

- A cost effective replacement option
- Designed to replace the double reclaimer system
- Easier to clean out than the original design
- · Oil drippers & filter system easier to work on
- · One exhaust line instead of two

67830	Exhaust conversion kit for RPS 2800 pump	
67208	Triple oiler kit for RPS 2800 pump	
67201	2" Oil reclaimer, with filter kit	





59445 Black plastic drip drain, ½" NPT



59435 PVC drain, 1¼" NPT

 59437 Ball only, for PVC drain

Vacuum Drains

New Style PVC Line Drain

59450 - PVC drain, DL style, 1¼" NPT	
59455 - Rubber insert	
59452 - Ball only	
59457 - Cotter pin	
59458 - PVC housing	



111

Phone: 888-880-3933

New Vane Vacuum Pumps

VACUUM PUMPS & ACCESSORIES



New Vane Vacuum Pumps

A Heavy-Duty Vacuum Pump that can be used in many different applications

Pumps have a double end shaft for more installation options. Bare shaft has a cover that can be switched to the opposite side. These pumps are assembled with high quality vanes, seals and bearings. Each pump is individually assembled and tested. All parts interchange with name brand pumps that have been sold in the USA for over 20 years.

M-Style E-5 Vacuum Pump Packages 55 cfm @ 1000 RPM with 5 HP motor

1/2	erti	00	I C	+-	n	
VC		La	10	La		J

67555	M-style E-5 vacuum pump head
67556	Pump with 5 HP drive package – <i>less motor</i>
	INCLUDES: 2 oil drippers and hose
67557	Pump (same as above plus a 2" reclaimer
	Horizontal Stand
67566	Pump with 5 HP drive package-less motor
	INCLUDES: 2 oil drippers and hose
67567	Pump (same as above plus 2" reclaimer)
67550	Masport M-4 pump on vertical stand, with 2" oil reclaimer
67551	Masport M-4 pump on vertical stand, <i>less oil reclaimer</i>
67552	Masport M-4 pump head, <i>only</i>

1 YEAR WARRANTY



M-Style E-7.5 Vacuum Pump Packages 80 cfm @ 1000 RPM with 7.5 HP motor

Vertical Stand

67650	M-style E-7.5 vacuum pump head
67656	Pump with 7½ HP drive package-less motor
	INCLUDES: 2 oil drippers and hose
67657	Pump (same as above plus a 2" reclaimer)

Horizontal Stand

67665	Pump with 71/2 HP drive package-less motor	
	INCLUDES: 2 oil drippers and hose	
67667	Pump (same as above plus 2" reclaimer)	



For motor options please SEE PAGE 100

Replacement Parts

21970 Set/4 vanes for M-style E-5 or M-5	67573 Inlet flange
21965 Set/4 vanes for M-style E-7.5 or M-7.5	67579 Endplate gasket, .003
21966 Bearing for M-style E-5, E-7.5, M-5 or M-7.5	67578 Endplate gasket, .002
21967 Seal for M-style E-5, E-7.5, M-5 or M-7.5	67574 Drive kit for E-5 or E-7.5 / 1000 RPM
67549 Inlet flange gasket	INCLUDES: 1-Motor Pulley/2BK-40, 1-Pump Pulley/66-2B,
67561 Shaft cover	2-Hubs and 2-B-62 Belts

112

VACUUM PUMPS & ACCESSORIES

Rebuilt Vane Vacuum Pumps

DELAVAL®

114090	78-2½" pump unit,	with rebuilt 5 HP motor and 3" reclaimer
114060	78-2½" pump unit,	with rebuilt 7½ HP motor and 3" reclaimer
114190	78-2½" pump head,	only
114196	78-2½" pump head,	with pulley and New triple oiler
114194	78-2½" pump head,	with New triple oiler
114150	78-2" pump unit,	with rebuilt 5 HP motor and 2" reclaimer
114180	78-2" pump head,	only
114200	777 pump unit,	with rebuilt 5 HP motor and oiler
114210	777 pump head,	only
114030	76 pump unit,	on stand, with rebuilt 3 HP motor
114000	76 pump head,	only
114120	84 pump unit,	with 3" reclaimer, less motor
114125	84 pump head,	only

MASPORT®

177000	M-7.5 pump unit,	with rebuilt 7½ HP motor and reclaimer
177050	M-7.5 pump head,	only
177100	M-5 pump unit,	with rebuilt 5 HP motor and reclaimer
177150	M-5 pump head,	only
177200	M-3 pump unit,	with rebuilt 3 HP motor, floor stand and oiler
177250	M-3 pump head,	only
177310	M-15 complete unit,	with 3" reclaimer, less motor
177320	M-15 pump head,	only

SURGE®

137100	100 Plus pump,	with 5.5 HP motor and reclaimer – direct drive
137030	100 Plus pump,	with reclaimer, new drippers and oil filter
137000	100 Plus pump head,	only
137250	75 Plus pump unit,	on stand, with 4.5 HP motor and reclaimer
137190	75 Plus pump,	with reclaimer, new drippers and oil filter
137150	75 Plus pump head,	only
137350	2300 pump head,	only
137550	5.5 HP motor	
137600	4.5 HP motor	

WESTFALIA®

147000	New Style RPS 2800 pump,	with rebuilt 5 HP motor and reclaimers
147030	New Style RPS 2800 pump,	with rebuilt 7½ HP motor and reclaimers
147050	New Style RPS 2800 pump unit,	less motor
147055	New Style RPS 2800 pump head,	only
147070	Old Style RPS 2800 pump unit,	less motor
147080	Old Style RPS 2800 pump head,	only – no fan

BOUMATIC®

127000	FR4-A pump,	with rebuilt 5 HP motor on stainless tank and with oiler
127055	FR4-A pump head,	with oiler
127085	FR4 pump head,	with oiler
127090	FR3-A pump head,	with oiler
127050	FR4-A pump head,	only





137030





Please Call 888-304-6276 for Availability

Vanes, Bearings, Seals and Complete Kits

E-Zee uses a high quality Kevlar material for all replacement vanes and they contain **NO** glass material. These vanes are top quality, are non abrasive so pumps run cooler, quieter and will last longer. They are made to exact length, width and thickness by a company that makes vanes for many different applications.

Replacement Parts For DeLaval®

<i>For</i> 78	
21950	Set of 4 vanes
21951	Bearing
21952	Shaft seal
21954	Complete Rebuild Kit
	INCLUDES: 1-21950, 2-21951 and 1-21952
For 76	
21955	Set of 4 vanes
21956	Bearing
21957	Shaft seal
21959	Complete Rebuild Kit
	INCLUDES: 1-21955, 2-21956 and 1-21957

For 777

FUI / /	
21995	Set of 4 vanes
21951	Bearing
21992	Shaft seal
21999	Complete Rebuild Kit
	INCLUDES: 1-21995, 2-21951 and 1-21992
For 84	
22000	Set of 5 vanes
22001	Bearing
22002	Shaft seal

Replacement Parts For Masport®

For M-7.5

21965	Set of 4 vanes
21966	Bearing
21967	Shaft seal
21969	Complete Rebuild Kit
	INCLUDES: -21965, 2-21966 and 2-21967
For M-5	
21970	Set of 4 vanes
21966	Bearing
21967	Shaft seal
21974	Complete Rebuild Kit
	INCLUDES: 1-21970, 2-21966 and 2-21967

For M-7.5 & M-4

67579	Endplate gasket, .003
67578	Endplate gasket, .002
67549	Inlet flange gasket

For M-3 21975 Set of 4 vanes 21976 Bearing Shaft seal 21977 21979 **Complete Rebuild Kit** INCLUDES: 1-21975, 2-21976 and 1-21977 For M-15 22140 Set of 4 vanes 21961 Bearing 22142 Shaft seal 22144 **Complete Rebuild Kit** INCLUDES: 1-22140, 2-22141 and 2-22142 For M-4 21972 Set of 4 vanes 21966 Bearing 21967 Shaft seal

Replacement Parts For BouMatic®

For DB-2000

22120	Set of 4 vanes
22130	Set of 3 vanes
22121	Bearings (Needle)
22122	Bearings (5207)
22133	Shaft seal
22134	Complete 3 Vane Rebuild Kit
	INCLUDES: 1-22130, 1-22121, 1-22122 and 2-22133
22124	Complete 4 Vane Rebuild Kit
	INCLUDES: 1-22120, 1-22121, 1-22122 and 2-22133
For VP-	155
22207	Bearing
22142	Seal

For FR4 / FR4-A

21990	Set of 4 vanes	
	Set of 4 valles	
21991	Bearing	
21992	Shaft seal	
21994	Complete Rebuild Kit	
	INCLUDES: 1-21990, 2-21991 and 2-21992	
For FR3 / FR3-A		
21989	Set of 4 vanes	
21991	Bearing	
21992	Shaft seal	

114

Vanes, Bearings, Seals and Complete Kits

For Alamo 75/100 Plus

21980	Set of 4 vanes	
21981	Needle bearing (shaft side)	
21982	Double row bearing (back)	
21983	Shaft seal	
67805	Blue shim .005	
67808	White shim .025	
21986	O-ring for end plate	
21984	Complete Rebuild Kit	
	<i>INCLUDES:</i> 1-21980, 1-21981, 1-21982, 1-21983, 3-67805, 1-67808 and 2-21986	
	For Alamo 30/40 Plus	

21985 Set of 4 vanes -

For bearings and seals, etc. use part #'s listed under 75/100 Plus, as all parts interchange with the exception of vanes.

For Alamo 2300/2800

22110	Set of 4 va	anes
22111	Bearing	(shaft side)
21991	Bearing	(back)
22113	Seal	(shaft side)
22114	Seal	(back)

For WF RPS 2800

21960	Set of 4 vanes	
21961	Bearings	
21962	Shaft seal	
21964	Complete Rebuild Kit	
	INCLUDES: 1-21960, 2-21961 and 2-21962	



Motor Pulleys

				Hub
65040	5 HP	RPS 2800	3 groove	SH
65041	71∕2 HP	RPS 2800	3 groove	SH
65042	10 HP	RPS 2800	3 groove	SH
65045	5 HP	D-L 78	2 groove	SH
65046	71∕2 HP	D-L 78	2 groove	SH
65047	10 HP	D-L 78	2 groove	SDS

For our full line of pulleys and hubs, please refer to part numbers starting with: 65000 listed in our price book.

Belts

67255	2/3V x 530 double banded belt
67256	2/3V x 560 double banded belt for DL 78 5 HP pump
67257	2/3V x 600 double banded belt for DL 78 7½ or 10 HP pump
67258	2/3V x 630 double banded belt
67259	3/3V x 530 triple banded belt for RPS 2800 5 HP and 7½ HP
67260	3/3V x 560 triple banded belt for RPS 2800 10 HP
67261	3/3V x 600 triple banded belt
67262	3/3V x 630 triple banded belt

Replacement Parts For BouMatic® Takeoffs

TAKEOFFS





 97830
 5" rear clevis bracket

 97841
 ¾" clevis pin

 97844
 ¾" x 16 clevis rod





Phone: 888-880-3933

TAKEOFFS

116

E-Zee Milking Equipment, LLC

Fax: 877-204-7628

Replacement Parts For BouMatic® Takeoffs



Miscellaneous Replacement Parts

92241	Cylinder bottom,	for 2000, 3000, 4200 and 4400	99712	2 AMP fuse,	for 2000 and 3000 Series Boards
98789	1⁄4" Nylon rope	sold per foot – roll size is 1000 ft.	99782	Shuttle valve,	for 2100
99689	Sealing washer,	for 2000/3000 and 4200/4400 piston	99726	1⁄4" O.D. x 1⁄8" I.D. a	ir tubing, for 2100specify color
99565	5450/5550 LED li	ght pipe	99830	Rubber shutoff ho	se .62" x 3.25", for 2100 or 2101 clear air sensors
99703	Palm push button		99831	Sensor/shutoff as	sembly, for 2100/2101 with mounting bracket
99704	%₀" E-Clip	for palm push button	99832	Sensor/shutoff as	sembly, <i>for 2100/2101</i>
99705	Replacement reta	iner plunger for BM takeoff	99833	Sensor/shutoff bo	dy, for 2100/2101
99890	2½" x %" stainless	nipple, for 2000/3000 milk hose	99802	Cable, 10' long	for Precision meter
	CUSTOM SIZES	AVAILABLE	99715	O-ring,	for old style meter lid (style of lid with 2 ears)
99891	Сар,	for 2100 sensor	99784	Straight pin style	eprom. for Perfection (specify version)
99888	S/S nut,	for Kleen Flo® or BM sensor	99785	Carriage holder st	tyle eprom, for Perfection (specify version)
99889	Nut,	for Kleen Flo® or BM sensor	99791	Bushing,	for 2100 hose support (uses 2)
99892	2" x ¾" stainless n	ipple, <i>for milk hose</i>			



E-Zee Milking Equipment, LLC

Fax: 877-204-7628

Phone: 888-880-3933

Replacement Parts For BouMatic® Takeoffs



Phone: 888-880-3933

E-Zee Milking Equipment, LLC

TAKEOFFS

Replacement Kleen Flo® Sensor Assemblies for BouMatic® Takeoffs **TAKEOFFS**

Replacement Kleen Flo® Sensor Assemblies for BouMatic[®] Takeoffs

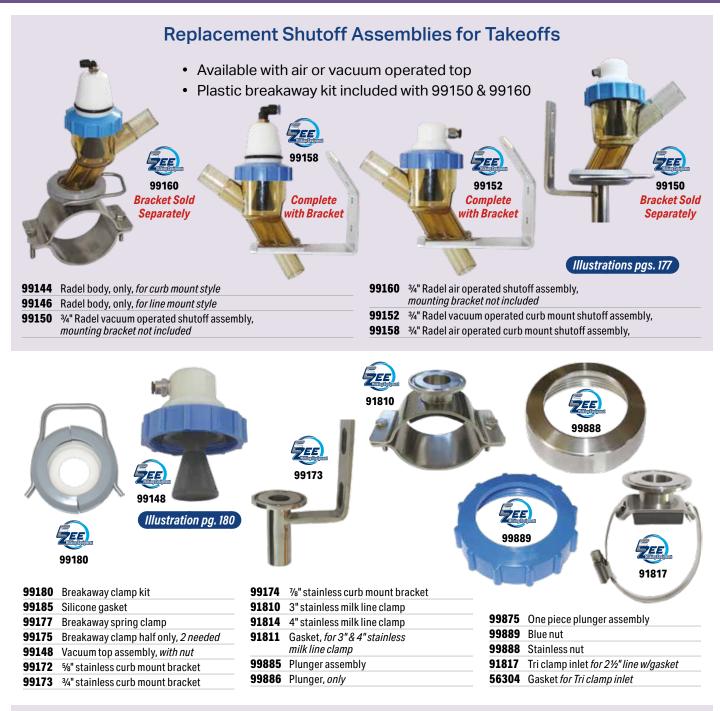




10060	Stainless bottom bracket with chain bushings	99819 Stainless bracket, for 2100 sensor	
10070	Stainless chain shield	91767 5%" stainless curb mount hose support brac	ket
99742	Stainless top mounting bracket, for 2100	91769 ³ / ₄ " stainless curb mount hose support brac	ket
99729	Stainless retaining ring, for white chain bushing	91771 7%" stainless curb mount hose support brac	ket
99807	White chain bushing, for bottom bracket	99746 Stainless hose clamp, for #99740 bracket	
10551	Stainless U-bolt, for #99740 and #10060 bracket	99740 Stainless mounting bracket,	
99817	Stainless mounting bracket, with 2 clamps	for the 2000, 2101, 3000, 4200, 4400, 460	0
	for new style BM curb mount sensor	99825 Stainless wall mounting bracket, for Perfect	tion 3000 meter

99817-1 Side clip, for 99817 bracket

2





Phone: 888-880-3933

E-Zee Milking Equipment, LLC

FAKEOFFS

Replacement Parts For DeLaval® Takeoffs

TAKEOFFS

Parts for SST#2



Illustrations pg. 172

85035	Keypad, with stainless cover and connector board to adapt to ST#2 [®] 5.2, 5.3 or 6.1 boards
85020	Keypad, with connector – board, LESS stainless cover
85070	Silicone keypad, <i>only</i>
85076	Connector board, only, for E-Zee keypad
85025	Ribbon Cable
85040	Replacement keypad kit, with rebuilt circuit board (Specify what version board needed 5.2, 5.3 or 6.1)
85093	Stainless lid only, for SST#2 keypad
85083	Stainless Plate, for E-Zee Keypad and SST#2
85087	Stainless Plate, for V2038 & 98580 board
98771	Stainless box, <i>with cover for SST#2 and silicone style keypad (as shown)</i>
98769	Stainless box, <i>with cover for SST#2,</i> Deeper for HFC sensor

98575

for DL





98582 Keypad kit, with 98580 board, for MP370 and MP380 98580 Circuit board, for S/S MP370 and MP380



98578 Replacement 6.10 board for SST2



13

98590 Claw Drop Interface, for SST 2



98738 Clamp for 2" stainless cylinder with 1/2" NPT thread **98741** Clamp for 3" plastic cylinder with ½" NPT thread These 3" clamps can be used on: Plastic VSO, Little Champ and Plastic SST#2



122

Phone: 888-880-3933

E-Zee Milking Equipment, LLC

Fax: 877-204-7628

Parts fo	r SST#2
<image/>	<image/> <image/>
20165	
98950 Cover kit, for control valve	98688 VAC/VAC control valve, 12V
98951 Blue cover gasket 98952 Fresh air nipple, only	98680 Bayonet kit, VAC/ATM 98678 Bayonet kit, ATM/ATM
98953 Fresh air screen, only	98960 Bayonet kit, VAC/VAC
98954 Blank plug (replaces screen)	98734 Piston, for stainless SST#2 cylinder (for rope)
20164 Gasket, for inlet	98736 Piston, for stainless SST#2 cylinder (for chain)
20165 Shutoff diaphragm, for inlet 98695 Sensor jar	98717Strap to mount stainless SST#2 cylinder to stainless box98719Strap to mount plastic SST#2 cylinder to stainless box
98692 %" Horizontal sensor lid, SST#2	85093 Stainless lid <i>only for SST#2 keypad</i>
98693 %" Vertical sensor lid, SST#2 or DV300	98720 Adaptor plate to mount stainless SST#2 box to plastic cylinder
98694 Sensor float, <i>SST#2</i>	98669 Seal, for SST2 valve, ECO Lite sensor & HP pulsator
98702 Reed switch, SST#2 or ARM takeoffs	98700 2-strand 18GA power wire (per foot)
98710 HFC sensor diaphragm	98704 3 strand wire harness, for SST#2 control valve, 7' long Custom Lengths
98713 Bracket, for HFC sensor 98675 Rubber kit, pipe mount, VAC/ATM	98705 4 strand wire harness, Available
98686 VAC/ATM control valve, 12V	for SST#2 control valve, 7' long
98687 ATM/ATM control valve, 12V	98949 Grommet, for wiring harness

123

Replacement Parts That Fit DeLaval® Takeoffs

TAKEOFFS



124

Phone: 888-880-3933

Replacement Parts That Fit DeLaval® Takeoffs





- 98745
 Pinch cylinder for ARM I

 98747
 12" Retract cylinder for ARM I or II

 98720
 11" Detection of the second second
- 98749 14" Retract cylinder *for Plato*98751 16" Counter balance cylinder *for Plato*

98706 Chain *for ARM I or II, 88"* **98707** Chain *for Plato, 63"*

98796 ^{15/}16" SS retaining ring, *for Plato bushing*

98754

Phone: 888-880-3933

98795

Bushing for Plato arm

E-Zee Milking Equipment, LLC

Fax: 877-204-7628

12 volt DC Mac valve

for ARM II or Plato takeoffs

Replacement Parts For Westfalia® Takeoffs

TAKEOFFS



TAKEOFFS

E-Zee Milking Equipment, LLC

Fax: 877-204-7628

Replacement Parts For Westfalia® Takeoffs



91230 Front cover, only

91911 Apex control valve seal

91913 O-ring, for Apex control valve kit



91903

E-Zee Milking Equipment, LLC

FAKEOFFS

Replacement Parts For Westfalia® Takeoffs

TAKEOFFS



128

Replacement Parts For Westfalia® Takeoffs



TAKEOFFS

129

Phone: 888-880-3933

99172 5%" 99173 3⁄4" 99174 7⁄8"

E-Zee Milking Equipment, LLC

99177 Spring clamp **99175** Clamp half, *only*

91817 Tri clamp inlet for 21/2" line w/gasket

56304 Gasket for Tri clamp inlet

Replacement Parts For Surge® Takeoffs

TAKEOFFS



TAKEOFFS

130

E-Zee Milking Equipment, LLC

Fax: 877-204-7628

Replacement Parts For Surge® Takeoffs



Phone: 888-880-3933

E-Zee Milking Equipment, LLC

TAKEOFFS

131

Replacement Parts for UN® Takeoffs

TAKEOFFS



132

E-Zee Milking Equipment, LLC

Fax: 877-204-7628

Replacement MP380 Style Takeoff HEAVY-DUTY STAINLESS STEEL DESIGN

High Flow Sensor – 12 VAC Input Power



Milk Sweep Function

Built In & Selectable

Claw Drop Function

Option requires **1 - #98590** Claw drop interface kit per unit

Powers up in Detached or Attached mode (Selectable)

Never Lose the Shunts (jumpers) While Setting Up

All main settings are adjusted using on board dip switches

Built in Pulsator Shutoff After Detach

0 to 2 Second Vacuum Application

delay at start of each attach cycle

90 Second to 240 Second Let Down Delay

1 Second to 30 Second Strip Time

Time between end of milk flow until detach

2.5 Second Delay from Detach to Milk Sweep

Feature can be turned OFF

1.2 Second or 2 second Milk Sweep Duration

Not applicable if Milk Sweep is turned OFF

Claw Drop (AUX) Delay: 3, 10, 17, 25 or 40 second

After Detach Cycle (If installed)



IAKEOFFS

Kleen Flo® Takeoff

TAKEOFFS

MODEL 500 TAKEOFF

FEATURES:

- Built in heater to reduce condensation
- Optional accumulative vs. standard strip time via an "on board jumper"

ACCUMULATIVE: In 10 second strip mode, accumulates total of 10 seconds of no milk flow before detaching.

STANDARD: In 10 second strip mode, requires 10 consecutive seconds of no milk flow before detaching.

- Power requirements: 24VAC, 25 WATT
- Full flow sensing

Model 500 Units and Parts

91720	Kleen Flo® 500 – with DL style cylinder and Kleen Flo® sensor
91725	Kleen Flo [®] 500 – with DL style cylinder and Interpuls [®] sensor
91730	Kleen Flo [®] 500 – with WF style cylinder and Kleen Flo [®] sensor
91737	Kleen Flo [®] 500 – with WF style cylinder and Interpuls [®] sensor
91739	Kleen Flo® 500 – with WF style cylinder and Visoflow style sensor
91741	Klee Flo model 500 box assembly, with circuit board
91710	Circuit Board
91785	Control Valve, 24V

Optional Sensors



Illustration pg. 173



99877 3" Line mount Kleen Flo® sensor



91941 Visoflow style sensor



99881 Curb mount Kleen Flo® sensor Illustration pg. 176



IAKEOFFS

134

Kleen Flo® Takeoff

MODEL 600 TAKEOFF

FEATURES:

- Full flow sensing
- Milk sweep
- Dual valve for critical end-of-milk retract delay
- 24 Volt AC/DC power
- Touch switch controls
- LED lights
- Optional claw lift and drop
- Power up in wash mode
- Wash exit connection to take all units out of wash mode with one button push
- In board pulsation

Model 600 Units and Parts

Kleen Flo® 600 – <i>with Kleen Flo® line mount sensor</i>
Kleen Flo® 600 – with Kleen Flo® curb mount sensor
Kleen Flo® 600 – <i>with Interpuls® sensor</i>
Kleen Flo® 600 – with Visoflow style sensor
Kleen Flo® model 600 box assembly, with circuit board
Circuit Board
VAC/ATM control valve, 24V

SEE PAGE 134 for Optional Sensors







Miscellaneous Replacement Takeoff Parts

TAKEOFFS



ACME® Transformers

These 500 Watt - .500 KVA transformers come with a breaker switch installed but are available without if requested.





99717Toggle switch for 24 volt
transformer, (on/off)9259220 AMP breaker switch9259030 AMP breaker switch

Terminals for Circuit Boards



92426



92424

92422 2 pin terminal	92426 6 pin terminal
92423 3 pin terminal	92428 8 pin terminal
92424 4 pin terminal	92430 10 pin terminal
92425 5 pin terminal	

Vacuum Operated Radel Milk Line Shutoff

To convert to normally closed on the Boumatic[®] 3000 series takeoffs, take the plug out of the solenoid and replace it with 78491 solenoid adaptor nipple and order whatever length of 78492 hose that you will need.



Switching Power Supply

The switching power supplies SPD series are specially designed to be used in all automation application where the installation is on a DIN rail and compact dimensions and performance are a must.



61598 VAC Input, 24VDC Output Regulated Switching Power Supply; 20Amps (480 Watts) DIN Rail Mounting

136

Replacement Takeoff Cylinders





SST2 & ALPRO, a 92209 Mac valve is needed MPC: 130 & 150, a 92208 Mac valve is needed For Boumatic detachers:

2000/3000/4000 SERIES, a 92208 Mac valve is needed

OMNI, a 92208 Mac valve is needed

For Westfalia detachers:

ACR SS, ACR3 APEX & METATRON 12 APEX, a 92208 Mac valve is needed

137

Phone: 888-880-3933

E-Zee Milking Equipment, LLC

Fax: 877-204-7628

Replacement Takeoff Labels

TAKEOFFS



138

E-Zee Milking Equipment, LLC

Fax: 877-204-7628

Replacement Parts for Germania® Takeoffs



Phone: 888-880-3933

Kit to rebuild

counterbalance cylinder

E-Zee Milking Equipment, LLC

96121 Pully, for Model C

TAKEOFFS

Replacement Parts for Germania® Takeoffs

TAKEOFFS



96000	Red knob for GM
96001	Green knob for GM
96020-1	PT 421 valve, only
96019	Black shroud adaptor



96112 96033 EV 125 quick Rebuild kit exhaust valve for EV 125 quick exhaust

96225	Diaphragm	
96227	Square o-ring	
96229	Screw	

	35	2	96022 Manual/ omatic valve
0		96047	Valve body
		96041	Valve plunger
		96045	Valve handle
96043	Black knob	(Pack of 1	0)
		(Pack UI I	0)
96042	Valve cam		

Miscellaneous Parts

96005	1∕8" Black tubing
96006	1⁄8" Blue tubing
96007	¹⁄₁₀" Gray tubing
96008	1⁄16" Blue tubing
96009	¹⁄16" Red tubing
96011	‰ " Red tubing
96168	3/16 x 1" Spring pin
96169	¼ x 1" Spring pin
96170	³⁄₃₂ x ⁵⁄₁6" Spring pin
96152	1⁄2" heavy-duty external
	retaining ring
96160	1⁄2" external retaining ring
96013	Brake disc
96139	Chain for Model B/SB
96086	#4 Spring
96061	Neoprene spring
96080	Model B pulley
96026	Claw chain
96053	Chain guide block
96083	Counter balance regulator

96090	Big cylinder
96079	Big cylinder repair kit
96010	Square nylon bushing
96311	1 ¹ / ₈ " MDS nylon bushing
96314	%" MDS nylon bushing
96318	3/8" MDS nylon bushing
96062	U-cup #1, <i>Replaces</i> <i>GM 30731 or 30744 (Pack of 10)</i>
96063	O-ring #1, <i>Replaces GM 30810</i>
96068	U-cup #3, <i>Replaces GM 30736</i> (Pack of 10)
96070	O-ring #2, <i>Replaces GM 30742</i>
96094	3-Fold bushing kits
96095	4-Fold bushing kits
96015	Black cover knob
96030	SS chain <i>(per foot)</i>

96113 White sensor ring

96044 Valve cam pin



96205 Replacement sensor body, *straight cut*



96111 Shutoff,

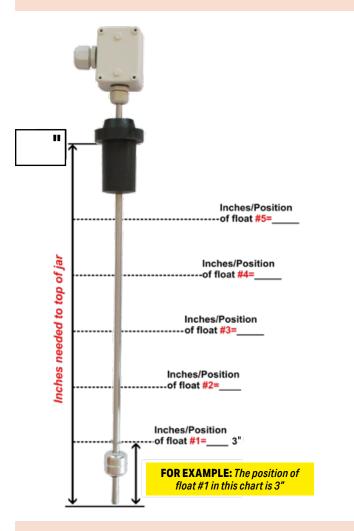
without bracket

for %16" or 5%" hose

96029 Shutoff, with bracket for Model B & C Not Shown 96147 Shutoff, without bracket for ¾" Hose

Kleen Flo® Variable Speed Probe Assembly CUSTOM PROBE ORDER FORM

Probes come with one float. More can be added for an extra charge. Maximum is 5 activation points.



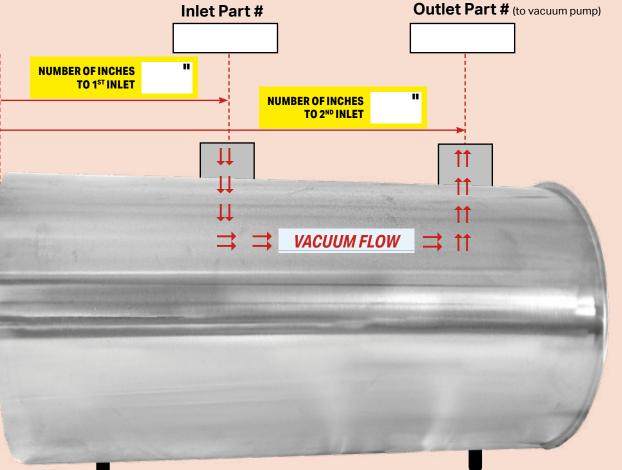
Standard Configuration

• 1st Switch RED • 2nd Switch **YELLOW** • 3rd Switch BLUE • 4th Switch GREEN • Top Switch 2 BROWN (Isolated) Common BLACK Need measurement of • exact location of each additional float for proper placement. Measure from bottom up • for your float(s) position(s) in inches.

Date			PO#		
Name		I			
Phone			Fax		
Float As	ssembly with Probe Holder: (<i>Please circle one</i>) 200)22	20022-1	20023	20023-1
Notes					
20022	Complete probe assembly, with collar and 11/2" probe holder		20004	Additional floa	its,
20022-1		_		INCLUDES: C	ollar and float
20023	Complete probe assembly, with collar and 2" probe holder	_			
20023-1	Complete probe assembly, with clip and 2" probe holder		20015	Junction box,	with large cord grip
			20016	Clip	
			20018	Stainless steel	collar, 5⁄16" ID – 5⁄8" OD – 5⁄16" wid

12 x 18 & 12 x 24 CUSTOM MOISTURE TRAP ORDER FORM

Always measure from back of the moisture trap for the vacuum inlet and outlet

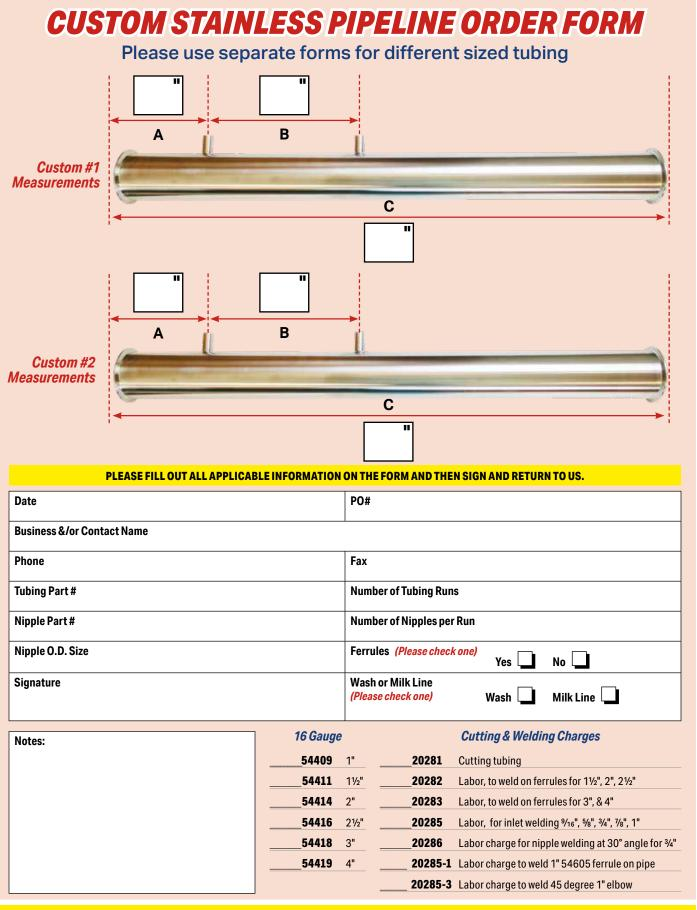


Mounting tabs are 6" in from each end, unless otherwise specified.

Date				PO#
Busines	s &/c	or Contact Nam	e	
Phone				Fax
Signatu	re			
20249	Blai	nk horizontal mo	isture trap with lid, 12 x 18	Outlet has a ball seat and cage
20250	Blai	nk horizontal mo	isture trap with lid, 12 x 24	
20275	3"	NPT threaded	outlet, welded on moisture trap	
20276	4"	NPT threaded	outlet, welded on moisture trap	
20278	4"	Tri clamp	inlet, welded on moisture trap	SHORTER TRAP
20278-1	4"	Tri clamp	outlet, welded on moisture trap	SIZES AVAILABLE
20279	3"	Tri clamp	inlet, welded on moisture trap	UPON REQUEST
20279-1	3"	Tri clamp	outlet, welded on moisture trap	

142

FORMS



Any Questions Call Dustin @ 1-800-768-0887

FORMS

CUSTOM VERTICAL MILK/WASH VAT ORDER FORM 12:00 SEAM 3:00 9:00 6:00 **Top View of Vat Lid View** Milk/Wash Vat Milk/Wash Vat 20280 Master number for Standard ferruled inlet Please add on: -1.5, -2, -2.5, -3 or -4* *For example: 20280-1.5 with Split Lid with Solid Lid 20284 Master number for ferruled inlet with 45° elbow 27020 85 gal 27025 85 gal Please add on: -1.5, -2, -2.5, -3 or -4* 27026 115 gal 27021 115 gal 20287 Master number for Parallel inlets welded on custom vats 27022 150 gal 27027 150 gal Please add on: -1.5, -2, -2.5, -3 or -4* 27023 195 gal 27028 195 gal 27037 225 gal 27036 225 gal

Miscellaneous Parts

20301	3" Overflow welded on custom milk/wash var

27029 275 gal

- 20302 4" Overflow welded on custom milk/wash vat
- 27001 Anti-swirl device for milk/wash vat
- 27018 Spray ball w/ 1.5" pipe x 8" pipe vat

27024 275 gal

27251 500 gal

27254	1 set of 6 adjustable feet for 400 & 500 gallon milk/wash vat; price includes install in vat.
27255	1 set of 4 adjustable feet for 225 & 275 gallon milk/wash vat; price includes install in vat

QTY.	PART#	LOCATION	NOTES

Business &/or Contact Name	PO#			
Phone	hone Fax			
Vat Part #				
Spray Ball Tube with 1½" Ferrule <i>(Please check one)</i> Yes No				
2" Ferrule Welded on Outlet <i>(Please check one</i>	Yes 🛄 No 🛄	Add of Tubing to Legs		
Signature		Date		



ORDER FORM

Fax: 877-204-7628 E-mail: sales@ezmilking.com

After completing this order form please fax or e-mail. An order confirmation will be sent back to you if you provide a return fax number or e-mail address.

PO#	Date
Name	Ship to (If same, check here)
Address	
State Zip	Phone #
Contact	Fax #
Ship Via	E-mail

Orders under \$35.00 and drop ships under \$50.00, are subject to an extra \$5.00 handling charge

QTY.	PART#	DESCRIPTION	PRICE	TOTAL
	IF YOU WOULD LIKE A DIG OR ANY FORM IN THE	SITAL OR HARD COPY OF THIS FORM, CATALOG. PLEASE CONTACT US.	Order Total (Plus shipping)	



CUSTOMER SERVICE IS OUR GOAL

Partnering with you in the dairy industry.

3772 East Newport Road, Gordonville, PA 17529 Toll Free: 888-880-3933 Fax: 877-204-7628



In order that we may handle your returned merchandise more quickly and efficiently, please complete this form and return it with all of the products you are returning. FAILURE TO INCLUDE THIS FORM WITH ALL RETURNS WILL DELAY PROCESSING OF CREDIT.

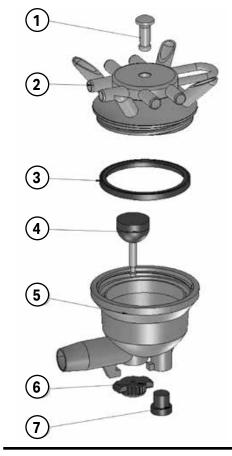
Restocking Fees

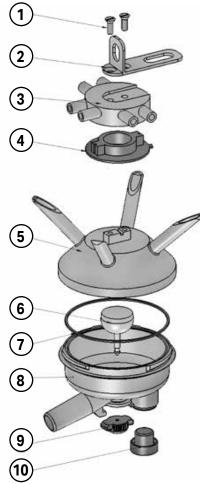
All returns may be subject to a restocking charge as listed below.

- Items returned within 2 MONTHS from the invoice date, and in new condition, NO RESTOCKING FEE.
- Items returned from 2-6 MONTHS, there is a 10% restocking charge.
- Items returned from 6 MONTHS TO 1 YEAR, there is a 20% restocking charge.
- All returns **OVER 1 YEAR**, there is a **50%** restocking charge.

Date									
Customer Nam	e								
Address	lress								
City				State			Zip		
Phone									
	0 - V								
INVOICE#	QTY.	PART#	DESCRIPTION		NEW	USED	FOR REPAIR	COST	TOTAL
					ļ				
NOTES:								Sub-total	
								Shipping	
								% Restocking	
								Total Credit	

Sold on pg. 6





#10867 Replacement Alternating Flow-view Claw

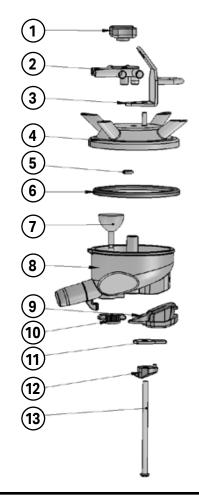
ITEM	PART #	DESCRIPTION	QTY
1	10882	Vent	1
2	10869	Alternating stainless top	1
3	10865	Bowl gasket	1
4	10861	Shutoff	1
5	10860	Flow-view bowl, 180cc	1
6	10864	Shutoff clip	1
7	10870	Bumper	1

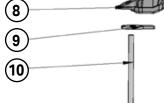
Sold on pg. 6

#10875 Replacement Super Lite Claw WITHOUT Valve, with USED Original Top

#10876 Replacement Super Lite Claw WITH Valve, with USED Original Top

ITEM	PART #	DESCRIPTION	QTY
1	10883	Screw	2
2	10885	Top stainless hanger with loop	1
3	10884	Air chamber	1
4	10899	Gasket for air chamber	1
5	112070	Used Original stainless top	1
6	10862	White shutoff	1
7	10873	Bowl gasket	1
8	10895	Super bowl with valve hole	1
	10894	Super bowl without valve hole	
9	10864	Shutoff clip	1
10	10881	Bumper	1
11	10897	Bowl kit for Super claw WITH valve (includes: 1-6)	1
12	10896	Bowl kit for Super claw WITHOUT valve (includes: 7, 8a, 10)	1





300cc Claw with Valve



- **14327** Replacement 300cc Claw with Valve S.S. ⁹₃₂", back to front
- **14328** Replacement 300cc Claw with Valve S.S. 3%" x 1/4", back to front
- **14329** Replacement 300cc Claw with Valve S.S. $\frac{3}{2}$, back to front
- 14333 Replacement 300cc Claw with Valve S.S. ¼", back to front
- $\textbf{14300} \quad \text{Replacement 300cc Claw with Valve Plastic, $\%_32$" side to side}$
- 14300 Replacement 300cc Claw with Valve Plastic, %32" back to front

ITEM	PART #	DESC	RIPTION	QTY
1	14313	Black nut		1
2	14320	Stainless %32" x %32"	Side to Side Tee	
	14324	Stainless %32" x %32"	Back to Front Tee	
	14321	Stainless ¾" x ¾"	Back to Front Tee	
	14323	Stainless 3/8" x 1/4"	Back to Front Tee	
	14336	Stainless ¼" x ¼"	Back to Front Tee	
	14309	Plastic %32" X %32"	Side to Side Tee	
	14335	Plastic %32" X %32"	Back to Front Tee	
3	14312	Stainless top hanger with loo	р	1
	14346	Stainless top hanger with hoc	ok	
4	14315	Stainless top, VENTED		1
	14340	Stainless top, NON-VENTED		
5	14307	Small gray center gasket		1
6	14305	Bowl gasket		1
7	14351	Gray shut-off valve		1
8	14350	RADEL bowl WITH hole		1
9	14306	Rubber bumper		1
10	14302	Shut-off clip		1
11	14318	Stainless flat tab		1
12	14304	Bolt holder		1
13	14308	Bolt for claw with valve		1
14	14355	Rubber parts kit for claw with	valve (Includes: 5-7,9, & 10)	

300cc Claw without Valve

Sold on pg. 4

- 13304 Replacement 300cc Claw without Valve S.S. %32", side to side
- 13304 Replacement 300cc Claw without Valve S.S. %32", back to front
- 13306 Replacement 300cc Claw without Valve S.S. 3/8" x 1/4", back to front
- 13307 Replacement 300cc Claw without Valve S.S. 3/8" x 9/32", back to front
- 13314 Replacement 300cc Claw without Valve S.S. ¼", back to front
- **13300** Replacement 300cc Claw without Valve Plastic, %₃₂" side to side
- 13312 Replacement 300cc Claw without Valve Plastic, %32" back to front

ITEM	PART#	DES	CRIPTION	QTY
1	14313	Black nut		1
2	14320	Stainless %32" x %32"	Side to Side Tee	
	14324	Stainless %32" x %32"	Back to Front Tee	
	14321	Stainless 3/8" x 3/8"	Back to Front Tee	
	14323	Stainless 3/8" x 1/4"	Back to Front Tee	
	14336	Stainless ¼" x ¼"	Back to Front Tee	
	14309	Plastic %32" x %32"	Side to Side Tee	
	14335	Plastic %32" x %32"	Back to Front Tee	
3	14312	Stainless top hanger with l	оор	1
	14346	Stainless top hanger with h	iook	
4	14315	Stainless top, VENTED		1
	14340	Stainless top, NON-VENTED		
5	14307	Small gray center gasket		1
6	14305	Bowl gasket		1
7	13350	RADEL bowl WITHOUT hole		1
8	14306	Rubber bumper		1
9	14318	Stainless flat tab		1
10	13308	Bolt for claw without valve		1
11	13325	Rubber parts kit for claw w	ithout hold, (Includes: 5, 6, & 8)	

Phone: 888-880-3933

148

Flo Star® Claw

3)

7

95

9

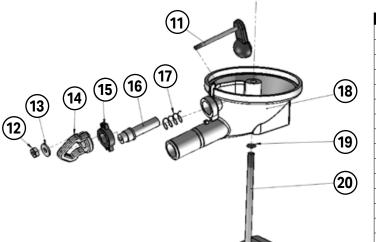
(22)

CHD

1

2

- 14391 Replacement 5%" ID Standard Flo Star® claw WITH valve VENTED
 - $\textbf{14392} \quad \text{Replacement $\%" ID Standard Flo Star® claw WITHOUT valve VENTED}$
- 14393 Replacement 5%" ID Classic Flo Star® claw WITH valve VENTED
- **14394** Replacement 5%" ID Classic Flo Star® claw WITHOUT valve VENTED
- 14395 Replacement 5%" ID Standard Flo Star® claw WITH valve NON-VENTED
- $\textbf{14396} \quad \text{Replacement $\%" ID Standard Flo Star® claw WITHOUT valve NON-VENTED}$
- 14397 Replacement 5%" ID Classic Flo Star® claw WITH valve NON-VENTED
- **14398** Replacement %" ID Classic Flo Star® claw WITHOUT valve NON-VENTED



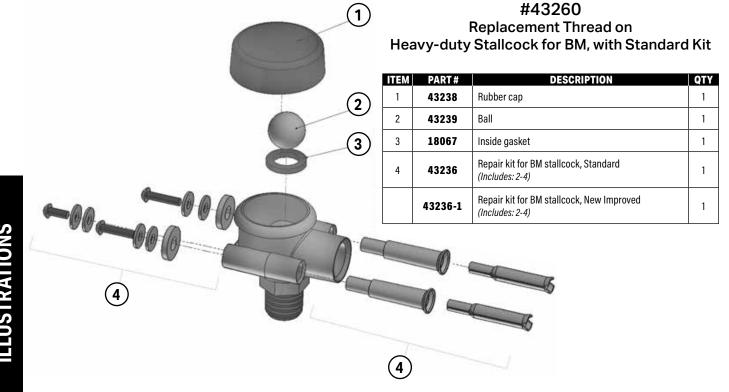
8

10

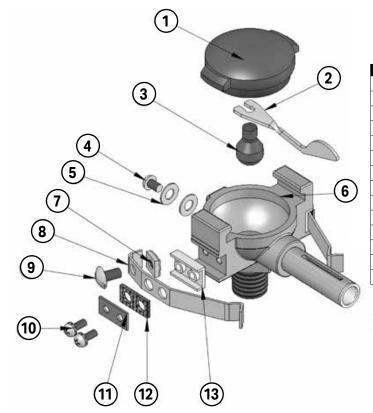
ITEM	PART #	DESCRIPTION	QTY
1	14410	Top knob	1
2	14411	Star lock washer for top knob	1
3	14412	Top hanger	1
4	11445	9/32" air tee	1
5	14431	Top seal for Standard	1
6	14429	Standard top, VENTED	1
	14430	Standard top, NON-VENTED	1
7	14437	Top seal for Classic	1
8	14451	Classic top, VENTED	1
	14450	Classic top, NON-VENTED	1
9	14440	Bowl gasket	1
10	14405	Center seal	1
11	14448	Shutoff valve	1
12	14402	Nut for valve	1
13	14403	Washer for valve	1
14	14449	Handle for shutoff	1
15	14445	Shutoff clip	1
16	14447	Sleeve for shutoff	1
17	14409	Spring for valve	1
18	14425	Claw base WITH valve hole	1
	14426	Claw base WITHOUT valve hole	1
19	14406	Silicone 0-ring for bumper	1
20	14415	Bumper for Standard	1
	14414	Bumper for Classic	1
21	14435	Stainless CIP hanger	1
22	14420	9-piece kit for Flo Star [®] with valve.	1
		(Includes: 2, 5, 7, 9, 11, 12, 16, 18, 20)	
23	14421	6-piece kit for Flo Star [®] without valve. (<i>Includes: 2, 5, 7, 9, 11, 20</i>)	1
24	14443		1
24	14443	Valve kit <i>(Includes: 12-18)</i>	

(5)

6



Sold on pg. 14



#23810 **Replacement DL Alternating Stallcock**

ITEM	PART #	DESCRIPTION	QTY
1	23885	Rubber cap	1
2	23882	Stainless insert	1
3	23880	Rubber plug	1
4	23899	Ground screw	1
5	23897	Flat washer	2
6	23890	Stallcock body	1
7	23896	Square nut	2
8	23893	Stainless contact arm	2
9	23895	Large screw	2
10	23898	Small side screw with tooth washer	4
11	23892	Stainless plate	2
12	23887	Electrical insulator	2
13	23888	Plastic plate	2
14	23875	Gasket	1

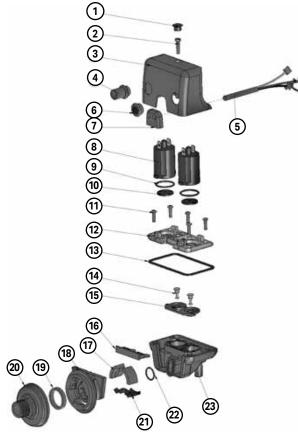
150

(14)

Sold on pg. 17

HP 100 Pulsator

	ITEM	PART #	DESCRIPTION	QTY
	1	20143	Replacement hairpin clip for HP changeover arm	2
	2	20151	Replacement changeover arm bushing	1
	3	20156	Replacement button for HP changeover arm	1
	4	20157	Replacement spring for HP 100 changeover arm	1
(2) (5)	5	20150	Complete replacement changeover arm for HP 100 (Includes: 2-5)	1
	6	20147	Replacement changeover slide	1
	7	20144	Replacement long pin for HP100 changeover holder	1
(3)	8	03365	HP 100 slide seat	1
6	9	03340	HP 102 60:40 ratio slide (96571001DL)	1
	9	03341	HP 102 65:35 ratio slide (99824901DL)	1
	9	03342	HP 102 70:30 ratio slide (95822301DL)	1
	10	20149	Replacement plate gasket	1
	11	20145	Replacement E-clip	2
	12	20146	Replacement bushing for HP ratio rod	2
	13	20142	Replacement diaphragm	2
	14	98669	Replacement seal	1
	15	03368	HP 102 large seal (99576410)	1
	-13	00000		
			~	



Delatron



43350 100B replacement pulsator with 12V coils

43352 100B replacement pulsator with 24V coils

TEM	PART #	DESCRIPTION	QT)
1	98978	Top plug	1
2	98948	Screw for cover	1
3	98950	Cover kit (Includes: 1-4, 98954, 7, & 13)	1
4	98952	Fresh air nipple	1
5	98926	Wiring harness – 18"	1
	98957	Wiring harness – 5'	
6	98953	Fresh air screen	1
	98954	Blank plug (not shown)	
7	98949	Grommet for wiring harness	1
8	43315	12 volt coil	2
	98395	Red 24 volt coil (not shown)	
9	98974	Coil o-ring	2
10	43317	Magnetic plate	2
11	98971	Screw for white base plate	1
12	43305	White base plate	1
13	98951	Blue gasket	1
14	98941	White axle for diaphragm	2
15	98946	Top diaphragm for new style Delatron	1
16	98947	Bottom diaphragm for new style Delatron	1
17	43307	Rubber bumper for bayonet bracket	2
18	43313	Bayonet bracket	1
19	98669	Seal for SST2 valve, ECO Lite sensor, bayonet bracket	1
20	43308	Threaded base mount	1
21	43302	Blue base clip	1
22	98976	Base o-ring	1
23	43310	Bayonet base only	1
	43311	Base kit for bay Delatron pulsator	
	98960	Repair kit for new style Delatron (Includes: 9, 11, 14-16, & 22)	
	98968	2-piece rebuild kit for new style Delatron (Includes: 15-16)	


Delatron

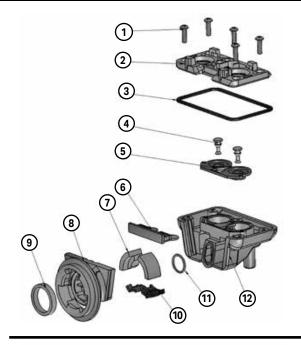
Sold on pg. 18

4336160/40 200SC replacement pulsator, 12VDC4336665/35 200SC replacement pulsator, 12VDC4337170/30 200SC replacement pulsator, 12VDC

TEM	PART #	DESCRIPTION	QT)
1	98978	Top plug	1
2	98948	Screw for cover	1
3	43360	60/40 Circuit board with cover	1
	43365	65/35 Circuit board with cover	1
	43370	70/30 Circuit board with cover	1
	43359	Cover only for 200SC	
	43364	60/40 Circuit board & wiring harness only, less cover	
	43369	65/35 Circuit board & wiring harness only, less cover	
	43374	70/30 Circuit board & wiring harness only, less cover	
4	98953	Fresh air screen	2
5	43315	12 volt coil	2
6	98974	Coil O-ring	2
7	43317	Magnetic plate	2
8	98971	Screw for white base plate	5
9	43305	White base plate	1
10	98951	Blue gasket	1
11	98941	White axle for diaphragm	2
12	98946	Top diaphragm for new style Delatron	1
13	98947	Bottom diaphragm for new style Delatron	1
14	43324	Base slide for stallcock mount (Insludes: 15-18)	1
15	43332	Left hand guard	1
16	43331	Right hand guard	1
17	43328	Left hand contact pin	1
18	43327	Right hand contact pin	1
19	43320	Stallcock base only	1
	43322	Base kit for 200SC Delatron pulsator	
	98960	Repair kit for new style Delatron (Includes: 6, 8, 11-13)	
	98968	2-piece rebuild kit for new style Delatron (Includes: 12-13)	

ILLUSTRATIONS

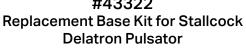




Sold on pg. 19 #43311 Replacement Base Kit for Bayonet **Delatron Pulsator**

ITEM	PART #	DESCRIPTION	QTY
1	98971	Screw for white base plate	5
2	43305	White base plate	1
3	98951	Blue gasket	1
4	98941	White axle for diaphragm	2
5	98946	Top diaphragm for new style Delatron	1
6	98947	Bottom diaphragm for new style Delatron	1
7	43307	Rubber bumper for bayonet bracket	2
8	43313	Bayonet bracket	1
9	98669	Seal for bayonet bracket	1
10	43302	Blue base clip	1
11	98976	Base o-ring	1
12	43310	Bayonet base only	1
	98968	2-piece rebuild kit for new style Delatron (Includes: 5-6)	
	98960	Replacement repair kit for new style Delatron	

Sold on pg. 19



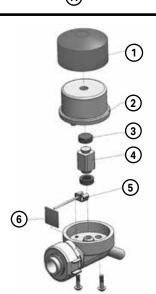
ITEM	PART #	DESCRIPTION	QTY
1	98971	Screw for white base plate	5
2	43305	White base plate	1
3	98951	Blue gasket	1
4	98941	White axle for diaphragm	2
5	98946	Top diaphragm for new style Delatron	1
6	98947	Bottom diaphragm for new style Delatron	1
7	43324	Base slide for stallcock mount (Includes: 8-11)	1
8	43332	Left hand guard	1
9	43331	Right hand guard	1
10	43328	Left hand contact pin	1
11	43327	Right hand contact pin	1
12	43320	Stallcock base only	1
	98968	2-piece rebuild kit for new style Delatron (Includes: 5-6)	
	98960	Replacement repair kit for new style Delatron	

Sold on pg. 17

Magnetic Pulsator

ITEM	PART #	DESCRIPTION	QTY
1	20137	Fly guard	1
2	20135	Magnet	1
3	20139	Piston cap	2
4	117670	Used piston with new caps for magnetic pulsator (Includes: 3)	1
5	20133	Spring	1
6	20134	Insulating plate	1









Sold on pg. 15 #23031 Complete Adaptor for D95 to DL Bucket Lid

ITEM	PART #	DESCRIPTION	QTY
1	23029	Top rubber grommet	1
2	23040	Top plastic slide	1
3	23027	Check valve	1
4	23032	0-ring	1
5	23056	Adaptor only	1
6	23028	Chamber gasket	1

Sold on pg. 15

#23025 Complete Chamber for HP Lid

ITEM	PART #	DESCRIPTION	QTY
1	23023	Check valve	1
2	23030	Chamber only	1
3	23028	Chamber gasket	1

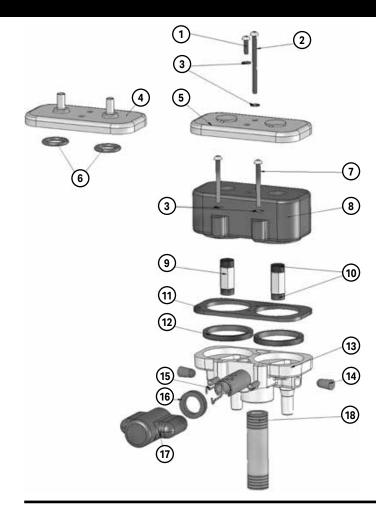
Sold on pg. 110

#17890 Mark II Regulator

ITEM	PART #	DESCRIPTION	QTY
1	17862	Replacement top rubber knob	1
2	17867	Filter cap	1
3	17863	Filter cap o-ring Sentinel Mark II	1
4	17852	Replacement top dome filter	1
5	17865	Adjuster housing	1
6	17869	Dome diaphragm	1
7	17856	Diaphragm with plate	1
8	17864	White flange assembly	1
9	17859	Rod seal	1
10	17868	Retaining washer	1
11	17854	Flow Ring	1
12	17858	Silicone outlet seal	1
13	17866	Poppet assembly	1
14	17853	Roll seal	1
15	17855	Closing spring for Mark II regulator	1
16	17857	Plug for Mark II regulator	1
17	17876	Outlet body	1
18	17849	Replacement foam filter	1
	17850	Sentinel Mark II foam filter	
	17870	4-piece repair kit for Mark II (Includes: 3,6,13, & 14)	
	17875	Worn parts kit for Mark II (Includes: 1, WP, 3, 5-8, 10, 11, 13, & 14)	

E-Zee Milking Equipment, LLC

Phone: 888-880-3933



#43186 Sold on pg. 20

Replacement BM Style Pulsator, WITH Fresh Air, Parlor Model

#43187 Replacement BM Style Pulsator, WITHOUT Fresh Air, Parlor Model

ITEM	PART #	DESCRIPTION	QTY
1	43254	Short screw	1
2	43252	Long screw	1
3	43255	Star washer	4
4	43222	Cover with fresh air (Includes: 6)	1
5	43223	Standard cover	1
6	43226	0-ring	2
7	43253	Medium screw	2
8	43215	Black coil, HI FLO	1
9	43231	Piston with rubber parts (Includes: 10)	2
10	43241	Top and bottom cap for piston	4
11	43218	Foam filter	2
12	43232	Coil seal	1
13	43216	Base kit (Includes: 12-17)	1
14	43249	Side plug	2
15	43251	Spring	1
16	43233	Front seal	1
17	43248	Nipple protector	1
18	65563	1/2" x 21/2" galvanized pipe	1
	43240	Small repair kit (Includes: 9, 12, & 16)	
	43245	Large repair kit (<i>Includes: 1-3, 7, 9, 11, 12, 14, 16,</i> <i>& 1-43329 dust cap</i> not pictured)	

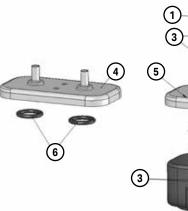
Sold on pg. 20

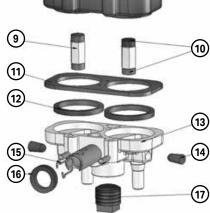
#43184

Replacement BM Style Pulsator, WITH Fresh Air, Stanchion Barn Model

#43185 Replacement BM Style Pulsator, WITHOUT Fresh Air, Stanchion Barn Model

ITEM	PART #	DESCRIPTION	QTY
1	43254	Short screw	1
2	43252	Long screw	1
3	43255	Star washer	4
4	43222	Cover with fresh air (Includes: 6)	1
5	43223	Standard cover	1
6	43226	0-ring	2
7	43253	Medium screw	2
8	43215	Black coil, HI FLO	1
9	43231	Piston with rubber parts (Includes: 10)	2
10	43241	Top and bottom cap for piston	4
11	43218	Foam filter	2
12	43232	Coil seal	1
13	43216	Base kit (Includes: 12-17)	1
14	43249	Side plug	2
15	43251	Spring	1
16	43233	Front seal	1
17	43219	Plug	1
	43240	Small repair kit (Includes: 9, 12, & 16)	
	43245	Large repair kit (<i>Includes: 1-3, 7, 9, 11, 12, 14-16,</i> & <i>1-43329 dust cap</i> not pictured)	

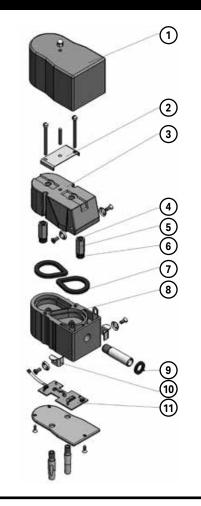




2

 \overline{O}

(8)



Sold on pg. 21 #43650 Replacement 60/40 Pulsator for Universal

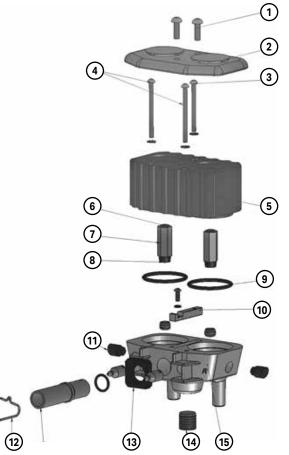
#43652 Replacement 55/45 Pulsator for Universal

ITEM	PART #	DESCRIPTION	QTY
1	43683	Cover	1
2	43668	Top stainless plate for blue coil	1
3	43665	Coil	1
4	43241	Rubber cap	2
5	98935	Piston (Includes: 4-6)	2
6	98934	Top plug for UN style piston	2
7	98937	Teardrop gasket	2
8	43661	60/40 base only (Includes: 8-11)	1
	43665	55/45 base only (Includes: 8-11)	1
9	98936	Stallcock seal	1
10	43687	Right stallcock contact	1
11	43660	60/40 board	1
	43656	55/45 board	1
	98939	Repair kit for UN pulsator (Includes: 4-7, & 9)	1

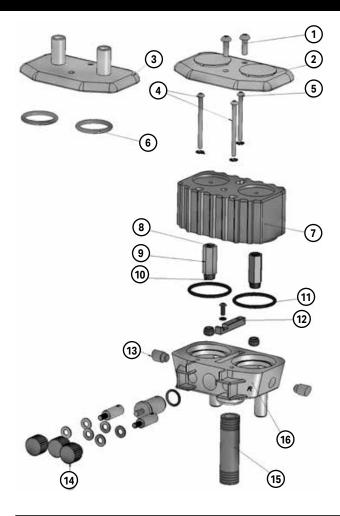
Sold on pg. 22

#43165 Replacement Round Nipple Pulsator for Surge, Standard Cover

ITEM	PART #	DESCRIPTION	QTY
1	43118	Cover screw	2
2	43137	Standard cover	1
3	43250	Medium screw	1
4	43252	Long screw	2
5	43115	Black coil	1
6	43108	Top plug	2
7	43104	Piston (Includes: 6-8)	2
8	43107	Bottom cap	2
9	43105	0-ring	2
10	NS43150-3	Connector bridge	1
11	43171	Rubber side plug	2
12	43151	Spring	1
13	43178	Round gasket	1
14	43173	Plug	1
15	43167	Round nipple base kit (Includes: 9-15)	1
	43105	Repair kit (Includes: 6-9)	



Phone: 888-880-3933



Sold on pg. 22 #43155 Replacement Parlor Style Pulsator for Surge Standard Cover

#43156 Replacement Parlor Style Pulsator for Surge Fresh Air Cover

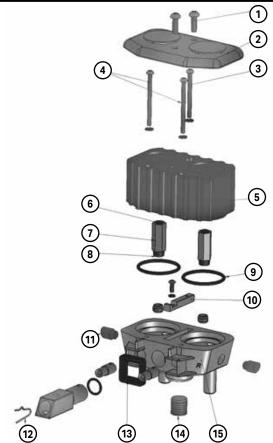
ITEM	PART #	DESCRIPTION	QTY
1	43118	Cover screw	2
2	43137	Standard cover	1
3	10600	Fresh air cover (Includes: 6)	1
4	43252	Long screw	2
5	43250	Medium screw	1
6	10601	0-ring for fresh air cover	2
7	43115	Black coil	1
8	43108	Top plug	2
9	43104	Piston (Includes: 8-10)	2
10	43107	Bottom cap	2
11	43102	0-ring	2
12	NS43150-3	Connector bridge	1
13	43171	Rubber side plug	2
14	43149	Knob	3
15	43181	%" x 2.5" galvanized nipple	1
16	43157	Parlor Style Base Kit (Includes: 11-16)	1
	43105	Repair Kit (Includes: 8-11)	



ILLUSTRATIONS

#43160 Replacement Square Nipple Pulsator for Surge, Standard Cover

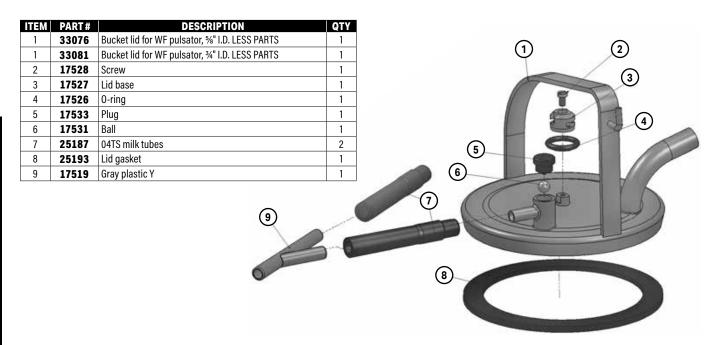
ITEM	PART #	DESCRIPTION	QTY
1	43118	Cover screw	2
2	43137	Standard cover	1
3	43250	Medium screw	1
4	43252	Long screw	2
5	43115	Black coil	1
6	43108	Top plug	2
7	43104	Piston (Includes: 6-8)	2
8	43107	Bottom cap	2
9	43102	0-ring	2
10	NS43150-3	Connector bridge	1
11	43171	Rubber side plug	2
12	43151	Spring	1
13	43175	Square gasket	1
14	43173	Plug	1
15	43167	Square nipple base kit (Includes: 9-15)	1
	43105	Repair Kit (Includes: 6-9)	

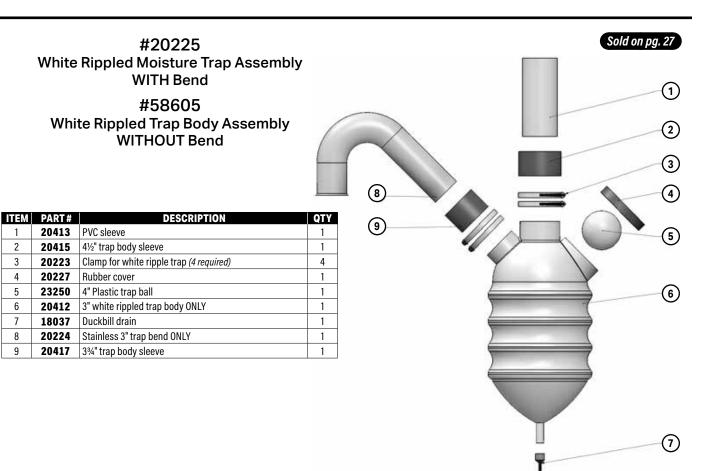


Sold on pg. 88

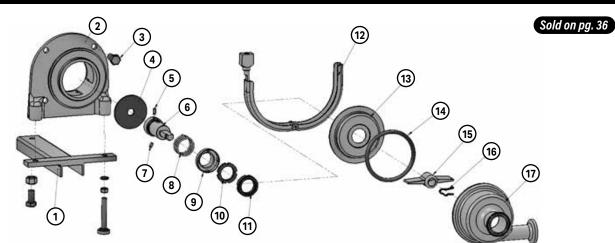
#33075 Replacement Bucket Lid for WF Pulsator with Parts, %" I.D.

#33080 Replacement Bucket Lid for WF Pulsator with Parts, ¾" I.D.





ILLUSTRATIONS



10401	D-Style <i>floor mount</i> milk pump with 1 HP 1 phase Sterling Stainless motor
10402	D-Style <u>wall mount</u> milk pump with 1 HP 3 phase Sterling Stainless motor
10403	D-Style <u>floor mount</u> milk pump with 1 HP 3 phase Sterling Stainless motor
10404	D-Style <u>floor mount</u> milk pump

	with 1 HP 3 phase Sterling Stainless motor
L0404	D-Style <u>floor mount</u> milk pump with 1½ HP 1 phase Sterling Stainless motor

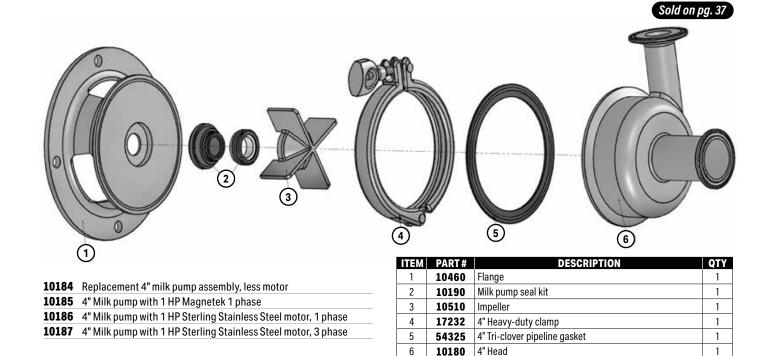
ITEM	PART #	DESCRIPTION	QTY
1	10433	T-bracket to convert to floor mount milk pump	1
2	10431	SS mount	1
3	10422	Housing mount bold	4
4	10424	Rubber shaft slinger	1
5	10398	Set screw for D-style milk pump shaft, for keyway	1
6	10213	Shaft (Includes: 5 & 7)	1
7	10399	Standard set screw	1
8	10429	Spring	1
9	10425	Stainless milk pump collar	1
10	10428	Rubber milk pump seal	1
11	10426	Carbon seal	1

10405	D-Style
10411	Replacement D-Style <i>wall mount</i> 1 HP milk pump less motor
10413	Replacement D-Style <i>floor mount</i> 1 HP milk pump less motor

- 10432 D-Style *wall mount* milk pump with 1 HP 1 phase Magnetek motor 10434 D-Style wall mount milk pump with 1HP 1 phase Sterling Stainless motor
- 10437 D-Style *floor mount* milk pump with 1 HP 1 phase Magnetek motor

ITEM	PART #	DESCRIPTION	QTY
12	10423	SS housing clamp	1
13	10210	Backplate	1
14	10427	4" O-ring for D-style milk pump	1
15	10391	SS impeller for 1 HP	1
	10393	Impeller for 1.5 HP	1
16	10394	SS shaft clip	1
17	10520	SS housing	1
17	10421	Larger housing for 1½ HP	1
18	10395	Kit for Kleen Flow D-style milk pump 3 piece (Includes: 10, 11, & 14)	1





Kleen Flo® T-Style #8



- 59738 Kleen Flo T-Style #8 milk pump, 3" x 2.5", 7%" impeller, 1%" shaft, rated 10 HP, 1800 RPM, internal seal, 3" x 2.5" tri clamp
- Kleen Flo T-Style #8 milk pump, 3" x 2", 7%" impeller, 1%" shaft, 59739 rated 7.5 HP, 1800 RPM, internal seal, threaded parts
- 59740 Kleen Flo T-Style #8milk pump, 3" x 2", 61%" impeller, 11%" shaft, rated 5 HP, 1800 RPM, internal seal, threaded parts
- 59741 Kleen Flo T-Style #8 milk pump, 3" x 2", 6%" impeller, 1%" shaft, rated 5 HP, 1800 RPM, internal seal
- Kleen Flo T-Style #8 milk pump, 3" x 2", 7%" impeller, 1%" shaft, 59742 rated 7. 5 HP, 1800 RPM, internal seal
- 59743 Kleen Flo T-Style #8 milk pump, 3" x 2", 7%" impeller, 1%" shaft, rated 10 HP, 1800 RPM, internal seal

100

(2)

- 59744 Kleen Flo T-Style #8 milk pump, 3" x 3", 7%" impeller, 1%" shaft, rated 10 HP, 1800 RPM, internal seal
- 59745 Kleen Flo T-Style #8 milk pump, 3" x 2", 7%" impeller, 1%" shaft, rated 7.5 HP, 1800 RPM, internal seal, threaded parts
- 59746 Kleen Flo T-Style #8 milk pump, 3" x 2", 7%" impeller, 1%" shaft, rated 10 HP, 1800 RPM, internal seal, threaded parts
- 59747 Kleen Flo T-Style #8 milk pump, 3" x 2", 7%" impeller, 1%" shaft, rated 10 HP, 1800 RPM, internal seal, 3" thread x 2" tri-clamp Kleen Flo T-Style #8 milk pump, 3" x 2", 7%" impeller, 1%" shaft, 59748

(11)

rated 10HP, 1800 RPM, internal seal, 3" tri-clamp x 2" thread 59749 Kleen Flo T-Style #8 milk pump, 3" x 3", 7% impeller, 1%" shaft, rated 10 HP, 1800 RPM, internal seal, 3" tri-clamp x 3" nut

)00	(h)]	
ART #	DESCRIPTION	QTY	ITEM	PART #	DESCRIPTION
9801	Adapter for #8 milk pump, #9276-04 215T	1		59669	7¾" impeller for #8 pump
	· · ·	+			

(4) (5)

(3)

(6)(7)

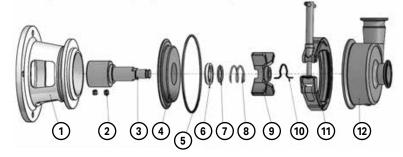
(8)

	PART #	DESCRIPTION	QTY	ITEM	PART #	DESCRIPTION	QTY
1	59801	Adapter for #8 milk pump, #9276-04 215T	1		59669	7%" impeller for #8 pump	
2	59769	Milk pump shaft for #8, 1%" for internal seal, 9376-67	1		59670	7%" impeller for #8 pump	
	59766	Milk pump shaft for #8, 1½" for internal seal, 9375-67		9	59764	Impeller clip for milk shaft	1
3	59768	Backplate for #8, internal seal	1	10	59799	Housing clamp for #8 milk pump	1
4 !	59540	Large O-ring	1	11	59830	Housing for #8, 3" x 2" clamp	1
5 !	59543	Teflon seal	1		59831	Housing for #8, 3" x 2" threaded	
6	59541	Small O-ring	1		59832	Housing for #8, 3" x 3" clamp	
7	59542	Spring	1		59833	Housing for Thomsen #8, 3" x 3" threaded	
8	59671	7%" impeller for #8 pump	1	12	59792	Set screw for Thomsen pump shaft, standard	2
	59667	6%" impeller for #8 pump			59829	Set screw for Thomsen shaft with full dog, 5/16" x ½"	
	59668	7%" impeller for #8 pump		13	59763	Internal seal kit, Thomsen #8, #9359-B0 (Includes: 4-7, & 9)	1

Sold on pg. 38

#59716 Kleen Flo[®] T-Style #5 **Internal Milk Pump**

2" x 2", 4%" Impeller, 1%" Shaft, 182-TC, Rated 5 HP 3450 RPM



ITEM	PART #	DESCRIPTION	QTY
1	59774	Adapter for Kleen Flo [®] T-Style #5 milk pump, 56-C / 145-TC	1
	59777	Adapter for Kleen Flo [®] T-Style #5 milk pump, 182-T / 184T	
2	59792	Set screw for pump shaft, standard for Kleen Flo® T-Style milk pump	2
	59829	Set screw for shaft with full dog, 5⁄16" x ½" for Kleen Flo® T-Style milk pump	
3	59785	Pump shaft for Kleen Flo® T-Style #5 & 6, 11/8"	1
4	59828	Backplate for Kleen Flo [®] T-Style #5 internal seal	1
5	59795	#5 O-ring for Kleen Flo® T-Style milk pump	1
6	59762	Ceramic seal for internal seal kit for Kleen Flo® T-Style milk pump	1
7	59793	Small o-ring for Kleen Flo® T-Style milk pump	1
8	59761	Spring for internal seal kit for Kleen Flo® T-Style milk pump	1

ITEM	PART #	DESCRIPTION	QTY
9	59651	41/8" Impeller for Kleen Flo® T-Style #5 pump	1
	59652	4%" Impeller for Kleen Flo [®] T-Style #5 pump	
	59650	4%" Impeller for Kleen Flo® T-Style #5 pump	
	59654	4‰" Impeller for Kleen Flo® T-Style #5 pump	
10	59765	Impeller clip for #4, #5, and #6 pump shaft for Kleen Flow T-Style milk pump	1
11	59628	Housing clamp for #5 milk pump	1
	59535	T-Bolt for clamps for Kleen Flo® T-Style milk pump	
	59536	T-Handle for clamps for Kleen Flo® T-Style milk pump	
12	59798	Housing for Kleen Flo® T-Style #5, 2" x 2"	1
	59800	Housing for Kleen Flo [®] T-Style #5, 2" x 1.5"	
	59760	Internal seal kit for #4, #5, and #6 pumps (<i>Includes: 5-8, & 10</i>) for Kleen Flo [®] T-Style milk pump	1

(10)

(11)

Sold on pg. 39

(12)

QTY

Kleen Flo® T-Style #6 Internal Milk Pump

- 59720 Kleen Flo T-Style #6 milk pump, 2" x 2", 4%" impeller, 7/8" shaft, 145-TC, rated 3 HP, 3450 RPM
- 59721 Kleen Flo T-Style #6 milk pump, 2" x 1.5", 4%" impeller, 7/8" shaft, 145-TC, rated 3 HP, 3450 RPM
- 59722 Kleen Flo T-Style #6 mi 11%" shaft, 182-TC, rate
- 59726 Kleen Flo T-Style #6 mi 11/8" shaft, 182-TTC, ra

ITEM PART #

1

2

1%"	n Flo T-Style #6 milk pump, 2" x 2", 5%" impeller, shaft, 182-TC, rated 3 HP, 1800 RPM n Flo T-Style #6 milk pump, 2" x 2", 5%" impeller,		y		K T
 1%"	shaft, 182-TTC, rated 5 HP, 3450 RPM	1	2 (345678	9(
PART #	DESCRIPTION	QTY	ITEM PART#	DESCR	IPTION
59776	Adapter for # 6 milk pump, #9265-04 56-C / 145-TC	1	59660	4%" impeller for #6 milk pump	
59773	Adapter for #6 milk pump, #9265-04 182-T / 184-T		59655	4%" impeller for #6 milk pump	
59792	Set screw for pump shaft, standard for Kleen Flo® T-Style milk	2	59656	51/8" impeller for #6 milk pump	
33132	pump	2	59658	5%" impeller for #6 milk pump	
59829	Set screw for shaft with full dog, 5/16 x ½" for Kleen Flo® T-Style		59657	5%" impeller for #6 milk pump	

		59829	Set Screw for Shart with full dog, 716 X 72 for Kieen Flo 1-Style	
		JJ0ZJ	milk pump	
3		59785	Milk pump shaft for #6, 1%" for Kleen Flo® T-Style milk pump	1
4	ł	59797	Backplate for #6, internal seal	1
5		59796	#6 O-ring for Kleen Flo [®] T-Style milk pump	1
6	i	59762	Ceramic seal for internal seal kit for Kleen Flo® T-Style milk pump	1
7		59793	Small O-ring for Kleen Flo [®] T-Style milk pump	1
8		59761	Spring for internal seal kit for Kleen Flo® T-Style milk pump	1
9		59659	4¾" impeller for #6 milk pump	1

	59660	4%" impeller for #6 milk pump	
	59655	41/8" impeller for #6 milk pump	
	59656	51/s" impeller for #6 milk pump	
	59658	5¾" impeller for #6 milk pump	
	59657	5%" impeller for #6 milk pump	
10	59765	Impeller clip for #4, #5, and #6 pump shaft for Kleen Flo® T-Style	1
10	39703	milk pump	1
11	59827	Housing clamp for #6 milk pump	1
	59535	T-Bolt for clamps for Kleen Flo [®] T-Style milk pump	
	59536	T-Handle for clamps for Kleen Flo® T-Style milk pump	
12	59824	Housing for #6, 2" x 2"	1
	59760	Internal seal kit for #4, #5, and #6 pumps	1
	39/00	(Includes: 5-8, & 10) for Kleen Flo® T-Style milk pump	

Kleen Flo T-Style #5 External Milk Pump

A M

Kleen Flo® T-Style #4 & #5 External Milk Pump

59714

59715 59717

59718

59719

Sold on pgs. 38-39

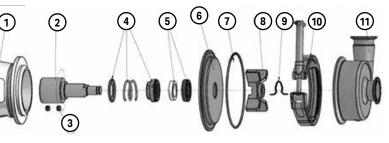
- 59700 Kleen Flo® T-Style #4 milk pump, 1.5" x 1.5", 3%" impeller,%" shaft
 59701 Kleen Flo® T-Style #4 milk pump, 1.5" x 1.5", 3%" impeller,%" shaft, reduced discharge
 59704 Kleen Flo® T-Style #4 milk pump, 1.5" x 1.5", 3%" impeller,%" shaft
 59705 Kleen Flo® T-Style #4 milk pump, 1.5" x 1.5", 3%" impeller,%" shaft, reduced discharge
 59708 Kleen Flo® T-Style #4 milk pump, 1.5" x 1.5", 3%" impeller,%" shaft
- 59710
- Kleen Flo[®] T-Style #4 milk pump, 1.5" x 1.5", 3%" impeller,%" shaft, reduced discharge Kleen Flo[®] T-Style #4 milk pump, 1.5" x 1.5", 3%" impeller,%" shaft, reduced discharge 59707
- Kleen Flo® T-Style #4 milk pump, 1.5" x 1.5", 37%" impeller,7%" shaft, reduced discharge 59706
- 59709 Kleen Flo® T-Style #4 milk pump, 2" x 1.5", 3%" impeller,5%" shaft
- Kleen Flo® T-Style #4 milk pump, 2" x 1.5", 37s" impeller,7s" shaft 59711
- Kleen Flo® T-Style #4 milk pump, 2" x 1.5", 3%" impeller, %" shaft, 59730 reduced discharge
- 59712 Kleen Flo® T-Style #4 milk pump, 2" x 2", 3%" impeller, %" shaft
- 59732 Kleen Flo® T-Style #4 milk pump, 1.5" x §.5", 37%" impeller,5%" shaft,
- reduced discharge (LH) 59733 Kleen Flo® T-Style #4 milk pump, 1.5" x 1.5", 37%" impeller,7%" shaft,
- reduced discharge (LH)
- 59731 Kleen Flo® T-Style #4 milk pump, 2" x 1.5", 3%" impeller,%" shaft, reduced discharge (LH)
- 59734 Kleen Flo® T-Style #4 milk pump, 2" x 1.5", 3%" impeller,%" shaft, reduced discharge (LH)

ITEM	PART #	DESCRIPTION	QTY
1	59775	Adapter #4 milk pump for Kleen Flo® T-Style	1
	59774	Adapter for #5 milk pump, #9225-04 56-C for Kleen Flo® T-Style	
	59777	Adapter for #5 milk pump, #9259-04 for Kleen Flo® T-Style	
2	59784	Milk pump shaft for #4, #5, #6,5%" for Kleen Flo® T-Style	1
	59786	Milk pump shaft for #4, #5, #6,%" for Kleen Flo® T-Style	
	59785	Milk pump shaft for #5 & #6, 1%" for Kleen Flo® T-Style	
3	59792	Set screw for pump shaft, standard for Kleen Flo® T-Style	2
	59829	Set screw for shaft with full dog, 5/16" x ½" for Kleen Flo® T-Style	
4	59771	Rotary seal for #4, #5, or #6 for Kleen Flo® T-Style	1
5	59770	Ceramic wear ring for #4, #5, or #6 for Kleen Flo® T-Style	1
6	59782	Backplate for #4 external seal for Kleen Flo® T-Style	1
	59787	Backplate for #5 external seal for Kleen Flo® T-Style	
7	59794	#4 O-ring for Kleen Flo [®] T-Style	1
	59795	#5 O-ring for Kleen Flo [®] T-Style	
	59796	#6 O-ring for Kleen Flo [®] T-Style	
8	59576	3%" Impeller for #4 milk pump for Kleen Flo® T-Style	1
	59577	35/8" Impeller for #4 milk pump for Kleen Flo® T-Style	
	59578	37%" Impeller for #5 milk pump for Kleen Flo® T-Style	
	59651	41/8" Impeller for #5 milk pump for Kleen Flo® T-Style	
	59652	4%" Impeller for #5 milk pump for Kleen Flo® T-Style	
	59650	4%" Impeller for #5 milk pump for Kleen Flo® T-Style	

Kleen Flo® T-Style #5 milk pump, 2" x 2", 4%" impeller,%" shaft
Kleen Flo® T-Style #5 milk pump, 2" x 2", 4%" impeller,7%" shaft
Kleen Flo® T-Style #5 milk pump, 2" x 1.5", 4%" impeller, 1%" shaft,
182-TC, rated 3 HP, 3450 RPM

59713 Kleen Flo® T-Style #5 milk pump, 2" x 1.5", 41/8" impeller,7/8" shaft Kleen Flo® T-Style #5 milk pump, 2"x 2", 41%" impeller,7%" shaft

Kleen Flo® T-Style #5 milk pump, 2" x 1.5", 4%" impeller,7%" shaft



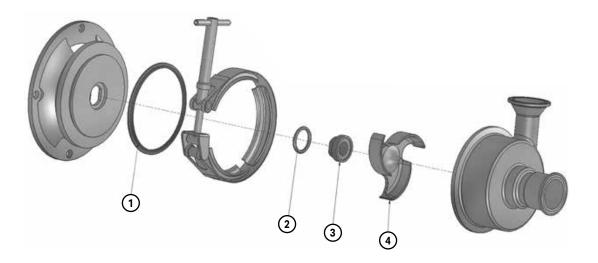
ΗM	PART #	DESCRIPTION	QT
	59654	4%" Impeller for #5 milk pump for Kleen Flo® T-Style	
9	59765	Impeller clip for #4, #5, & #6 pump shaft for Kleen Flo® T-Style	2
10	59789	Housing clamp for #4 milk pump for Kleen Flo® T-Style	1
	59628	Housing clamp for #5 milk pump for Kleen Flo® T-Style	
	59535	T-Bolt for Kleen Flo® T-Style	
	59536	T-Handle for Kleen Flo® T-Style	
11	59788	Housing for #4, 1.5" x 1.5" for Kleen Flo® T-Style	1
	59790	Housing for #4, Left Hand, Reduced discharge, 1.5" x1.5" for Kleen Flo® T-Style	
	59825	Housing for #4, Reduced discharge, 1.5" x 1.5" for Kleen Flo® T-Style	
	59826	Housing for #4, 2" x 1.5" for Kleen Flo® T-Style	
	59822	Housing for #4, Reduced discharge, 2" x 1.5" for Kleen Flo® T-Style	
	59823	Housing for #4, Left Hand, Reduced discharge, 2" x 1.5" for Kleen Flo® T-Style	
	59780	Housing for #4, 2" x 2" for Kleen Flo® T-Style	
	59798	Housing for #5, 2" x 2" for Kleen Flo® T-Style	
	59800	Housing for #5, 2" x 1.5" for Kleen Flo® T-Style	
	59750	External seal kit for #4, #5, and #6 pumps for Kleen Flo® T-Style	
	39/90	(Includes: 4, 5, 7, and 9)	
	59756	External seal for #4, with S/S wear ring for Kleen Flo® T-Style	
	39/90	#9222-V6	

Phone: 888-880-3933



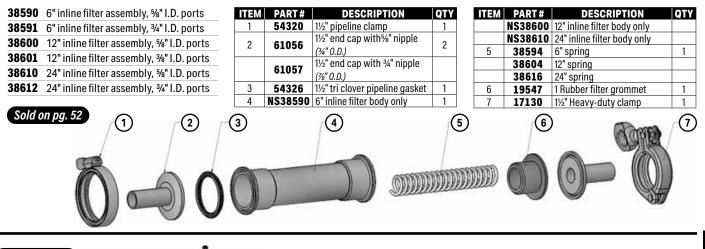
PART #	DESCRIPTION	QTY	ITEM	PART #	DESCRIPTION	QTY
59911	Adaptor	1	6	14766	New style body gasket	1
14758	Cotter pin clip for 1 HP	1	7	59912	Impeller	1
14770	Rotating head assembly	1	8	59915	Housing	1
14757	Ceramic and rubber seal	1	9	59917	Wingnut	2
59913	Backplate	1	10	14768	Repair kit for new style Anderson pump (Includes: 3, 4, & 6)	
	59911 14758 14770 14757	PART# DESCRIPTION 59911 Adaptor 14758 Cotter pin clip for 1 HP 14770 Rotating head assembly 14757 Ceramic and rubber seal 59913 Backplate	59911 Adaptor 1 14758 Cotter pin clip for 1 HP 1 14770 Rotating head assembly 1 14757 Ceramic and rubber seal 1	59911 Adaptor 1 6 14758 Cotter pin clip for 1 HP 1 7 14770 Rotating head assembly 1 8 14757 Ceramic and rubber seal 1 9	59911 Adaptor 1 6 14766 14758 Cotter pin clip for 1 HP 1 7 59912 14770 Rotating head assembly 1 8 59915 14757 Ceramic and rubber seal 1 9 59917	59911 Adaptor 1 6 14766 New style body gasket 14758 Cotter pin clip for 1 HP 1 7 59912 Impeller 14770 Rotating head assembly 1 8 59915 Housing 14757 Ceramic and rubber seal 1 9 59917 Wingnut

Sta-Rite Milk Pump



ITEM	PART #	DESCRIPTION	QTY
1	59888	Housing gasket	1
2	59886	Small 0-ring	1
3	59887	Carbon seal	1
4	59892	Replacement stainless 3 blade impeller	1
	59890	Replacement milk pump seal kit for Sta-Rite (Includes: 1-3)	

162



Sold on pg. 57

10271-49.5mm	49.5mm under curb mount sliding CIP rack
10271-50.5mm	50.5mm under curb mount sliding CIP rack
10271-52mm	52mm under curb mount sliding CIP rack
10271-55mm	55mm under curb mount sliding CIP rack
10271-56.5mm	56.5mm under curb mount sliding CIP rack
10271-57mm	57mm under curb mount sliding CIP rack
10271-59mm	59mm under curb mount sliding CIP rack

ITEM	PART #	DESCRIPTION	QTY
1	10280-49.5mm	49.5mm delrin block	1
	10280-50.5mm	50.5mm delrin block	
	10280-52mm	52mm delrin block	
	10280-55mm	55mm delrin block	
	10280-56.5mm	56.5mm delrin block	
	10280-57mm	57mm delrin block	
	10280-59mm	59mm delrin block	
2	10288	Stainless tray ONLY	1
3	10285	Stainless mounting plate	1
4	10286	Set of 2 mounting slides	1

Sold on pg. 57

10291-49.5mm	49.5mm Fold down CIP tray
10291-50.5mm	50.5mm Fold down CIP tray
10291-52mm	52mm Fold down CIP tray
10291-55mm	55mm Fold down CIP tray
10291-56.5mm	56.5mm Fold down CIP tray
10291-57mm	57mm Fold down CIP tray
10291-59mm	59mm Fold down CIP tray

ITEM	PART#	DESCRIPTION	QTY
1	10296	Stainless elbow	1
2	10301-49.5mm	49.5mm delrin block	1
	10301-50.5mm	50.5mm delrin block	
	10301-52mm	52mm delrin block	
	10301-55mm	55mm delrin block	
	10301-56.5mm	56.5mm delrin block	
	10301-57mm	57mm delrin block	
	10301-59mm	579mm delrin block	
3	10299	1/2" stainless collar w/ setscrew for fold down CIP, also works for dumping station	
4	25232	1/2" CLEAR tubing, Glitex	1
5	10297	Hose reducer	1
6	10298	Set of 4 stainless bolts & nuts for fold down CIP	1
7	10290	Stainless Cabinet ONLY	1

Phone: 888-880-3933



#10668

1¹/₂" Air Blow Valve

for 1½" Y Check, ¾" NPT

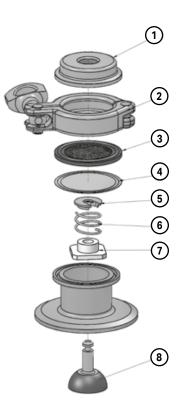
#10670 2" Air Blow Valve for 11/2" Y Check, %" NPT

#10672 2¹/₂" Air Blow Valve

for 2" Y Check, %" NPT

FOR 2" Y CHECK, %" NPT

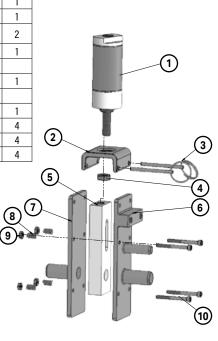
ITEM	PART #	DESCRIPTION	QTY
1	10674	10674 Stainless top	
2	17130	17130 11/2" Heavy-duty clamp	
3	10685	Stainless screen	1
4	10687 Filter (Pack of 10)		1
5	10678	Stainless clip for air blow valve sprint	1
6	10677	Spring	1
7	10683	Plastic holder for air blow valve shutoff	1
8	10681	Rubber shutoff with stem	



Sold on pg. 59

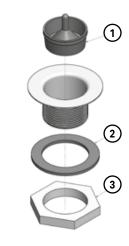
#96550 Replacement Backflush Valve

ITEM	PART #	DESCRIPTION	QTY
1	96548	Cylinder	1
2	96545	Threaded mounting plate	1
3	96538	Pin	2
4	NS2951	7/16" x 20" stainless hex jam nut	1
5	96531 Teflon block		
6	96543 Left hand plate with STRAIGHT tube		1
	96543-1	Left hand plate with THREADED tube	
7	96541	Right hand plate	1
8	96536 Spring		4
9	NS5471	10-32 Nylok Nut S/S	
10	NS5595	S/S SHC ¹⁰ / ₃₂ -1 ³ / ₄	

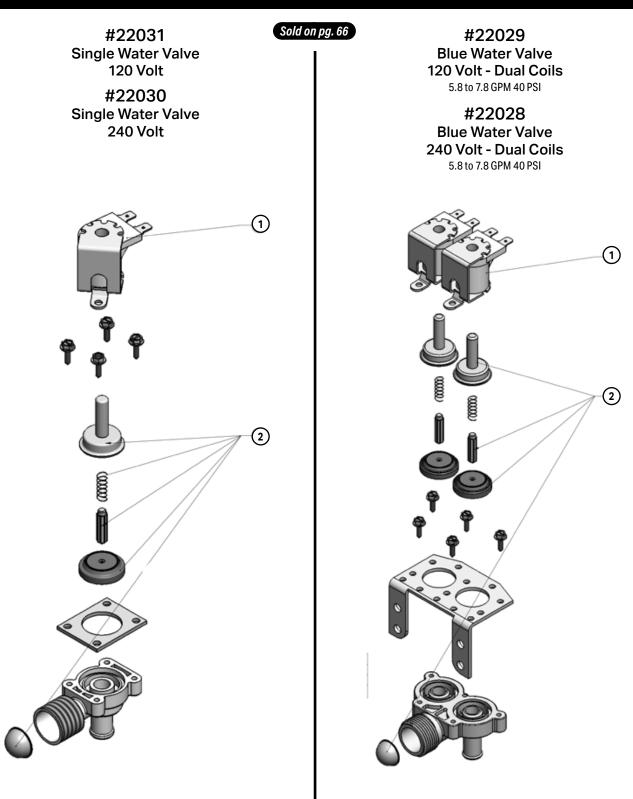


Sold on pg. 62

#21388 Heavy-duty Drain Assembly for Wash Vat



ITEM	PART #	DESCRIPTION	QTY
1	21387	Rubber stopper	1
2	21384	Rubber washer	1
3	21389	Plastic nut	1



ITEM	PART #	DESCRIPTION	QTY
1	20989	240 volt coil	1
	20990	120 volt coil	
2	22004	Repair kit	1

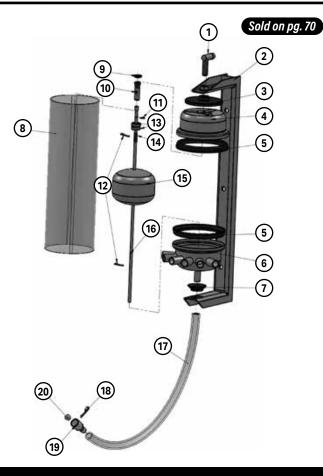
ITEM	PART #	DESCRIPTION	QTY
1	20989	240 volt coil for blue water valve	2
	20990	120 volt coil for blue water valve	
2	22004	Repair kit for blue water valve	1

	1	1.6" Or	Sold on #86020 Drain Valve wit ifice for Floor Pu 700 - 1500G, for Meuller	h ımp		1		Sold on p #86038 Complete Drain ve Assembly with Hole for BM #86039 Complete Drain ve Assembly with Hole for BM	³ ⁄16"
\bigcirc	(4)				\odot	(2)	E.		
0		PART#	DESCRIPTION	ΟΤΥ		ITEM	PART#	DESCRIPTION	QTY
	1	86050	Nut	1	20			Drain valve body bottom	
	2	86051	Bonnet	1		1	86028	with ³ ⁄16" hole	1
	3	86021	Drain valve diaphragm	1	and the seal		86030	Drain valve body bottom with 11⁄32" hole	
R	4	86054	Flow washer 1.6 GPM	1		2	86026	Drain valve diaphragm	1
		86053	Flow washer 1.2 GPM			3	86034	Drain valve plunger – plastic	1
(9)		86055	Flow washer 2.0 GPM		0	4	86032	Drain valve plunger – rubber	
		86056	Flow washer 3.0 GPM				, ,		

#56200 Replacement 10" Washer Assembly – 6 Unit

#56201 Replacement 15" Washer Assembly – 6 Unit

ITEM	PART #	DESCRIPTION	QTY
1	38215	Blue elbow, ¾" ID, ½" thread	1
2	56202	Stainless wall bracket for 10" washer	1
2	56203	Stainless wall bracket for 15" washer	1
3	56245	Valve guide block without bushing	1
4	56252	New Style stainless dome with ²³ / ₃₂ " hole	1
5	56213	Gasket for clear sight tube	2
6	56216	Bottom dome with 6 – 5%" parts	1
	56235	Bottom dome with 6 - ¾" parts	1
7	56217	Bracket gasket	1
8	56214	10" clear sight tube	1
	56215	15" clear sight tube	1
9	38211	Rubber seal	1
10	56256	New Style valve head	1
11	56259	Stainless e-clip	1
12	56210	Clip pin	2
13	56209	Weight	2
14	56211	Rod spring	1
15	56212	Stainless steel float	1
16	56261	New Style 15" rod ONLY	1
16	56263	New Style 10" rod ONLY	1
17	56218	Drain hose	1
18	56221	Clip pin for drain assembly	1
19	56219	Check valve assembly (Includes: 19, 20, & 21)	1
20	56220	Ball	1



ILLUSTRATIONS

Phone: 888-880-3933

Sold on pg. 61

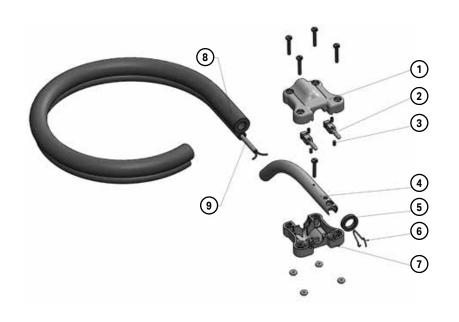
#78782 Kleen Flo® E-Zee 100 Remote Air Injector Valve - 1.5"

#78785 Kleen Flo® E-Zee 100 Remote Air Injector Valve – 2"

ITEM	PART #	PART# DESCRIPTION				
1	67219	¼" compression fitting, elbow, ¼ th NPT	1			
2	78810	Delrin spool	1			
3	78795	Diaphragm (Includes: 2)	1			
4	20825	1½" stainless woven screen	1			
5	78812	End cap with hole	2			
6	54320	1½" pipeline clamp	1			
7	78798	Filter	1			

ILLUSTRATIONS

Sold on pg. 119



1

2

3

4

5

6

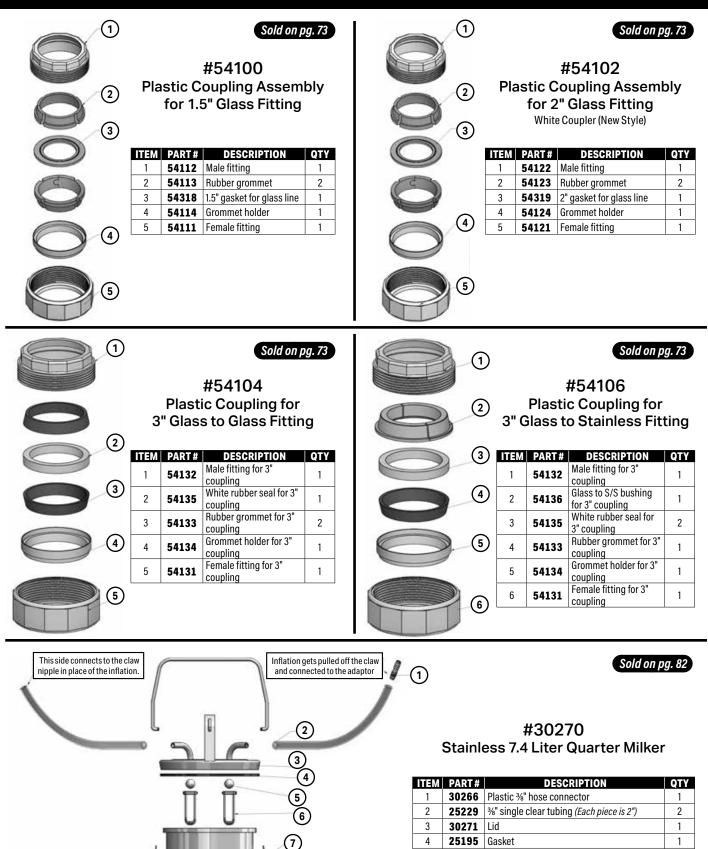
 \overline{O}

5

#99434 **Replacement Power Hose** Assembly for Companion

ITEM	PART #	DESCRIPTION	QTY
1	99443	Top shell	1
2	99440	Contact probe	2
3	99441	Set screw	4
4	99449	Stallcock tube	1
5	43233	Front seal	1
6	43251	Spring	1
7	99442	Bottom shell	1
8	99436	Vacuum/electric hose for Companion 4' pc	1
9	98700	2-strand 18 ga. power wire	6'

Phone: 888-880-3933



ILLUSTRATIONS

Phone: 888-880-3933

5

6

7

35212

34013

2

2

2

1

34" ball only for trap lid

34016 Checkball with cage

30269 Bucket ONLY

Cage for stainless trap lid, smaller version

#30500 Sold on pg. 80 (1)120V Kleen Flo® Pasteurizer ITEM PART# DESCRIPTION QTY Green Power Cord Wire Buzzer to Cover (2) 96000 Red knob for lid Black Power Cord Wire Left Side of Heating Element 1 1 Inner bucket lid latch with ball for White Power Cord Wire Top of Thermostat 2 30575 1 pasteurizer Yellow Buzzer Wire Top of Thermostat 3 99715 0-ring 1 Yellow Buzzer Wire Bottom of Thermostat 3 **30555** Pasteurizer inner bucket 4 1 Short White Bottom of Thermostat to Right 5 30560 Heating element, 120V 1 Side of Heating Element **Connecting Wire** 3⁄4" pipleline nipple closure, BROWN 6 56379 1 (4) %" clear tubing *(per foot)*, Glitex 1 7 25235 Thermostat for 120V 8 30568 1 30569 Buzzer for 120V 9 1 30572 Power cord for 120V 10 1 **30567** Pasteurizer hose with faucet adapter 11 1 (5) (11) 05 9 (8) $\overline{\mathcal{T}}$ (6) (10)

Sold on pg. 80

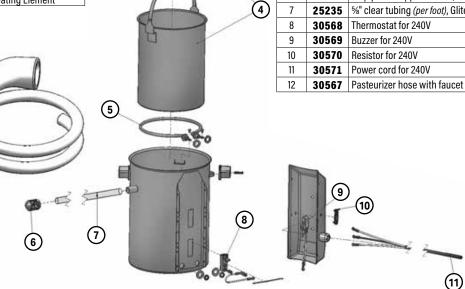
ILLUSTRATIONS

#30520
240V Kleen Flo® Pasteurizer

(1

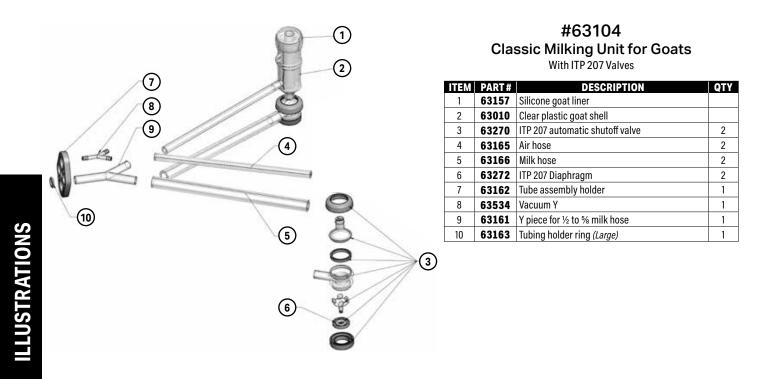
	\sim
Buzzer to Cover	(2)
Left Side of Heating Element	100
Top of Thermostat	1
Bottom of Thermostat	
Connect to Resistor	3
Top of Thermostat to Resistor]
Bottom of Thermostat to Right	1
Side of Heating Element	
	Left Side of Heating Element Top of Thermostat Bottom of Thermostat Connect to Resistor Top of Thermostat to Resistor Bottom of Thermostat to Right

ITEM	PART #	T# DESCRIPTION				
1	96000	Red knob for lid	1			
2	30575	Inner bucket lid latch with ball for pasteurizer	1			
3	99715	0-ring	1			
4	30555	Pasteurizer inner bucket	1			
5	30565	Heating element, 240V	1			
6	56379	¾" pipeline nipple closure, BROWN	1			
7	25235	%" clear tubing <i>(per foot)</i> , Glitex	1			
8	30568	Thermostat for 240V	1			
9	30569	Buzzer for 240V	1			
10	30570	Resistor for 240V	1			
11	30571	Power cord for 240V	1			
12	30567	Pasteurizer hose with faucet adapter	1			



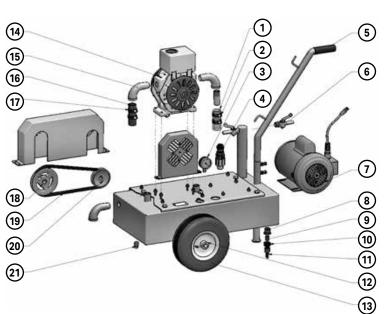
(12)

Sold on pg. 91



Sold on pg. 93

#70100 Deluxe Model Portable Pump ONLY



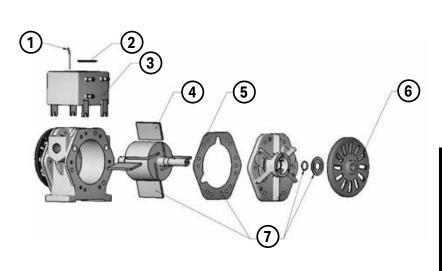
TEM	PART #	DESCRIPTION	QT
1	25237	1" CLEAR tubing, Glitex	1
2	NS70100-4	1¾" hose clamp	2
3	67224	Small vacuum gauge, 2"	1
4	67223	Vacuum release valve	1
5	NS70100-17	1" x 4½" black vinyl nubbed grip	1
6	23855	Straight ¾" level stallcock	2
7	67125	U.S. Electric 1 HP, 1800 RPM motor, 56 frame	1
8	65808	¾" x ¾" hex bushing	1
9	65540	%" x close galvanized nipple	1
10	NS17780-5	1½16" clamp	1
11	18037	Duckbill drain	1
12	NS70100-1	Shaft collar	2
13	70104	10" air tire for deluxe unit	2
14	70105	1 HP Conde #3 pump head, with oiler	1
15	65724	¾" galvanized 90 deg street elbow	3
16	NS70100-20	Portable pump hose – 1" diameter	1
17	NS70100-7	1½" hose clamp	2
18	65071	MA50X34 Pulley	1
19	65069	A-32 Belt	1
20	65070	MA35X58 Pulley	1
21	66004	1/2" steel square head plug	1

Sold on pg. 93

Sold on pg. 128

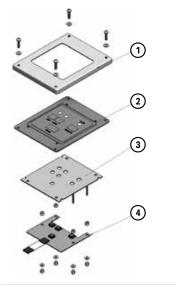
#70105 1 HP Conde #3 Pump Head with Oiler

ITEM	PART#	DESCRIPTION	QTY
1	70109	Wick	1
2	70103	Rubber oil plug with vent	1
3	70097	Oil reservoir with hoses	1
4	70107	Vane for Conde #3 pump	4
5	70098	Endplate gasket	2
6	70108	Metal fan	2
7	70106	Rebuild kit	



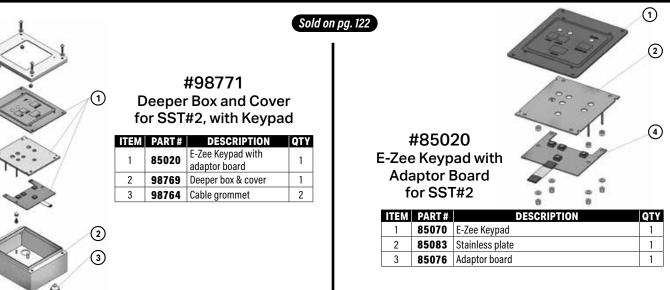
			Sold on pg. 120	8			
		A	#91942 eplacement Air Visoflow sor Assembly		R	eplace Visof	91941 ment Vacuu low Sensor ssembly
(3)	ITEM		DESCRIPTION	QTY	ITEN	/ PART#	
	1		1/4 x 1/8 Male elbow	1	1	91845	Nut
(4) \$	2	91845	Nut	1	2	91991	Sealing cap
(5)	3	91951	Air top ONLY	1	3	91846	Top valve cover
	4	20508	E-clip	1	4	91975	Plunger nut
6	5	91952	Spool insert	1	5	91977	Washer
	6	91957	U-сир	1	6	91973	Plastic washer
	7	91958	0-ring	1	7	99751	Clear diaphragm
8	8	91953	Air stem	1	8	91946	Plunger ONLY
9	9	91954	Spring	1	9	91940	Sensor body
0	10	NS5484		1	10	99175	Breakaway clamp (Half)
	11	91956 91977	Retaining ring Washer	1	11	99177	Breakaway clamp
			Plastic washer	1			spring
	13	91973		1	12	91945	Plunger assembly
	14	99751	Clear diaphragm	1	13	99185	Silicone gasket
	15	91946	Plunger ONLY	1			
(15)	16	91940	Sensor body	1			
(16)	17	99175	Breakaway clamp (Half)	2			
(1) (19)	18	99177	Breakaway clamp spring	1			
18	19	99185	Silicone gasket	1			

					5
	eplace Visof As	91941 ment Vacuu low Sensor ssembly			0
			QTY		
1	91845	Nut	1	$\rightarrow a$	
2	91991	Sealing cap	1	(3))
3	91846	Top valve cover	1	×	
4	91975	Plunger nut	1		$\sim \circ$
5	91977	Washer	1		(12)
6	91973	Plastic washer	1	6	
7	99751	Clear diaphragm	1	(7)())/
8	91946	Plunger ONLY	1	\checkmark	/
9	91940	Sensor body	1		
10	99175	Breakaway clamp (Half)	2		
11	99177	Breakaway clamp spring	1		
12	91945	Plunger assembly	1	10	r
13	99185	Silicone gasket	1)
					13



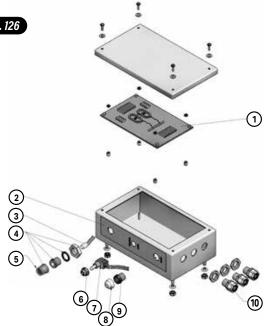
#85035 E-Zee Keypad with S.S. Cover and Adaptor Board for SST#2

ITEM	PART #	DESCRIPTION	QTY
1	85093	Stainless lid	1
2	85070	E-Zee keypad	1
3	85083	Stainless plate	1
4	85076	Adaptor board	1



Sold on pg. 126

٢

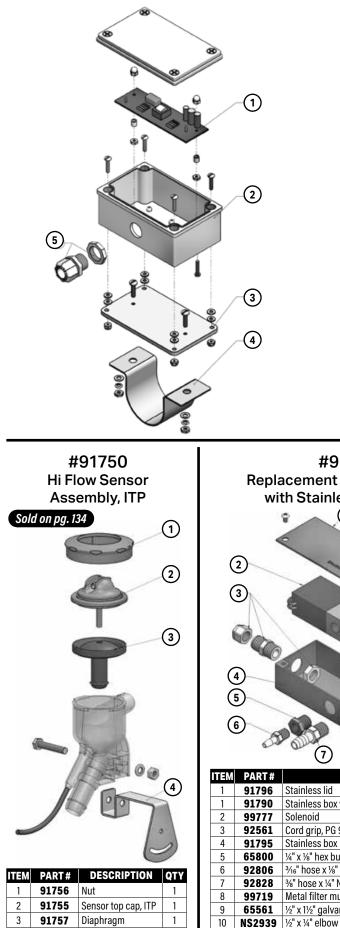


#91851 Replacement WF Style Box, Side Switches With #85350 Board

Sold on pg. 122

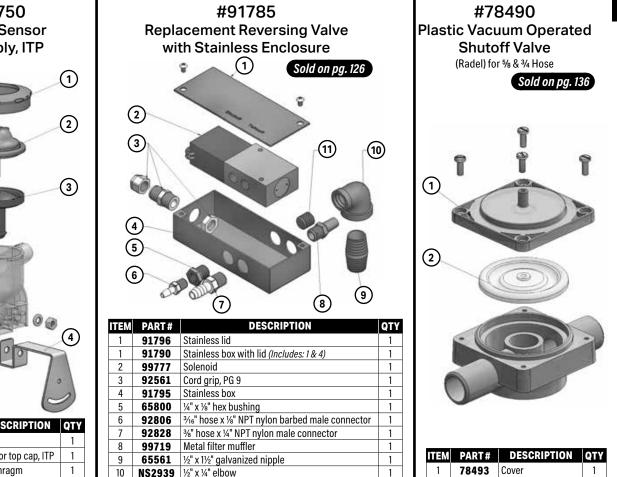
ITEM	PART #	DESCRIPTION	QTY
1	85350	Board	1
2	92561	Cord grip, PG9	3
3	91823	Label	1
4	85352	LED bulb	1
5	91840	Red lens assembly	1
6	91841	Red lens	1
7	91838	Water tight toggle switch cover	1
8	91835	Heavy-duty toggle switch	1
9	91831	Push button cover	1
10	91830	Push button	1

Sold on pg. 130



#92279 Sensor Interface Assembly

ITEM	PART #	DESCRIPTION	QTY
1	92280	Sensor interface board	1
2	92278	Box	1
3	92276	Mounting plate	1
4	91806	Mounting bracket	1
5	92563	Cord grip, PG 13.5	1



ILLUSTRATIONS

Phone: 888-880-3933

Sensor bracket

1

11

91763

4

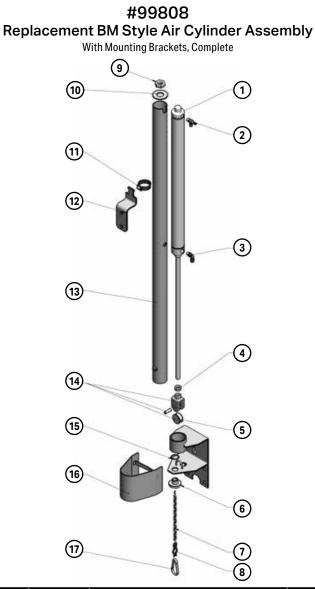
E-Zee Milking Equipment, LLC

65520 1/4" x close galvanized nipple

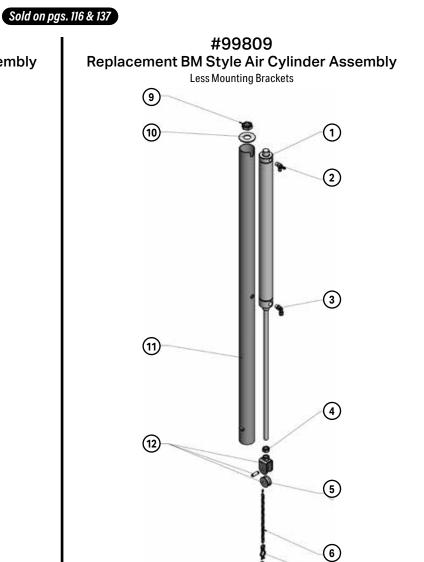
99751 Clear diaphragm

2

1



ITEM	PART #	DESCRIPTION	QTY
1	99771	18" replacement air cylinder	1
2	NS2567	5/32 X 1/8 Flow control	1
3	NS2578	⁵ ∕ ₃₂ x ⅓ Male elbow	1
4	99768	7′ı6" x 20" stainless hex jam nut	1
5	92475	Pulley	1
6	99807	White bushing	1
7	99804	Stainless 50" chain	1
8	96087	Stainless breakaway clip	1
9	99767	¾" x 16 stainless hex jam nut	1
10	99766	3⁄4" x 17⁄8 stainless flat washer	1
11	99744	Stainless hose clamp	1
12	99740	Mounting bracket	1
13	99806	Pipe for 18" air cylinder	1
14	99805	Pulley assembly	1
15	99729	Stainless retaining ring	1
16	10070	Shield	1
17	96012	Stainless steel snap, small	1




		\cup	
ITEM	PART #	DESCRIPTION	QTY
1	99771	18" replacement air cylinder	1
2	NS2567	5∕32 x ⅓ Flow control	1
3	NS2578	5∕32 x ⅓ Male elbow	1
4	99768	7/16" x 20 stainless hex jam nut	1
5	92475	Pulley	1
6	99804	Stainless 50" chain	1
7	96087	Stainless breakaway clip	1
8	96012	Stainless steel snap, small	1
9	99767	¾" x 16 stainless hex jam nut	1
10	99766	34" x 17/8 stainless flat washer	1
11	99806	Pipe for 18" air cylinder	1
12	99805	Pulley assembly	1

ILLUSTRATIONS

 $\overline{\mathbf{7}}$

(8)

(1)

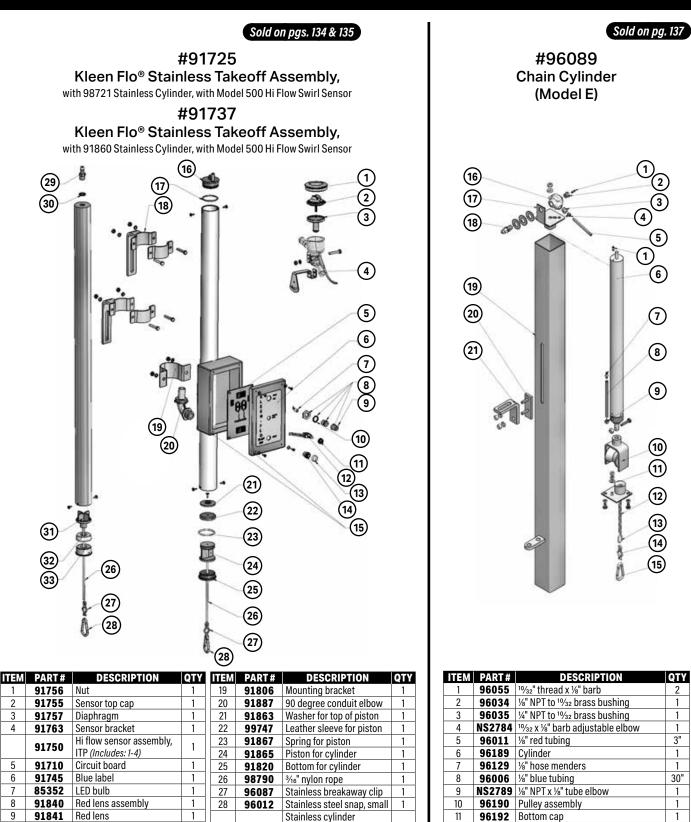


LLUSTRATIONS

Phone: 888-880-3933

8 9 (10)

(1)



91862 Top cap

NS2822 0-ring for light body

cover

Water tight toggle switch

Heavy-duty toggle switch

Push button cover

Push button

Stainless cylinder bracket

NS10480 Stainless takeoff box

NS2800 0-ring for top cap

NS2822

assembly WF Style

male connector

Piston for cylinder

Bottom for cylinder

Stainless cylinder

assembly DL style

(Includes: 26-33)

Seal for piston

0-ring

(Includes:16, 17, 21, 2& 8)

3/8" hose x 3/8" NPT nylon

NS2121 L bracket

Stainless steel chain

96087 Stainless steel breakaway clip

1/4" adjustable muffler

Stainless steel square tube

Stainless steel snap, small

96112 EV 125 quick exhaust valve

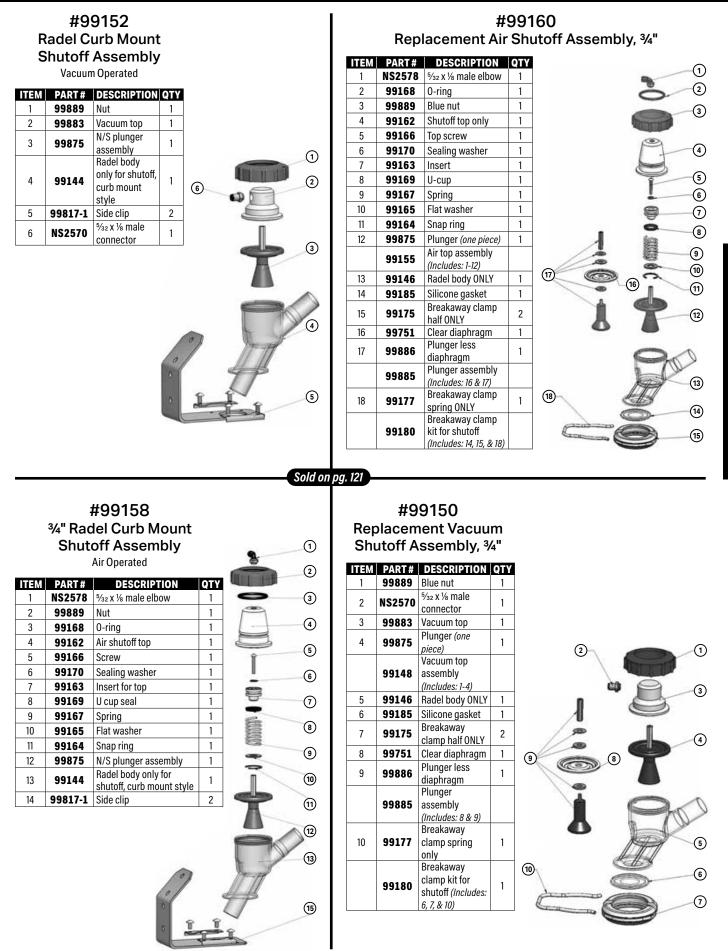
Тор сар

assembly

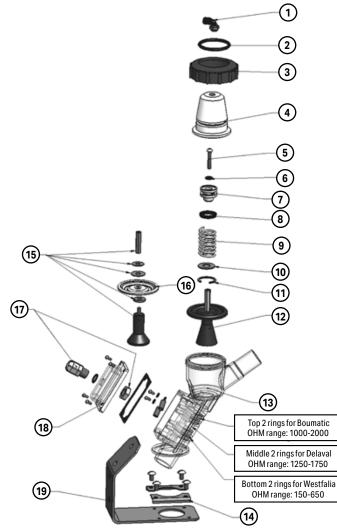
96194 Mounting bracket plate

Large split link

53"



LLUSTRATIONS



#99882 Curb Mount Kleen Flo® Air Sensor Assembly, ¾"

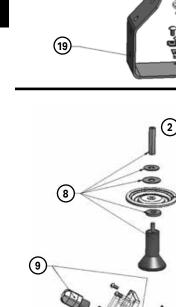
ITEM	PART#	DESCRIPTION	QTY
1	NS2578	5∕32 x ⅓ male elbow	1
2	99168	0-ring	1
3	99889	Blue nut	1
4	99162	Shutoff top ONLY	1
5	99166	Top screw	1
6	99170	Sealing washer	1
7	99163	Insert	2
8	99169	U-cup	1
9	99167	Spring	1
10	99165	Flat washer	1
11	99164	Snap ring	1
12	99875	Plunger (One piece)	1
	99155	Air top assembly (Includes: 1-12)	
13	99880	Curb mount sensor body (Includes cover)	1
14	99817-1	Side clip for 99817 bracket	2
15	99886	Plunger less diaphragm	1
16	99751	Clear diaphragm	1
	99885	Plunger assembly (Includes 15 & 16)	1
17	92294	Cord grip	1
18	99879	Plastic terminal cover only	1
19	99817	Mounting bracket assembly Includes: 1 & 4)	1

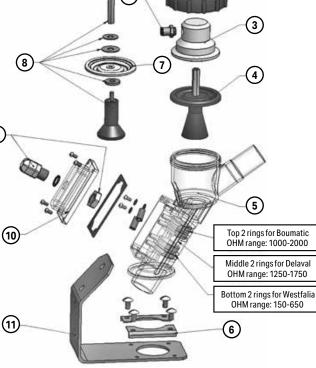
Sold on pg. 120

Sold on pg. 120

#99881 Curb Mount Kleen Flo® Vacuum Sensor Assembly, ¾"

ITEM	PART #	DESCRIPTION	QTY
1	99889	Blue nut	1
2	NS2570	5⁄3₂ x ¼ male connector	1
3	99883	Vacuum top	1
4	99875	Plunger (One piece)	1
	99148	Vacuum top assembly (Includes: 1-4)	
5	99880	Curb mount sensor body (Includes cover)	1
6	99817-1	Side clip for 99817 bracket	2
7	99751	Clear diaphragm	1
8	99886	Plunger less diaphragm	1
	99885	Plunger assembly (Includes: 7 & 8)	
9	92294	Cord grip	1
10	99879	Plastic terminal cover ONLY	1
11	99817	Mounting bracket assembly (Includes: 6)	1



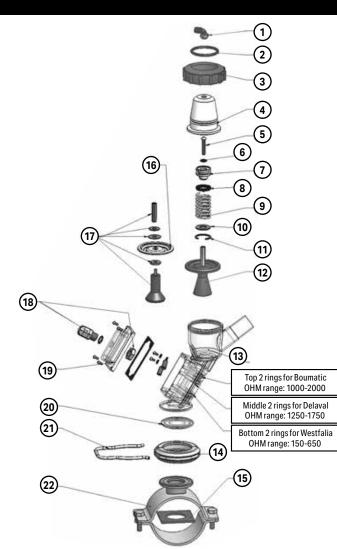


Phone: 888-880-3933

1

ILLUSTRATIONS

Sold on pg. 120



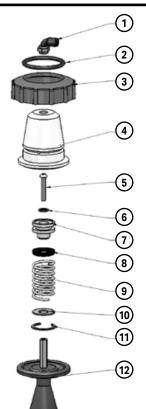
#99876 3" Line Mount Kleen Flo® Air Sensor Assembly, ¾"

ITEM	PART #	DESCRIPTION	QTY
1	NS2578	5⁄32 x ⅓ male elbow	1
2	99168	0-ring	1
3	99889	Blue nut	1
4	99162	Shutoff top only	1
5	99166	Top screw	1
6	99170	Sealing washer	1
7	99163	Insert	2
8	99169	U-cup	1
9	99167	Spring	1
10	99165	Flat washer	1
11	99164	Snap ring	1
12	99875	Plunger (One piece)	1
	99155	Air top assembly (Includes:1-12)	
13	99878	Line mount sensor body (Includes cover)	1
14	99175	Breakaway clamp half ONLY	2
15	91811	Gasket for 3" stainless milk line clamp	1
16	99751	Clear diaphragm	1
17	99886	Plunger less diaphragm	1
	99885	Plunger assembly (Includes: 8 & 9)	
18	92294	Cord grip	1
19	99879	Plastic terminal cover ONLY	1
20	99185	Replacement silicone gasket	1
21	99175	Breakaway clamp spring ONLY	1
22	91810	Stainless 3" milk line clamp, with gasket	1

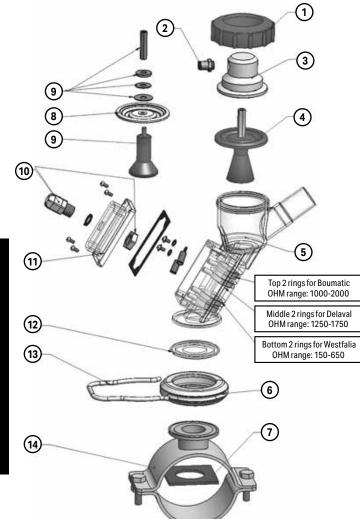
Sold on pg. 121



ITEM	PART #	DESCRIPTION	QTY
1	NS2578	5⁄32 x ⅓ mail elbow	1
2	99168	0-ring	1
3	99889	Blue nut	1
4	99162	Shutoff top only	1
5	99166	Top screw	1
6	99170	Sealing washer	1
7	99163	Insert	1
8	99169	U-cup	1
9	99167	Spring	1
10	99165	Flat washer	1
11	99164	Snap ring	1
12	99875	Plunger (one piece)	1



Phone: 888-880-3933



#99877 3" Line Mount Kleen Flo® Vacuum Sensor Assembly, ¾"

ITEM	PART #	DESCRIPTION	QTY
1	99889	Blue nut	1
2	NS2570	5∕32 x ⅓ male connector	1
3	99883	Vacuum top	1
4	99875	Plunger (One piece)	1
	99148	Vacuum top assembly (Includes: 1-4)	
5	99878	Line mount sensor body (Includes cover)	1
	99175	Breakaway clamp half ONLY	2
6	99180	Breakaway clamp kit for sensor / shutoff	
7	91811	Gasket for 3" stainless milk line clamp	1
8	99751	Clear diaphragm	1
9	99886	Pluncher less diaphragm	1
	99885	Plunger assembly (Includes: 8 & 9)	
10	92294	Cord grip	1
11	99879	Plastic terminal cover ONLY	1
12	99185	Replacement silicone gasket	1
13	99177	Breakaway clamp spring	1
14	91810	Stainless 3" milk line clamp (Includes: 7)	1

Sold on pg. 128
isor

\bigcirc	ITEM	PART #	DESCRIPTION	QTY
(3)	1	NS2577	¼ x ⅓ male elbow	1
	2	91845	Nut	1
\bigcirc	3	91951	Air top only	1
(4)	4	20508	E-clip	1
(5)	5	91952	Spool insert	1
6	6	91957	U-cup	1
\leq	7	91958	0-ring	1
$\overline{\mathbf{O}}$	8	91953	Air stem	1
(8)	9	91954	Spring	1
0	10	NS5484	Flat washer	1
\frown	11	91956	Retaining ring	1
(9)	12	99751	Clear diaphragm	1
(10)	13	91946	Plunger ONLY	1
$\underbrace{}$				

 #99148
 Sold on pg. 121

 Replacement Vacuum
 Top Assembly

 Image: Contract of the system of the syste

IIEM	PARI#	DESCRIPTION	QIY
1	99889	Blue nut	1
2	NS2570	5⁄32 x ⅛ male connector	1
3	99883	Vacuum top	1
4	99875	Plunger (One piece)	1
		· ·	

Phone: 888-880-3933

(12)


(13)

8

e

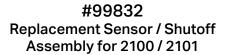
() • • 10 mm

Sold on pg. 117

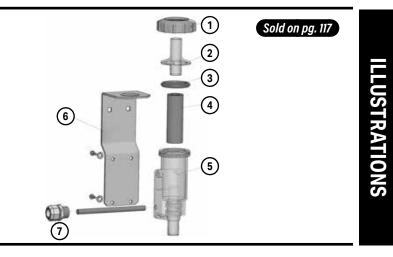


#99831 Replacement Sensor / Shutoff Assembly for 2100 / 2101 with Mounting Bracket

ITEM	PART #	DESCRIPTION	QTY
1	99889	Nut	1
2	99891	Сар	1
3	54326	1½" tri clover gasket	1
4	99830	Rubber shutoff hose	1
5	99832	Sensor / shutoff	1
6	99819	Bracket	1
7	92563	Cord grip, PG 13.5	1



ITEM	PART #	DESCRIPTION	QTY
1	99889	Nut	1
2	99891	Сар	1
3	54326	1½" tri clover gasket	1
4	99830	Rubber shutoff hose	1
5	99832	Sensor / shutoff	1
6	992563	Cord grip, PG 13.5	1



INDEX



A

ACME Transformers	136
Adaptors, Bucket Lid	
Aeon-PD Oil	
Air Blow Valve	
Air Injectors	61
Air Tees	
Air Tubes	
Alarm Bulk Tank	
Arms, Hose Support	85
Auto Stallcocks	14

B

B-Style Milk Pump
Backflush valve
Balance Tanks108
Bases, Motor 100
Bearings, Vacuum Pump104, 114-115
Beco Claw, parts for7
Belts 115
Ben Anderson Milk Pumps 37
Bender Parts
Blank Inlet Covers77
Blue Milk Valves78
Blue Pipeline Brackets 82
Blue Water Valves
Bottling, Milk Cans for
BouMatic Takeoff, parts for 116-121
BouMatic Milk Pump, parts for
BouMatic Pulsator, parts for
Breakaway Clips 136
Bucket Lids
Bucket Units, Cow
Bucket Units, Goat & Sheep 90-91
Buckets, Plastic & Stainless
Bulbs, Takeoff 116, 124, 126
Bulk Tank Alarm79
Bulk Tank Valves
Bulk Tank Washer 69
Butterfly Valves

C

182

Cans, Milk	
Canes, Milk Inlet	77-78
CFM Tester	109
Chain, Stainless	136
Chambers	15
Check Valve, Brass	107

Check Valves, Milk Pump 50
Check Valve, Swing 107
Chemical Pumps
Chore Boy Parts 79
CIP Units and Parts 56-58
CIP Tee 56
Clamp, for Surge Receiver
Clamps, Pipeline72
Clamps, Pinch Style 50
Clamps, Squeeze Style 13
Claw Parts, for Beco7
Claw Parts, for BouMatic3, 7
Claw Parts, for California7
Claw Parts, for Germania7
Claw Parts, for Harmony 6
Claw Parts, for IBA7
Claw Parts, for Chore Boy79
Claw Parts, for NuPulse9-10, 91
Claw Parts, for Surge 8
Claw Parts, for Universal7
Claw Parts, for Westfalia4-5, 7
Claw Wash Tubs70
Claws, Goat & Sheep 90-92
Claw Washer 70
Cleaner, TKX 105
Clip, Breakaway 136
Closures, Nipple77
Conde Vacuum Pumps94
Contactors 47
Coolers, Plate
Couplings, for Glass73
Crowd gate cylinder for BM 116
Cylinder Chain, for Model E 137
Cylinder Rope, for DL Takeoff 125
Cylinder Rope, for WF Takeoff 127

D

D-Style Milk Pump 36
D#95 Pulsators and parts 16
Decade Boxes 132
Delaval Milk Pump, parts for
Delaval Takeoff, parts for 122-125
Delaval Vacuum Pumps, Rebuilt 113
Delatron Pulsators and parts 18-19
Delrin Valve 13
Depend-o-Drains67
Digital Vacuum Gauge 109
Dippers, Teat
Diverters, Bender 67
Diverter, Milk Wash 58
Drain, parts for Milk Pump 50
Drains, Vacuum Line 111
Drains, Wash Vat 62
Drip Drain 111
Drippers/Oilers106
Drive Kits, for Sutorbilt104
Duckbill Drain
Dumping Station Parts 55

DV-300, parts for...... 15

E

E 5 & 7.5 Vacuum Pumps	112
Eclipse Claw, parts for	8
Eco Plate Coolers	
Eco-Wave Washers	68-69
Elbows, Drain	50
Elbows, Stainless	
Electric Pulsation for goats	
Electrobrain Washer, parts for	
Emergency LLC	
End Caps	
Exhaust Flappers	107
EZ By Pass Units	
E-Zee Clean Unit	

F

Ferrules, Stainless	72
Filter Assemblies and parts	51-52
Filter Dispensers	51
Filter Grommets	52
Filters, Milk	51-53
Filters, Pre	108
Fittings, Galvanized	107
Fittings, Stainless	71-75
Flapper Valves, Rubber	50
Flappers, Exhaust	
Flashlights	
Flo-Star, claws and parts	
Flo-Vu Style claw	
Foam-It and parts	
Fresh Air Pulsation Filter	
Fresh Cow Lid	88-89
Fuji Inverters	
Full-View style claw	

G

Galvanized Fittings107	1
Gaskets, Lid 89	1
Gaskets, Pipeline74	
Gate, Head Lock	
Gate Valves, PVC 107	/
Gauges, Vacuum)
Germania Claws and parts7	,
Germania Takeoff, parts for 139-140	1
Glass Couplings	;
Glitex Clear Tubing 12	2
Goosenecks, for Milk Inlets	
Grease, for lobe vacuum pumps 108	5

Η

H-Manifold for DL and parts	58
Hand Sink	58
Hangers, Pipeline	81-82
Harmony claw, parts for	6

INDEX

Head Lock Gate	83
Horizontal Moisture Trap	28
Horizontal Wash Vats	62
Hose Clip	82
Hose Hooks	82
Hose Reinforcement Spring	13
Hose Rings	13
Hose	12
Hose Routing Ports	79
Hose Support Arms	85
HP Pulsator, parts for	17

IBA Style Claw, parts for	
Illustrations	147-181
ImPulse CL	
Impeller, Mueller, for wash	
Impellers, for milk pumps	. 36-37, 41, 48
Inflation Changers	11
Inflation plugs	11
Inflations	11
Inflations, Goat & Sheep	
Inlets, Milk	
Inline Filter Assemblies	
Interpuls, Adaptors for	15
Interpuls Pulsator, parts for	
Interpuls Takeoff Sensor	
Inverters	

J

J-Sleeves	107
Jet Flo Shell	11
Jetter Cups	56, 58
Jetter Racks & parts	56
Jug Filler	83
-	

K

Ken Ag, Milk Filters	53
Kleen Flo® Air Injectors	61
Kleen Flo® Claws	4-5
Kleen Flo® Inflation	11
Kleen Flo [®] LLC & Probes	29-34
Kleen Flo® Milk Pumps & parts	35-41
Kleen Flo [®] Pasteurizer	80
Kleen Flo [®] Takeoff	134-135
Kleen Flo [®] Washer	68-69

L

Labels, for Takeoffs	138
LED Bulb, for BM	116
Lever Stallcocks	14
Lid Gaskets	89
Lids, Bucket	88-89
Limit Switch	59
Line Drain	
Links, Split	136

M

MA Valves
Mac Valve for Delaval Air Injector
Mac Valve for Delaval Takeoff 125
Mac Valve for Surge Takeoff
Magnetic, Delaval Pulsation parts for
Maple Operations, Vacuum System for 109
Mark II Regulator, and parts for
Masport Pumps112
Milk Buckets
Milk Cans, Stainless
Milk Filter Assemblies, and parts for 51-52
Milk Filters
Milk Inlets
Milk Jug Filler 83
Milk Line Clamp, Metatron129
Milk Pump Check Valves 50
Milk Pump Drains 50
Milk Pump Seal Kits
Milk Pumps
Milk Pump Motors 42-45
Milk Pump Phase Converter 47
Milk Tubes 12
Milk Valves
Milk Wash Vats 63
Mini Milker, NuPulse94
Miscellaneous Items 79-85
Mitered Bends74
Mixing Valve
Model B & SB GM Takeoff, parts for 140
Moisture Trap, Horizontal
Moisture Trap for Releaser Jar
Moisture Trap, White Rippled 27
Motor Bases 100
Motor Starters 101
Motors, Milk Pump 42-45
Motors, Tank Washer 43
Motors, Vacuum Pump 100
Mounting Stands, for Receivers
Mueller, parts for wash 64-65
Mufflers

N

Nipple Closures	
NuPulse Cow Milker and Parts	9-10
NuPulse Goat Milker and parts	
NuPulse ImPulse III Probe	
NuPulse Mini Milker	
NuPulse Reflex VSD	102-103
NuPulse Shells	
Nuts, Hex	72
-	

0

Oil, AEON-PD, for lobe pumps 108

Oilers & Drippers106Oil, for vane pumps108Oil Reclaimers111Oil, Ultrachem, for lobe pumps108Omni Takeoff, parts for131Orbit, parts for8Order Forms24, 141-146

P

Pails	
Pasteurizer, Kleen Flo®	
Peristalic Pumps & parts	66
Pinch Valve, Squeeze	
Pinch Valve, Vacuum Operated	50
Pipeline Clamps	72
Pipeline Fittings	71-75
Pipeline Gaskets	74
Pipeline Hanger	
Pipeline, Stainless	
Plastic Buckets	86
Plastic Trap Lids	89
Plate Coolers	54
Plugs, Inflation	11
Pneumatic Butterfly Valve	60
Pneumatic Hose Shutoff	50
Portable Vacuum Pumps	93-94
Ports, Routing	
Power Supply for BM Takeoffs	117
Pre-Filters, PVC	108
Probe Assembly	29-34
PT Valves for GM	139-140
Pulsation Wire	17
Pulsator Adaptors	15
Pulsator, D#95 Vacuum	
Pulsator Parts, BouMatic	20
Pulsator Parts, Delaval	17-19
Pulsator Parts, Surge	22
Pulsator Parts, Universal	
Pulsator Parts, Westfalia	
Pumping Station Parts	55
Pump, Milk	
Pump, Peristalic	
PVC Balance Tanks	108
PVC Pre-Filter	

Q

Quart Jar Moisture Trap	55
Quarter Milkers	82

R

Rack, CIP	56
RBS Vacuum Pumps	98-99
Receiver, Group Packages	25
Receiver Lid	
Receiver, Order Forms	24
Receiver Stands	
Receivers, Fixed Bottom	

INDEX

Reclaimers, oil 111
Reducers73
Reed Switches, BM Probe
Reed Switches, for DL Takeoff 123
Reflex VSD 102-103
Regulators 110
Relay, LLC
Releaser Parts 55
Repair Link 136
Restrictor, CIP 50, 56
Restrictor Discs 50
RMA Form 146
Roll-On Ferrules72
Rope, for DL 125
Rope, for WF 127
Routing ports79
Rubber Hose 12

S

Screens, Tri Clamp	
Schwartz, Milk Filters	
Seal Kits, Milk Pump	
Seals, Vacuum Pump104,	
Sentinel Regulators, and parts for	
Sheep, Clusters	90-92
Shells, Cow	
Shells, Goat & Sheep	90-92
Shutoff, Pneumatic	
Shutoffs, for Air Takeoffs	121,140
Shutoff Valve, for Vacuum Takeoffs	121
Silencers	
Sinks, and parts for	
Sleeve, Rubber 6J & 8J	107
Snaps, Stainless	136
Solenoid, for BM Takeoffs	
Solenoid, for Plate Cooler	54
Split Links	
Spring, Hose Reinforcement	13
Sputnik, parts for	55
Squeeze Clamps	13
SST#2 Takeoff, parts for	122-123
Stainless Chain	136
Stainless Fittings	71-75
Stainless Snaps	
Stainless Steel Motors	
Stainless Tubing	71
Stallcocks, and parts for	
Stands, Receiver	
Stands, Vacuum Pump	
Starters, Motors	101
Strainer, Stainless, and parts for	
Strangko Pulsator Kits	21
Subway Caps	
Super Claw & Super Lite Claw	6
Surge, Pulsation parts for	22
Surge, Rebuilt Vacuum Pumps	
Surge, Vacuum Pump parts for	
Sutorbilt Vacuum Pumps	96-97

Swing Check Valves	107
Swivel Bottom Receivers Parts	26

Τ_____

Takeoff Chain, stainless
Takeoff Labels
Takeoff Parts, for BM 116-121
Takeoff Parts, for DL 122-125
Takeoff Parts, for GM 139-140
Takeoff Parts, for Kleen Flo®
Takeoff Parts, for Surge 130-131
Takeoff Parts, for UN
Takeoff Parts, for WF 126-129
Tanks, Balance
Teat Dippers
Tee, CIP
Tees, Tri clamp & Weld-On71
Teflon Gasket74
Tension Hanger 82
Terminals, Circuit Board136
Test Power Supply box 80
Threaded NPT Adaptors73
Tidal-Flo Style Claw7
TKX Oil 105
Tool, Window Removal7
Transfer Hose & Fittings 49
Transfer Milk Pumps 37-39
Transformer, ACME 136
Transformer, Kleen Flo® 136
Transformers, for BM Pulsation 20
Trap Bends 27-28
Trap, parts for 27-28
Tri Clamp Fittings & Gaskets
Tubing, Stainless
Tubing

U

U-Bends, 180°	74
U-Cups, for GM	140
U-Hangers	82
Ultrachem Oil	108
Universal Claw, parts for	7
Universal Milk Pump, parts for	48
Universal Takeoff, parts for	132
Universal Pulsator	21

V

Vacupulse, parts for	23
Vacurex, filter for	110
Vacuum Controllers	110
Vacuum Drain Valve	111
Vacuum Gauges	109
Vacuum Pump Motors	100
Vacuum Pumps, BouMatic	113
Vacuum Pumps, DeLaval	113
Vacuum Pumps, E 5 and E 7.5	112
Vacuum Pumps, Masport	112

Vacuum Pumps, Oil for 108
Vacuum Pumps, Portable
Vacuum Pumps, RBS 98-99
Vacuum Pumps, Surge113
Vacuum Pumps, Sutorbilt
Vacuum Pumps, Westfalia113
Vacuum System, for Maple Operations 109
Valve, Air Blow
Valves, Backflush
Valves, Butterfly and Bulk Tank
Valves, Gate
Valves, for Germania
Valves, Milk
Valves, Shutoff
Valves, PT 421
Valve, Water
Vanes, Vacuum Pump 114-115
Variable Speed Drive Pkgs 102-103
Vertical Wash Vats
Vibratory Chambers 83
VSO Takeoff parts130

W

Waikato Meters parts	85
Wash, Mueller parts for	64-65
Wash Plugs	58
Wash Vats	
Wash Vats, for milk	63
Wash Y's	73
Washer, Bender Pipeline	
Washer, Kleen Flo [®]	
Wash Tubs for Claws	
Water Valves	
Westfalia Pulsator, parts for	
Westfalia Lid, parts for	
Westfalia Takeoff, parts for	126-129
Windows, for Claw	7-8
Wire, for Pulsation	17

Y

Y Check Valves	59
Y, for Single Pulsation	6
Y, Wash	73
Y, Lateral	73









NOTES





NEW PRODUCTS

SEE PAGE 109

Replacement Blocks for Fold Down GEA® Style Tray 10311 Fold down CIP block **10309** Custom fold down CIP block for GEA tray Fits this style tray 👃 for GEA tray, fits Vision Fits this style tray 👃 Shell - 57MM actual size 10312 Fold down CIP block for GEA tray, fits Proflex Shell - 55MM actual size 10316 Replacement fold 7EE down CIP block 10312 for GEA tray, custom size 10309 SS Style Handle **Plastic Style Handle SEE PAGE 57 Replacement 120V Gear Box Replacement Jar Digital Vacuum Gauge** for Electrobrain II Motor with Transformer for Washer **Depend-O-Drain** 22010 *Batteries not 21003 included Kleen Flo **SEE PAGE 66 SEE PAGE 67** Π.ΠΟ 17916* m Gas